THE UGAR SUGAR WORKS LIMITED

CIN: L15421PN1939PLC006738

77[™] ANNUAL REPORT 2016-17

Name	Designation	
Shri. R. V. Shirgaokar	Chairman Emeritus	

BOARD OF DIRECTORS (As on 29 th May, 2017)			
Sr. No.	Name	Designation	
1	Mr. P. V. Shirgaokar	Chairman	
2	Mr. Shishir S. Shirgaokar	Non Executive Director	
3	Mr. V. Balasubramanian (I.A.S. Retired)	Independent Director	
4	Dr. M. R. Desai	Independent Director	
5	Mr. M. G. Joshi	Independent Director	
6	Mr. D. B. Shah	Independent Director	
7	Mr. Rakesh Kapoor	Independent Director	
8	Mr. Deepak Ghaisas	Independent Director	
9	Mr. Hari Y. Athawale	Independent Director	
10	Mr. Sachin R. Shirgaokar	Non Executive Director	
11	Mr. Sohan S. Shirgaokar	Non Executive Director	
12	Mrs. Shilpa Kumar	Non Executive Woman Director	
13	Mr. Niraj S. Shirgaokar	Managing Director	
14	Mr. Chandan S. Shirgaokar	Managing Director	

GM Corporate Affairs & Company Secretary <u>Auditors</u> Compliance Officer

Shri. B. G. Kulkarni

Ugarkhurd 591 316 (Dist- Belgaum)

Phone: 08339-274000 Fax: 08339-272232

Email: bg.kulkarni@ugarsugar.com

M/s. P. G. Bhagwat Chartered Accountants

Ashirwad's Landmarks, Roy Road, Tilakwadi,

Belgaum: 590 006 Phone: 0831-2429306

CONTENTS

Sr. No	Particulars	Page No.
1	Notice of Annual General Meeting	3 - 8
2	Directors' Report with Annexures	9 - 35
3	Management Discussion & Analysis	35 - 36
4	Corporate Governance Report	37 - 53
5	Auditors' Report with Annexure	54 - 60
6	Balance Sheet	61 - 61
7	Profit and Loss Account	62 - 62
8	Cash Flow Statement	63 - 63
9	Notes to Financial Statements	64 - 96
10	Progress of the Company for the last 25 years	100 - 100

Registered Office:

Mahaveernagar, Sangli 416 416. Phone: 0233-2623716, 2623717

Fax: 0233-2623617.

Email: usw.sangli@ugarsugar.com

Registrar & Transfer Agent:

Bigshare Services Pvt. Ltd.

1st Floor, Bharat Tin Works Building,

Opp. Vasant Oasis, Makwana Road,

Marol, Andheri East, MUMBAI – 400 059. (MAH) Ph. No. 022-62638200, Fax No. 022-62638299

Administrative Office:

Ugarkhurd 591 316 (Dist- Belgaum)

Phone: 08339-274000 Fax: 08339-272232

e-mail: helpdesk@ugarsugar.com website: www.ugarsugar.com

Plants: Ugar Khurd and Malli (Jewargi)

Bankers

Central Bank of India Bank of Baroda Bank of India Union Bank of India

ANNUAL GENERAL MEETING

MONDAY, THE 25[™] DAY OF SEPTEMBER, 2017 AT 11.00, A.M. AT DECCAN MANUFACTURERS ASSOCIATION, MADHAV NAGAR ROAD, SANGLI-416 416.

THE UGAR SUGAR WORKS LIMITED

REGD. OFFICE: MAHAVEERNAGAR [WAKHAR BHAG], SANGLI- 416416.

NOTICE

NOTICE is hereby given that Seventy Seventh Annual General Meeting of THE UGAR SUGAR WORKS LIMITED will be held on MONDAY, the 25th day of September, 2017 at 11.00 a.m, at Deccan Manufacturers Association, Madhav Nagar Road, Sangli-416416 to transact the following business:

Ordinary Business:

- 1. To receive, consider and adopt the audited Balance Sheet as on 31st March, 2017 and the Statement of Profit and Loss Account, Cash Flow Statement for the year ended as on that date and the Reports of the Directors, Report on Corporate Governance and Auditors thereon.
- 2. To declare dividend.
- 3. To appoint a Director in place of Mr. Sohan. S. Shirgaokar (DIN NO- 00217631) who retires by rotation and being eligible, offers himself for re-appointment.
- 4. To appoint a Director in place of Mrs. Shilpa. N. Kumar (DIN NO- 02404667) who retires by rotation and being eligible, offers herself for re-appointment.
- 5. To appoint Auditors M/s. Kirtane & Pandit, Chartered Accountants in the place of retiring Auditors M/s. P.G. Bhagwat, Chartered Accountants:

"RESOLVED THAT, pursuant to provisions of Section 139,141 and 142, and other applicable provisions of the Companies Act, 2013, if any, read with the Companies (Audit & Auditors) Rules, 2014, including any statutory enactment or modification thereof, **M/s. Kirtane & Pandit, Chartered Accountant,** (Firm Registration No. 105215W) be and is hereby appointed as the Statutory Auditors of the Company in the place of retiring auditors M/s. P. G. Bhagwat, Chartered Accountants, (Firm Registration No. 101118W) and to hold the office from the conclusion of this Annual General Meeting till the conclusion of 82nd Annual General Meeting of the Company, subject to ratification as to the said appointment at every Annual General Meeting, at a remuneration to be determined by the Board of Directors in consultation with the Auditors plus applicable taxes and reimbursement of travelling and out of pocket expenses incurred by them for the purpose of audit."

Special Business:

6. To consider and if thought fit, to pass, with or without modification(s), following resolution as an ORDINARY RESOLUTION:

"Resolved that, pursuant to the provisions of section 148 of the Companies Act, 2013 and the relevant rules, Mr. Vikas Vinayak Deodhar, Practising Cost Accountant, Mumbai, (M. No. 3813) who was appointed by the Board of Directors of the Company in their meeting held on 29th May, 2017, as a Cost Auditor, to audit the cost records, as may be ordered by the Central Government, on a remuneration of Rs. 2,30,000 (Rupees Two Lakh Thirty thousand only) plus reimbursement of out of pocket expenses plus Service Tax as applicable, for the Financial Year 2017-18 be and is hereby ratified."

7. To consider and if thought fit, to pass, with or without modification(s), following resolution as a SPECIAL RESOLUTION

"Resolved that pursuant to the provisions of Section 197 and other applicable provisions, if any, of the Companies Act, 2013, as amended from time to time, a sum not exceeding one percent per annum of the net profits of the

Company calculated in accordance with the provisions of Section 198 of the Act, be paid to and distributed amongst the Non Executive Directors of the Company (other than the Managing Directors) in such amount or proportion and in such manner and in all respects as may be directed by the Board of Directors and such payments shall be made in respect of the profits of the Company, for the year 2016-17."

8. To consider and if thought fit, to pass, with or without modification(s), following resolution as a SPECIAL RESOLUTION.

"Resolved that, pursuant to the provisions of Section 73 and section 76 of Companies Act 2013, read with Companies (Acceptance of Deposits) Rules, 2014, including statutory modifications, amendments to the provision from time to time, consent of shareholders of the company be and is hereby accorded to the Board of Directors of the Company including any committee thereof, for inviting and accepting unsecured deposits from public including directors and members of the company subject to the maximum aggregating amount of not more than Rs. 30 Crores (Rupees Thirty Crores only), in accordance with the provisions of Companies (Acceptance of Deposits) Rules, 2014, as framed under section 73 and section 76 of the Companies Act, 2013.

Resolved further that, the Board of Directors including a committee thereof be and is hereby authorized to, obtain credit rating, take insurance and to take all other necessary steps as may be required for giving effect to this resolution."

By order of the Board of Directors, For **The Ugar Sugar Works Limited**,

B. G. Kulkarni GM Corporate Affairs & Company Secretary (F-2805)

Regd. Office: Mahaveer Nagar, Sangli – 416416.

Place: Ugar Khurd Date: 29-05-2017

NOTES

- 1. A MEMBER ENTITLED TO ATTEND AND VOTE IS ENTITLED TO APPOINT A PROXY TO ATTEND AND VOTE ON POLL INSTEAD OF HIMSELF, AND THE PROXY NEED NOT BE A MEMBER OF THE COMPANY. THE PROXY FORM DULY COMPLETED MUST REACH THE REGISTERED OFFICE OF THE COMPANY NOT LESS THAN 48 HOURS BEFORE THE COMMENCEMENT OF THE MEETING.
- 2. The Register of Members and the Share Transfer Books of the Company will remain Closed from 18th September, 2017 to 25th September, 2017 (both days inclusive).
- 3. The relevant explanatory statement pursuant to section 102 of the Companies Act, 2013 in respect of Special Business specified under item No. 6, 7 & 8 of the Notice is annexed hereto.
- 4. Members are requested to notify promptly any change in their addresses to the RTA/Company.
- 5. The members are requested to bring their copies of Annual Report along with them to the Annual General Meeting.
- 6. i) The members who have not yet enchased their dividend warrants for the years, 2011-12 ,2012-13 and 2015-16 are advised to forward such warrants / request to the Registered Office of the Company for obtaining cheques in lieu thereof. (The Company has not declared any dividend for the year, 2010-11, 2013-14, and 2014-15.)
 - ii) Pursuant to the provisions of section 205-A and 205C,of the Companies Act 1956 any dividend remaining unclaimed for a period of seven years from the due date of payment is required to be transferred to the Investor Education and Protection Fund created by government of India for the benefit of investors. The unclaimed dividend for the financial year ended 2008-09 has already been transferred on 18/10/2016. No dividend was declared during the year 2010-11.
 - iii) The Ministry of corporate Affairs (MCA) has notified the investor Education and protection fund authority (Accounting Audit, Transfer and Refund) Rules, 2016 effective from 07th September 2016 (IEPF Rules 2016). Amongst other things, the rules provides for the manner of transfer of the unpaid and unclaimed dividends to the IEPF and the manner of transfer of shares in case any dividend has not been encashed by the shareholder on such shares during the last seven years to the designated suspense Account as prescribed by the IEPF Authority.
- 7. Members are requested to quote their folio number/s or Client ID in all correspondence with the Company.
- 8. SEBI, vide its Circular dated 20th May, 2009, has clarified that, it shall be mandatory for the transferee (s) of shares of the Listed Companies, in physical form, to furnish copy of PAN Card to the Company/ RTA for registration of transfer of shares, for securities market transactions and off market / private transactions involving shares.
- 9. In response to the Green Environment Initiative taken by the Ministry of Corporate Affairs, Members who have not registered their e-mail addresses so far are requested to register their email addresses, in respect of electronic holdings with the Depository through their concerned Depository Participant. Members who hold shares in physical form are requested to register their email addresses with M/s. Bigshare Services Pvt. Ltd., Registrar and Share Transfer Agents of the Company.

10. E-voting

Voting through electronic means

I. In compliance with provisions of Section 108 of the Companies Act, 2013 and Rule 20 of the Companies (Management and Administration) Rules, 2014 as substituted by the Companies (Management and

Administration) Amendment Rules, 2015 and Regulation 44 of the Securities and Exchange Board of India (Listing Obligations and Disclosure Requirements) Regulations 2015, the Company is pleased to provide members facility to exercise their right to vote at the 77th Annual General Meeting (AGM) by electronic means also and the business may be transacted through e-Voting ('remote e-voting) Services provided by National Securities Depository Limited (NSDL). For conducting this e-voting activity in a fair and transparent manner, the Board of Directors have appointed Mr. Abhay R. Gulavani, Practising Company Secretary (ACS 28983) as Scrutinizer.

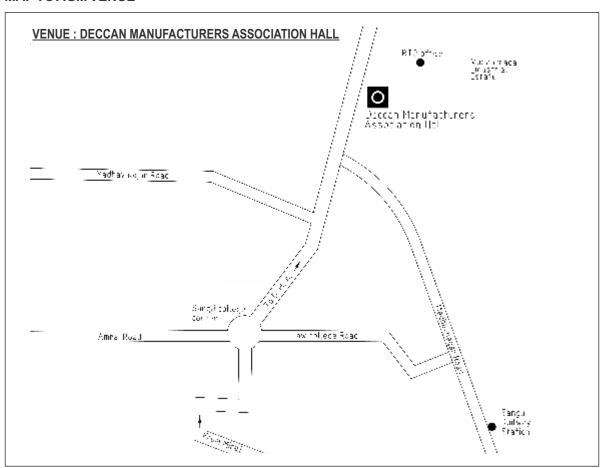
The instructions for e-voting are as under:

- (i) Launch internet browser by typing the URL: https://www.evoting.nsdl.com
- (ii) Click on "Shareholder-Login".
- (iii) Click on the PDF file "Ugar Sugar e-voting.pdf" sent to you in the email by NSDL. The file will prompt for a Password. Kindly input your Client ID or Folio No. as may be applicable in the box prompted for Password. The said PDF file contains your user ID and password/PIN for e-Voting. Please note that this password is an initial password and needs to be changed while doing first time login for security purpose.
- (iv) In case you are an existing user, please put your existing User ID and password.
- (v) Put User ID and password as initial password noted above and Click Login.
- (vi) Password Change Menu appears. Change the password with new password of your choice with minimum 8 digits/characters or combination thereof.
- (vii) Home page of "e-Voting" opens. Click on e-Voting: Active Voting Cycles.
- (viii) Select "EVEN" of The Ugar Sugar Works Ltd.
- (ix) Now you are ready for e-Voting as Cast Vote page opens
- (x) Cast your vote by selecting appropriate option (Assent / Dissent) and click on "Submit" and also "Confirm" when prompted.
- (xi) Upon confirmation, the message "Vote cast successfully" will be displayed
- (xii) Once you have voted on the resolution, you will not be allowed to modify your vote
- (xiii) Institutional shareholders (i.e. other than individuals, HUF, NRI etc.) are required to send scanned copy (PDF/JPG Format) of the relevant Board Resolution/ Authority letter etc. together with attested specimen signature of the duly authorized signatory(ies) who are authorized to vote, to the Scrutinizer through e-mail abhaygulavani@rediffmail.com with a copy marked to evoting@nsdl.co.in.
- II. In case of any queries, you may refer the Frequently Asked Questions (FAQs) for Shareholders and e-voting user manual for Shareholders available at the Downloads section of www.evoting.nsdl.com. Or contact NSDL at the following toll free no: 1800-222-990.
- III. If you are already registered with NSDL for e-voting then you can use your existing user ID and password for casting your vote.
- IV. You can also update your mobile number and e-mail id in the user profile details of the folio which may be used for sending future communication(s).
- V. The e-voting period commences on 22nd September, 2017 (10:00 am) and ends on 24th September, 2017 (5:00 pm). During this period registered shareholder' of the Company, holding shares either in physical form or in dematerialized form, as on the cut-off date of 18th September, 2017, may cast their vote electronically. The e-voting module shall also be disabled by NSDL for voting thereafter. Once the vote on a resolution is cast by the shareholder, the shareholder shall not be allowed to change it subsequently.

- VI. The voting rights of Shareholders shall be in proportion to their shares of the paid up equity share capital of the Company as on 18th September, 2017.
- VII. Since the Company is required to provide members facility to exercise their right to vote by electronic means, shareholders of the Company, holding shares either in physical form or in dematerialized form, as on the cut-off date (record date) of 18th September, 2017 and not casting their vote electronically, may only cast their vote at the Annual General Meeting.
- VIII. The Scrutinizer shall, immediately after the conclusion of voting at AGM, count the votes cast at the meeting, thereafter unblock the votes cast through remote e-voting in the presence of at least two witnesses not in the employment of the company and make, not later than three days of conclusion of the meeting, a consolidate Scrutinizer's Report of the total vote cast in favour or against, if any, to the Chairman or a person authorised by him in writing who shall countersign the same.
- IX The result shall be declared after the AGM of the Company. The result declared along with the Scrutinizer's Report shall be placed on the Company's website www.ugarsugar.com and on the website of NSDL immediately after the result is declared. The company shall simultaneously forward the result to BSE & NSE, where the shares of the Company are listed.

All documents referred to in the accompanying Notice and the Explanatory Statement shall be open for inspection at the Registered Office of the Company during office hours on all working days except Sunday and holiday between 11.00 a.m. to 4.00 p.m. up to the date of declaration of the result of the 77th Annual General Meeting of the Company.

ROAD MAP TO AGM VENUE



ANNEXURE TO NOTICE

Explanatory Statement pursuant to Section 102 of the Companies Act, 2013

As required under section 102 of the Companies Act, 2013 the following statement sets out all material facts relating to the Special Business under item Nos. 6 to 8 mentioned in the accompanying Notice dated 29th May, 2017 and should be taken as forming part of it.

Item No. 06:

Approval / ratification of Remuneration to Cost Auditor :

The Audit Committee & the Board of Directors in their meeting held on 29th May, 2017, have approved the appointment of Cost Auditor Mr. Vikas V. Deodhar, for the Financial Year 2017-18 on a remuneration of Rs. 2,30,000/- (Rupees Two Lakh Thirty thousand only) plus reimbursement of out of pocket expenses plus Service Tax as applicable, subject to the ratification by the shareholders in the ensuing annual general meeting. Accordingly the remuneration is proposed for your approval.

None of the directors are deemed to be or interested in the resolution.

The Directors recommends the resolution for members' approval as an Ordinary Resolution.

Item No. 07:

Approval of 1% commission payable to the Non Executive Directors :

The Board of Directors in their meeting held on 29th May, 2017, have approved the commission payable to the Non Executive Directors in terms of Section 197 of the Companies Act, 2013. As a measure of good governance specific approval of the Members is being sought by means of a special resolution for payment of commission to non-executive Directors up to 1% of the net profit of the company for the year 2016-17.

All the non-executive Directors and their relatives are deemed to be interested in the resolution. Mr. Niraj Shirgaokar MD is interested in commission payable to Shri Shishir Shirgaokar being son. Mr. Chandan Shirgaokar MD is interested in commission payable to Sohan Shirgaokar being brother. Other KMP's are not concerned or intrusted in the resolution.

The Directors recommend the resolution for members' approval as a Special Resolution.

Item No. 08:

Acceptance of Deposits :

The Company was accepting deposits from public under the Companies (Acceptance of Deposit) Rules, 1975 framed under the Companies Act, 1956. With the introduction of the Companies Act, 2013 and the Companies (Acceptance of Deposit) Rules, 2014, new deposits can be accepted in compliance with section 73 and 76 of the Companies Act, 2013 and the Rules thereunder. The Company has decided to accept unsecured deposits from public including its members and directors. For this purpose a special resolution is proposed for approval of the members and to authorize the Board of Directors to accept the unsecured deposits from public including shareholders and directors up to a maximum amount of Rs. 30 Crores or up to an amount representing 35% of the paid-up share capital and free reserves (maximum 10% from shareholders and 25% from public) as per the latest audited balance sheet, whichever is less. Further the Board is authorised to take the necessary action in this regard.

The Directors recommend the resolution for members' approval as a Special Resolution.

The Directors, Key Managerial Personnel or their relatives are deemed to be concerned or interested, to the extent of deposits to be offered by them in the Item No 08.

The Directors recommend the resolution for members' approval as a Special Resolution.

By order of the Board of Directors, For **The Ugar Sugar Works Limited, B. G. Kulkarni** GM Corporate Affairs & Company Secretary

(F-2805)

Regd. Office: Mahaveer Nagar, Sangli – 416416.

Place: Ugar Khurd Date: 29-05-2017

DIRECTORS' REPORT

DEAR SHAREHOLDERS,

Your Directors have pleasure in presenting their 77th Annual Report together with the Audited Financial Statements for the period ended 31st March, 2017.

GENERAL:

All India Production of Sugar for the Season 2016-17 is expected to reach 203 Lakh tonnes, as compared to the previous year's production of 251 Lakh tonnes. The Government of India has continued with the decontrol mechanism.

Our total crushing of sugar cane at Ugar and Jewargi, during the season 2016-17 was 9.93 Lakh MT, bagging of Sugar 10.52 Lakh Qtls., and recovery of 10.53% and 8.91% respectively.

FINANCIAL RESULTS:

The brief financial results of the Company are as shown below:

Particulars	31.03.2017 Rs. in Lakh	31.03.2016 Rs. in Lakh
Profit before Depreciation & Amortisation	3,895.88	3,052.65
Depreciation & Amortisation	1,468.39	1,567.98
Profit Before Tax / (Loss) & Exceptional items	2,427.49	1,484.67
Provision for Tax, (including deferred tax adjustment, short provision for tax) / MAT Credit entitlement	84.81	356.39
Profit after Tax / Net Profit / (Loss)	2,342.68	1,128.28
Less:- Provision for Corporate Dividend Tax		57.26
Balance of profit brought forward from previous year	(1,966.17)	(3,037.19)
Balance Carried in Profit and Loss Account	376.51	(1,966.17)
Earnings Per Share (EPS)	2.08	1.00

Transfer to Reserve: - No amount has been transferred to Reserve for the financial year 2016-17.

DIVIDEND:

Your directors have recommended payment of dividend @ 20% (i.e. 0.20 per share of Rs.1/-) for the financial year 2016-17.

77th Annual Report: 31-03-2017

OPERATIONS:

SUGAR AT UGAR:

Particulars	Sugar Season 2016-17	Sugar Season 2015-16
Date of beginning of crushing season	10-11-2016	12-11-2015
Date of ending of crushing season	30-01-2017	19-03-2016
Number of Working Days	82	129
Sugar Cane Crushed (Lakh MT)	8.51	15.81
Recovery	10.53%	11.14%
Sugar Produced (Lakh Qtls.)	9.25	17.68

SUGAR AT JEWARGI:

Particulars	Sugar Season 2016-17	Sugar Season 2015-16
Date of beginning of crushing season	10-11-2016	27-11-2015
Date of ending of crushing season	18-01-2017	24-02-2016
Number of Working Days	70	90
Sugar Cane Crushed (Lakh MT)	1.42	2.35
Recovery	8.91%	9.90%
Sugar Produced (Lakh Qtls.)	1.27	2.33

DISTILLERY, IML PRODUCTION & ELECTRICITY GENERATION:

Particulars	Unit	Financial Year 2016-17	Financial Year 2015-16
Rectified Spirit Produced (Lakh BL)	Ugar	87.43	132.06
Denatured Spirit Produced (Lakh BL)	Ugar	37.03	38.05
Potable Alcohol Produced (Lakh BL)	Ugar	70.45	89.14
Electricity Generated (Lakh KW)	Ugar	646.94	1347.06
Electricity Exported (Lakh KW)	Ugar	320.86	730.85
Electricity Generated (Lakh KW)	Jewargi	140.98	334.73
Electricity Exported (Lakh KW)	Jewargi	72.58	228.79

Your Directors expect to procure about 16 to 18 Lakh MT sugarcane at Ugar and Jewargi Units during 2017-18 crushing season.

ENVIRONMENTAL SAFETY:

Our Company continues to pursue its environmental friendly approach towards Industrial growth. Constant improvements are being made in the process and equipments, to minimize the discharge of effluents and emissions.

FIXED DEPOSITS:

The Company has not accepted fresh deposits from public pursuant to Section 73 or 76 of the Companies Act, 2013 read with The Companies (Acceptance of Deposits) Rules, 2014. However, 2 (Two) Depositors, who have not claimed their deposits after maturity as on 31st March, 2017 and the amount outstanding as on that date, was Rs.2.92 Lakh. These amounts are lying with the company as there is litigation amongst the heirs about the true ownership of the deposits. As and when court order is received, amounts will be paid.

PARTICULARS OF LOANS, GUARANTEES OR INVESTMENTS UNDER SECTION 186:

Company has not advanced any loans pursuant to Section 186 of the Companies Act, 2013. The disclosure regarding guarantees given to the financial institutions (i.e. Rs. 50 Cr. to Bank of India), and the Investments covered under the provisions of Section 186 of the Companies Act, 2013 are given in the notes to the Financial Statements at Note No. A-11.

Directors Retire by Rotation:

- Mr. Sohan Sanjeev Shirgaokar aged 35 years, is on the Board since 2014 as Non-Executive Director. He retires at this meeting and being eligible offers himself for re-appointment.
- Mrs. Shilpa Kumar aged 50 years is on the Board since 2015, as Non Executive Woman Director. She retires at this meeting and being eligible offers herself for re-appointment.
- All Independent Directors have given declarations that they meet the criteria of independence as laid down under Section 149(6) of the Companies Act, 2013 and Regulation 46 of SEBI (Listing Obligations and Disclosures Requirements) Regulation 2015. The details of appointment of Independent Directors are disclosed on Companies website with following link
 - http://web.ugarsugar.com/Investor_Relations/Corporate_Announcements.asp?child=3&parent=7

Board Evaluation:

Pursuant to the provisions of the Companies Act, 2013 and SEBI (Listing Obligations and Disclosures Requirements) Regulation 2015, the Board has carried out an annual performance evaluation of its own performance, the directors individually as well as the evaluation of the working of its Audit, Nomination & Remuneration Committees.

Nomination & Remuneration Policy:

The Board has, on the recommendation of the Nomination & Remuneration Committee framed a policy for selection and appointment of Directors, Senior Management and their remuneration and includes other matter as prescribed under the provisions of Section 178 of Companies Act and Regulation 19 of SEBI (LODR) 2015. The Nomination & Remuneration Policy is available on the website of the Company on the following link......

http://web.ugarsugar.com/Investor_Relations/Corporate_Announcements.asp?child=3&parent=7

Meetings:

During the year, Six Board Meetings and Four Audit Committee Meetings were convened and held, the details of which are given in the Corporate Governance Report. The intervening gap between the Meetings was within the period prescribed under the Companies Act, 2013.

DIRECTORS' RESPONSIBILITY STATEMENT:

Pursuant to the provisions of section 134(5) of the Companies Act, 2013, we confirm that-

- i] That in the preparation of the annual accounts, the applicable accounting standards had been followed along with proper explanation relating to material departures;
- ii] The directors had selected such accounting policies and applied them consistently and made judgment and estimates that are reasonable and prudent so as to give a true and fair view of the state of affairs of the Company at the end of the financial year and of the profit and loss of the Company for that period;
- iii] The directors had taken proper and sufficient care for the maintenance of adequate accounting records in accordance with the provisions of this Act for safeguarding the assets of the Company and for preventing and detecting fraud and other irregularities;
- iv] The directors had prepared the annual accounts on a going concern basis;
- v] The directors had laid down internal financial controls to be followed by the Company and that such internal financial controls are adequate and were operating effectively and;
- vi] The directors had devised proper system to ensure compliance with the provisions of all applicable laws and that such systems were adequate and operating effectively;

CORPORATE GOVERNANCE:

Our Company has been following good Corporate Governance since its inception. The shares of our Company are listed on Bombay Stock Exchange Ltd., and National Stock Exchange of India Ltd. We are regularly and timely complying with the requirements as per the Listing Agreement. Company has paid the Annual Listed Fees for the Financial Year 2016-17. As required by SEBI Guidelines, a Corporate Governance Report is annexed.

MANAGEMENT DISCUSSION AND ANALYSIS REPORT:

As required under Regulation 34(3) of the SEBI (LODR) Regulations 2015, a detailed Management Discussion and Analysis report has been given separately forming part of the annual report.

CO-GENERATION AT UGAR & JEWARGI:

During this year electricity generated was 787.92 Lakh KW of which we have exported 393.44 Lakh KW through Tata Power Trading Company by consuming 2.5 Lakh MT of Bagasse.

DISTILLERY:

The production of Rectified Spirit was 87.43 Lakh BL as compared to 131.98 Lakh BL during the previous year. During the year under review, we have supplied 37 Lakh BL to the Oil Companies. The production at distillery has come down due to water shortage.

INDIAN MADE LIQUOR (IML) AT UGAR:

The Company has manufactured 7.93 Lakh cases at Ugar during this year as against 10.20 Lakh cases during the previous year. The sales have substantially come down due to non working of IML section for 2 months, which has affected on our sales. Company has continued bottling of its products at M/s. K. S. Distilleries and M/s. SDF Industries.

DEMATERIALIZATION OF SHARES:

Our Company has provided connectivity with NSDL & CDSL for dematerialization of its shares for trading in electronic form under ISIN-No: INE071E01023. So far 9,09,92,863 eq. shares have been dematerialised by the shareholders, i.e.80.88% of total shareholding as on 31st March, 2017. The annual fees of depositories for the FY 2016-17 have been paid by the Company.

CONSERVATION OF ENERGY AND PARTICULARS OF EMPLOYEES:

Particulars pertaining to conservation of energy, technology absorption and foreign exchange earnings and outgo have been given under Annexure I. The disclosures as required under Section 134(3) (m) of the Companies Act, 2013, read with Rule, 8 of The Companies (Accounts) Rules, 2014 have been given under Annexure II. Both the annexure form part of this report.

ASSOCIATE COMPANIES:

UGAR CONSLUTANCY LTD.,

This Company is liquidation process has been completed during this year.

UGAR THEATRE PVT. LTD.

Ugar Theater Pvt Ltd, has again become our associate Company during the year. It was incorporated on 29-11-1977, with an intention to exhibit films for the Ugar people, with increased media facilities, the film exhibition has become unremunerative, hence the activity of film exhibition was stopped w.e.f. 30th January, 2004 and the machinery was sold. The Company is presently engaged in providing warehousing facility to others.

QUALIFYING REMARKS IN AUDITORS' REPORT:

There are no qualifying remarks in the Statutory Auditors' Report and Secretarial Audit Report.

AUDITORS:

Statutory Auditors

The Company's Auditors, M/s. P. G. Bhagwat, Chartered Accountants, having FRN - 101118W retire at the ensuing Annual General Meeting of the Company. They have completed their tenure of five years and are not eligible for reappointment. M/s. Kirtane & Pandit, Chartered Accountants, having FRN – 105215W are proposed to be appointed as a Statutory Auditor in the ensuing Annual General Meeting. They have confirmed their eligibility under Section 141 of the Companies Act, 2013 and the Rules framed thereunder for appointment as a Statutory Auditors of the Company.

Cost Auditors

Pursuant to Section 148 of the Companies Act, 2013 read with The Companies (Cost Records and Audit) Amendment Rules, 2014, the cost audit records maintained by the Company in respect of its Cost Audit of Sugar and Electrical Energy. Your Directors have appointed Mr. V. V. Deodhar, Cost Auditor, Mumbai (Membership No. 3813) on the recommendation of the Audit Committee, to audit the cost accounts of the Company for the financial year 2017-18 on a remuneration of Rs. 2.30 Lakh, subject to the ratification of General Body.

Secretarial Audit

Pursuant to the provisions of Section 204 of the Companies Act, 2013 and The Companies (Appointment and Remuneration of Managerial Personnel) Rules, 2014, the Company has appointed CS Abhay Gulavani, Company

Secretaries in Practice, Miraj (Membership No A28983) to undertake the Secretarial Audit of the Company who has consented to the same. The Report of the Secretarial Audit Report is annexed herewith as "Annexure III".

CORPORATE SOCIAL RESPONSIBILITY

In view of the loss during previous years there is no eligible amount to be spent under CSR. The Report of the CSR is annexed herewith as "Annexure IV".

INTERNAL FINANCIAL CONTROL:

The Company has Internal Financial Controls with proper checks and balances to ensure that the transactions are properly authorized, recorded and reported apart from safeguarding its assets. These systems are reviewed and improved on a regular basis. We have taken advice of M/s. Chitale & Co, Chartered Accountant for strengthening the IFC system of the company.

RELATED PARTY TRANSACTIONS:

All related party transactions that were entered into during the financial year were on an arm's length basis and were in the ordinary course of business. The transactions entered into by the Company during the year were within the limits of the Powers of the Board as prescribed in Section 188 read with Companies (Meetings of Board & its Powers) Rules, 2014. There are no materially significant related party transactions made by the Company with Promoters, Directors, Key Managerial Personnel, other designated persons or other related parties which may have a potential conflict with the interest of the Company at large.

The Company has taken Omnibus approval of Audit Committee for the Related Party Transaction. All Related Party Transactions were placed before the Audit Committee and the Board for their approval.

The policy on Related Party Transactions as approved by the Board is uploaded on the Company's website.

Form No. AOC-2: (Pursuant to clause (h) of sub-section (3) of section 134 of the Act and Rule 8(2) of the Companies (Accounts) Rules, 2014) is attached in **Annexure V.**

EXTRACT OF ANNUAL RETURN

The details forming part of the extract of the Annual Return in Form MGT9 is annexed herewith as "Annexure VI".

PARTICULARS OF REMUNERATION

Details as required under the provision of section 197 (12) of the Companies Act, 2013 read with Rules 5 (1) of the Companies (Appointment and Remuneration of Managerial Personnel) Rules, 2014 are Placed on the Company'S website www.ugarsugar.com as an annexure to the Directors' Report. As **Annexure VII.**

As required under the provisions of Section 197(12) of the Companies Act, 2013 read with Rule 5 (2) and 5 (3) of the said Rules, details of top ten employees will be made available to any shareholder on request, as provision of Section 136(1) of the said Act, 2013.

WHISTLE BLOWER POLICY / VIGIL MECHANISM:

Pursuant to the provisions of Section 177 of the Companies Act, 2013 read with Rule 7 of Companies (Meetings of Board and its Powers) Rules, 2014 and Clause 22 of the SEBI (Listing Obligations And Disclosure Requirements) Regulations, 2015, the Company has adopted a Whistle Blower Policy / Vigil Mechanism that encourages and supports its Directors & employees to report instances of unethical behaviour, actual or suspected frauds or violation of Company's Code of Conduct. It also provides adequate safeguards against victimisation of persons who use this

The Ugar Sugar Works Limited

77th Annual Report : 31-03-2017

mechanism and direct access to the Chairman of Audit Committee in exceptional cases. The Whistle Blower Policy / Vigil Mechanism policy has been posted on web site of company on the link

http://web.ugarsugar.com/Investor_Relations/Corporate_Announcements.asp?child=3&parent=7

PREVENTION, PROHIBITION & REDRESSAL OF SEXUAL HARASSMENT OF WOMEN AT WORK PLACE:

The Company has in place a policy on prevention, prohibition & redressal of sexual harassment of women at work place and an Internal Complaints Committee has been constituted. No complaints are received during the year.

ACKNOWLEDGMENT:

Your Directors wish to place on record their sincere appreciation for the continued support received from Managements of Central Bank of India, Bank of Baroda, Union Bank of India, IDBI Ltd., and Bank of India for providing working capital finance and Central Bank of India, Bank of Baroda, Sugar Development Fund, for providing long term finance for Capital Investments, Tata Power Trading Co. Ltd., and HESCOM, for transmission of energy.

Your Directors thank the Government of India, Government of Karnataka, Government of Maharashtra, Government Authorities, Shareholders, Cane suppliers, Workers and Staff for their co-operation and contribution to the overall progress of the Company.

By order of the Board of Directors For **The Ugar Sugar Works Limited**

> P. V. Shirgaokar Chairman DIN - 00151114

Place: Ugar Khurd Date: 29-05-2017

ANNEXURE I TO THE DIRECTORS' REPORT.

Information pursuant to Section 134(3) (m) of the Companies Act, 2013, read with the Companies (Accounts) Rules, 2014 and forming part of the Directors' Report for the period ended 31st March, 2017.

CONSERVATION OF ENERGY:

All the energy conservation measures successfully implemented in past are giving satisfactory results. This year following steps are taken for Energy Conservation:

S.N.	DESCRIPTION	LOCATION	Qty x Rating	KW
1	INSTALLED SIEMENS AC VFD DRIVES WITH ENERGY EFFICIENT MOTORS	42X84 GRPF ZERO & MILL-1	4 NOS X 200 KW	800 KW
2	INSTALLED SIEMENS AC VFD DRIVES WITH ENERGY EFFICIENT MOTORS	42X84 GRPF MILL-2, MILL-3	4 NOS X 150 KW	600 KW
3	INSTALLED SCHNEIDER AC VFD DRIVES WITH ENERGY EFFICIENT MOTORS	EVAPORATION LIME DOSING	3 NOS X 7.5 KW	22.5 KW
4	INSTALLED SCHNEIDER AC VFD DRIVES WITH NERGY EFFICIENT MOTOR	A PAN Nos. 18,19 & 16	2 NOS X 55 KW 1 NO. X 45 KW	110 KW 45 KW
5	40 W TUBE LIGHT REPLACED BY 23 W CFL LAMPS	ETP STREET LIGHTS	15 NOS X 23 W	0.345 KW
6	40 W INCANDISENT LAMPS REPLACED BY 23 W CFL LAMPS	BALMANDIR WALK WAY	10 NOS X 23W	0.230 KW
			TOTAL	1577.84 KW

ANNEXURE II: TECHNOLOGY ABSORPTION FORM – B

Research & Development Department of The Ugar Sugar Works Ltd; is recognized by Ministry of Science & Technology New Delhi since 24th July,1978, till to date it is in force. All the government institutes, private organizations are giving trials on of their products & new varieties in our R & D Farm.

For new invention adopting new technology continuous research is required. On our R & D Farm new varieties are being tested for yield and quality with respect to the soil & environment conditions. Which has helped our area and entire peninsular zone for propagating the new varieties, new ideas and new techniques.

Sugarcane:

CoC-671(Q63xCo775) was brought around 1985 which was a high yielding high sugar variety popular upto 2005. We are trying to get this type of variety. Because of some unique features it is still existing. Trying to improve area under this variety by giving seedlings & seeds.

Co-86032 (Co62198 xCoC671) belongs to early midlate group occupied 40 to 45 % area. Becoming susceptible for disease & loosing its hybrid vigour. Co Snk 09227 having all good characters of Co 86032 & eliminated all the bad characters, successfully tested & confirmed on our R & D Farm. Distributed among the farmers.

CoM-0265(GS87044) Because of its high yielding & salinity tolerant charters became popular amongst the farmers. Sugar accumulation is late, profuse flowering, leaf spots are the undesirable characters in this variety. Snk 09293, MS 10001, CoM 09057 are being tested on our R & D Farm & distributed amongst the farmers.

We are hopeful that Co 86032 & CoM 0265 will be replaced within span of 3 to 4 years.

Agricultural Research Station, Sankeshwar which comes under University of Agricultural Sciences, Dharwad, Sugarcane Breeding Institute, Coimbatore & S. Nijalingappa Sugar Institute, Belgaum supplying the new clones for continuous evaluation.

To control the soil salinity Sub Surface Drainage with the help of perforated PVC pipes is made popular in our command area. On company managed Lift Irrigation Schemes 100 acres already done & report for 2000 acres is submitted to Government of Karnataka for subsidy.

Research on Short Duration Crops:

Short duration crops are necessary for crop rotation which will maintain the soil health.

Wheat:

We are conducting trials on Wheat under the guidance of University of Agricultural Sciences, Dharwad, MACS, Pune, CYMMYT Mexico, ICARDA.UAS 304 variety identified on our R & D Farm & seed is supplied to the farmers. Also we found good variety of Dicoccum is HW 1098. This year given trial in farmers field on some area. Seed will be given to the farmers in the month of October 2017 on large scale.

Soybean:

Trials are conducted with the help of University of Agricultural Sciences, Dharwad, and Directorate of Soybean research, Indore. Varieties like Dsb 21, MACS 1188 & KDS 344 seed will be given to the farmers under the Front Line Demonstration Scheme over 100 acres of area free of cost. We have conducted 100 demonstrations having area of one acre per demonstration.

Future Plan of action:

- 1. Selection of high yielding, high recovery and disease resistant varieties.
- 2. Saline Soil reclamation by utilizing Porous pipes in command area.
- 3. With the help of Integrated Nutrient Management practice for increasing cane yield per acre.
- 4. Wide Row Spacing Plantation Program
- 5. Selection of suitable variety for Mechanical Cane Harvester.
- 6. To promote the area under Drip Irrigation.
- 7. Utilization of Organic Distillery Powder, a product of SSP Plant of concentration, evaporation and drying system for zero pollution as rich Potash source.
- 8. Utilization of Bio Methanated Spent Wash in Muruam Soils of the command area on large scale as One Time Controlled Land Application due to its high nutrient values.
- 9. Practice of Trash Mulching in sugarcane crop.
- 10. Distribution of genetically pure seed of popular varieties.

Details of Foreign Exchange Earnings & Outgo are as under:

Sr. No.	Particulars	Rs. in Lakh
1.	Foreign Exchange Earnings	0.00
2.	Foreign Exchange Outgo	0.00
	a. Travelling	5.93
	b. Raw Material (IML Essence)	0.00
	c. Subscriptions	0.00

ANNEXURE III - FORM NO. MR-3

SECRETARIAL AUDIT REPORT

FOR THE FINANCIAL YEAR ENDED 31st March, 2017 [Pursuant to section 204(1) of the Companies Act, 2013 and rule No.9 of the Companies (Appointment and Remuneration of Managerial Personnel) Rules, 2014]

To,
The Members,
The Ugar Sugar Works Limited,
Mahaveernagar,
Sangli – 416416.
(CIN – L15421PN1939PLC006738)

I have conducted the secretarial audit of the compliance of applicable statutory provisions and the adherence to good corporate practices by **The Ugar Sugar Works Limited** (hereinafter called the company). Secretarial Audit was conducted in a manner that provided me a reasonable basis for evaluating the corporate conducts/statutory compliances and expressing my opinion thereon.

Based on my verification of The Ugar Sugar Works Limited, books, papers, minute books, forms and returns filed and other records maintained by the company and also the information provided by the Company, its officers, agents and authorized representatives during the conduct of secretarial audit, I hereby report that in my opinion, the company has, during the audit period covering the financial year ended on 31st March, 2017 complied with the statutory provisions listed hereunder and also that the Company has proper Board-processes and compliance-mechanism in place to the extent, in the manner and subject to the reporting made hereinafter:

I have examined the books, papers, minute books, forms and returns filed and other records maintained by the Company during the financial year from 1st April, 2016 to 31st March, 2017 according to the provisions of:

- i) The Companies Act, 2013 (the Act) and the rules made thereunder;
- ii) The Securities Contracts (Regulation) Act, 1956 ('SCRA') and the rules made thereunder;
- iii) The Depositories Act, 1996 and the Regulations and Bye-laws framed thereunder;
- iv) The following Regulations and Guidelines prescribed under the Securities and Exchange Board of India Act, 1992 ('SEBIAct'):-
 - (a) The Securities and Exchange Board of India (Substantial Acquisition of Shares and Takeovers) Regulations, 2011;
 - (b) The Securities and Exchange Board of India (Prohibition of Insider Trading) Regulations, 1992 and 2015;
 - (c) The Securities and Exchange Board of India (Registrars to an Issue and Share Transfer Agents)
 Regulations, 1993 regarding the Companies Act and dealing with client;
 - (d) The Securities and Exchange Board of India (Listing Obligation & Disclosure Requirements, LODR) Regulations, 2015; and
- v) Company has complied with the other applicable laws as applicable specifically to the company as identified by the management, as mentioned below:
 - i) Sugar Cess Act, 1982

- ii) Food Safety And Standards Act, 2006
- iii) Essential Commodities Act, 1955
- iv) Sugar Development Fund Act, 1982
- v) The Karnataka Sugarcane (Regulation on Purchase and Supply) Act, 2013,
- vi) Export (Quality Control and Inspection) Act, 1963
- vii) Indian Boilers Act, 1923
- viii) The Electricity Act, 2003
- ix) National Tariff Policy
- vi. I have also examined compliance with the applicable clauses of the following:
 - a) Secretarial Standards issued by The Institute of Company Secretaries of India from time to time.
 - b) The uniform Listing Agreements entered into by the Company with BSE Limited & National Stock Exchange of India Limited, the Stock Exchange(s).
- vii. I am informed that, during the year, Company was not required to comply with the following laws / regulations / agreements / guidelines and consequently not required to maintain any books, papers, records or file any forms, returns under:
 - a) The Securities and Exchange Board of India (Issue of Capital and Disclosure Requirements) Regulations, 2009:
 - b) The Securities and Exchange Board of India (Employee Stock Option Scheme and Employee Stock Purchase Scheme) Guidelines, 1999;
 - The Securities and Exchange Board of India (Issue and Listing of Debt Securities) Regulations, 2008;
 - d) The Securities and Exchange Board of India (Delisting of Equity Shares) Regulations, 2009;
 - The Securities and Exchange Board of India (Buyback of Securities) Regulations, 1998;
 - f) Foreign Exchange Management Act, 1999 and the rules and regulations made thereunder to the extent of Foreign Direct Investment, Overseas Direct Investment and External Commercial Borrowings;

During the period under review the Company has adequately complied with the provisions of the Act, Rules, Regulations, Guidelines, Standards, etc. mentioned above to the extent applicable.

I further report that,

The Board of Directors of the Company is duly constituted with proper balance of Executive Directors, Non-Executive Directors and Independent Directors. The changes in the composition of the Board of Directors that took place during the period under review were carried out in compliance with the provisions of the Act.

Adequate notice is given to all directors to schedule the Board Meetings, agenda and detailed notes on agenda were sent at least seven days in advance, and a system exists for seeking and obtaining further information and clarifications on the agenda items before the meeting and for meaningful participation at the meeting.

Majority decision is carried through. As informed, there were no dissenting views from any Board member that were required to be captured and recorded as part of the minutes.

The Ugar Sugar Works Limited

77th Annual Report: 31-03-2017

I further report that there are adequate systems and processes in the company commensurate with the size and operations of the company to monitor and ensure compliance with applicable laws, rules, regulations and guidelines.

I further report that, during the audit period, there are no specific event / action having a major bearing on the Companies affairs.

Abhay R. Gulavani

Practising Company Secretary ACS: 28983; CP: 10741

Place: Ugar Khurd Date: 29-05-2017

Annexure - A to Secretarial Audit Report of even date

To, The Member, The Ugar Sugar Works Limited, Mahaveernagar, Sangli-416 416 (CIN - L15421PN1939PLC006738)

My Secretarial Audit Report dated 29th May, 2017 for the financial year ended on 31st March, 2017, is to be read along with this letter.

- 1. Maintenance of secretarial records is the responsibility of the management of the Company. My responsibility is to express an opinion on the secretarial records based on my audit.
- 2. I have followed the audit practices and processes as were appropriate to obtain reasonable assurance about the correctness of the contents of the secretarial records. The verification was done on test basis to ensure that correct facts are reflected in secretarial records. I believe that the processes and practices followed provide a reasonable basis for my opinion.
- 3. I have not verified the correctness and appropriateness of financial records and books of accounts of the Company as it is a part of financial audit.
- 4. I have obtained the Management's representation about the compliance of laws, rules and regulations and happening of events, wherever required.
- 5. Compliance with the provisions of Corporate and other applicable laws, rules, regulations, standards is the responsibility of the management. My examination was limited to the verification of procedures on test basis.
- 6. This Secretarial Audit report is neither an assurance as to the future viability of the Company nor of the efficacy or effectiveness with which the management has conducted the affairs of the Company.

Abhay R. Gulavani

Practicing Company Secretary

(ACS: 28983; CP: 10741)

Place: Ugar Khurd Date: 29th May, 2017

ANNEXURE IV

TO THE DIRECTORS REPORT ANNUAL REPORT ON CORPORATE SOCIAL RESPONSIBILITY (CSR) ACTIVITIES

Purpose:

In terms of the Companies Act, 2013, every listed company has to have a Corporate Social Responsibility (CSR) Committee of the Board of Directors which will help the Company to frame, monitor and execute the CSR activities of the Company under its CSR scope.

The CSR Committee is also entrusted with implementing the CSR Policy of the Company as approved by its Board of Directors. Web link for CSR Policy is

http://web.ugarsugar.com/Investor_Relations/Corporate_Governance/CSR_Committee.asp?child=8&parent=9

Scope:

The CSR Policy will cover the following focus areas which the Company will undertake through its various initiatives in the area of 1. Health, 2. Education, 3. Community Development, 4. Natural Calamities and 5. Sports Development and Cultural Activities.

Composition of CSR Committee

Following are members of the Corporate Social Responsibility Committee of the Board:

- o Dr. M.R.Desai Chairman.
- o Mr. D.B.Shah
- o Mr. Sachin Shirgaokar.
- o Mr. Sohan Shirgaokar.

(Rs. in Lakhs)

3. Average net profit/loss of the Company for last three financial years

-724.21

4. Prescribed CSR Expenditure (In Lakhs) (two per cent., of the amount as in item 3 above)

Nil

- 5. Details of CSR spent during the financial year.
 - (a) The Company has spent as CSR Activities during the financial year:

15.00*

- * Donation to Siddhivinayak Ganapati Cancer Hspital-Miraj
- * Donation to Avani, Kolhapur for construction of Hostel Building to Orphan Children's.
- (b) Amount unspent, if any;

Nil

CSR Committee confirms that, the implementation & monitoring of CSR Policy is in compliance with CSR objectives & policy of Company.

Mr. Niraj S. Shirgaokar

Managing Director (DIN - 00254525)
The Ugar Sugar Works Ltd

Dr. M. R. Desai Chairman CSR Committee (DIN - 01625500)

The Ugar Sugar Works Ltd

Mr. Chandan S. Shirgaokar

Managing Director (DIN - 00208200)
The Ugar Sugar Works Ltd

ANNEXURE V

Form No. AOC-2 : (Pursuant to clause (h) of sub-section (3)of section 134 of the Act and Rule 8(2) of the Companies (Accounts) Rules, 2014)

Details of material contracts or arrangement or transactions not at arm's length basis: Nil.

Details of material contracts or arrangement or transactions at arm's length basis

(a)	Name(s) of the related party	 S. B. Reshellers Pvt Ltd. Tara Tiles Pvt. Ltd., Radhika Shirgaokar 	
	Nature of relationship	Group Companies and relatives of MD (CSS)	
(b)	Nature of contracts /arrangements / transactions	Purchase of Machinery, Spare Parts, Repairs & Maintenance, sale of Scrap/Machinery Parts, Rent etc.	
(c)	Duration of the contracts / arrangements / transactions	01-04-2016 to 31-03-2017	
(d)	Salient terms of the contracts or arrangements or transactions including the value, if any	Related party transactions are finalized based on following procedure: a) Comparison of Quotations received form similing parties in market b) Earlier performance of the party, quality of supply services. c) Recommendations by Technical Team All the transactions are done at fair market value and arm's length basis. Party name & Values of Transaction. S. B. Reshellers Pvt Ltd: S. B. Reshellers Pvt Ltd: Tara Tiles Pvt. Ltd. Radhika Shirgaokar. Resident party transaction are finalized based on following procedure: 6,71,31,031 7,31,031 7,31,031 7,31,031 7,31,031 7,31,031 7,31,031 7,31,031	
(e)	Date(s) of approval by the Board	20/05/2016 and 02/08/2016 (Omnibus Approval for all Related Party Transaction has been obtained in Audit Committee Meeting held or 20/05/2016 and 02/08/2016	
(f)	Amount paid as advances, if any:	Nil	

Annexure VI EXTRACT OF ANNUAL RETURN

As on the financial year ended 31.03.2017
[Pursuant to Section 92(3) of the Companies Act, 2013, and Rule 12(1) of the Companies (Management and Administration) Rules, 2014]
FORM NO. MGT – 9

I. REGISTRATION AND OTHER DETAILS

I)	CIN:-	L15421PN1939PLC006738	
ii)	Registration Date	11/09/1939	
iii)	Name of the Company	The Ugar Sugar Works Ltd.	
iv)	Category / Sub-Category of the Company	Company Limited By Shares / Indian Non-Governmen Company.	
v)	Address of the Registered office and contact details	Mahaveer Nagar, Sangli, Maharashtra, 416416 +91 233 2623717, usw.sangli@ugarsugar.com.	
vi)	Whether listed Company Yes / No	Yes	
vii)	Name, Address and Contact details of Registrar and Transfer Agent, if any	BIGSHARE SERVICES PVT. LTD. (Unit: The Ugar Sugar Worsk Ltd.,) 1st Floor, Bharat Tin Work Building, Opp. Vasant Oasis, Makwana Road, Marol, Andheri, East Mumbai-400059. Maharashtra Tel: 022 62638200 Fax: 022 62638299	

II. PRINCIPAL BUSINESS ACTIVITIES OF THE COMPANY

All the business activities contributing 10 % or more of the total turnover of the company shall be stated:-

S1 No.	Name and Description of main products / services	NIC Code of the Product/ service	% to total turnover of the company
1	Sugar	2060	64.47
2	Potable Alcohol	2200	23.38

III. PARTICULARS OF HOLDING, SUBSIDIARY AND ASSOCIATE COMPANIES -

S1 No.	Name and Address of the Company	CIN/GLN	Holding/ Subsidiary/ Associate	% of shares held	Applicable Section
1	UGAR CONSULTANCY LTD MAHAVEERNAGAR, SANGLI – 416 416 (UNDER LIQUIDATION)	U20232MH2001PLC045250	Associate	0000	0000
2	UGAR THEATRE PVT. LTD. CHINMAYA CHITRAMANDIR, UGAR KHURD - 591 316	U33205KA1977PTC003250	Associate	48.20	Sec.2(6)

IV. SHARE HOLDING PATTERN (Equity Share Capital Breakup as percentage of Total Equity) as on 31st March, 2017.

I) Category-wise Share Holding

A. Promoters	Category of Shareholders	No. (of Shares hel		nning	No. of S	Shares held a	t the end of th	ne year	% Change
Indian a Indian a Indian a Individual/HUF I5032046 485712 15517758 13.79 12884297 370704 13255001 11.78 -2.0 2		Demat	Physical	Total		Demat	Physical	Total		during the year
a) midwidualHUF 15032046 485712 15517758 13.79 12884297 370704 13255001 11.78 22.1 b) Central Govt 0	A. Promoters									
D) Central Govt										
C) State Govt (s)	a) Individual/HUF	15032046	485712	15517758	13.79	12884297	370704	13255001	11.78	-2.01
Discrimination Disc	b) Central Govt	0	0	0	0	0	0	0	0	0
B) Banks / FI	c) State Govt (s)	0	0	0	0	0	0		0	0
Description		36831785	12608	36844393	32.75	37315840	0	37315840	33.17	0.43
Sub-total (A) (1):- 51863831 498320 52362151 46.54 50200137 370704 50570841 44.95 -1.8										0
C Foreign a NRIs - Individuals 0										
a) NRIs - Individuals		51863831	498320	52362151	46.54	50200137	370704	50570841	44.95	-1.59
D) Other - Individuals										
C) Bodies Corp. 0					_					0
d) Banks / FI			-	_						
e) Any Other			_					-		
Sub-total (A) (2):-										
Total shareholding of Promoter (A) = (A)(1)+(A)(2)										
Of Promoter (A) =		0	0	0	0	0	0	0	0	0
B. Public Shareholding 1. Institutions a) Mutual Funds 0 0 0 0 0 0 0 0 0 0 0 0 0 0 0 0 0 0 0	of Promoter (A) =									
Shareholding 1. Institutions		51863831	498320	52362151	46.54	50200137	370704	50570841	44.95	-1.59
a) Mutual Funds 0	Shareholding									
D Banks / FI										
c) Central Govt 0				_						_
d) State Govt(s)									_	_
e) Venture Capital Funds 0 0 0 0 0 0 0 0 0 0 0 0 0 0 0 0 0 0 0				_						
Funds 0 0 0 0 0 0 0 0 0 0 0 0 0 0 0 0 0 0 0		0	0	0	0	0	0	0	0	0
Companies	Funds 0	0	0	0	0	0	0	0	0	
h) Foreign Venture	Companies									0
Capital Funds		0	0	0	0	0	0	0	0	0
Sub-total (B)(1):- 0 2880 2880 0 700 2880 3580 0 0 2. Central/ State Govt./ President of India 0	Capital Funds									
2. Central/ State Govt./ President of India 0 0 0 0 0 0 0 0 0 0 0 0 0 0 0 0 0 0 0								Ŭ		
President of India 0 0 0 0 0 0 0 0 0 0 0 0 0 0 0 0 0 0 0	. ,,,	0	2880	2880	0	700	2880	3580	0	0
a) Individuals i) Individual shareholders holding nominal share capital upto		0	0	0	.0	0	0	0	0	0
i) Individual shareholders holding nominal share capital upto	3. Non-Institutions									
shareholders holding nominal share capital upto	a) Individuals									
shareholders holding nominal share capital upto	i) Individual									
holding nominal share capital upto	,									
share capital upto										
		262201680	22058731	48278899	42.91	35694554	21095585	56790139	50.48	7.57

ii) Individual shareholders holding nominal share capital in excess of Rs 2 lakh	1874670	0	1874670	1.67	964342	0	964342	0.86	0.81
b) NBFC register with RBI	0	0	0	0	1000	0	0	0	0
c) Others (specify)	9821124	160276	9981400	8.87	4131130	38968	4171098	3.71	-5.16
1) Body Corporate									
2) Clearning Member									
3) NRI									
4) Trust									
Sub-total (B)(2):-	37915962	22219007	60134969	53.45	40791026	21133553	61925579	55.04	1.60
Total Public Shareholding (B)=(B)(1)+(B)(2)	37915962	22221887	60137849	53.46	40791726	21137433	61929159	55.05	1.60
C. Shares held by Custodian for GDRs & ADRs	0	0	0	0					
Grand Total (A+B+C)	89779793	22720207	112500000	100	90991863	21508137	112500000	100	0

^{*} amounts maintained as per old format of CL-35.

(ii) Shareholding of Promoters

(11)	Snareholding of Promot								
SI No.	Shareholder's Name	Shareh	olding at the be of the year	ginning	Shar	e holding at the	end of the year		
		No. of Shares	% of total Shares of the company	% of Shares Pledged / encumbered to total shares	No. of Shares	% of total Shares of the company	% of Shares Pledged / encumbered to total shares	% change in Share holding During the year	
1.	Rajendra V. Shirgaokar	132882	0.12	00	125882	0.11	00	0.01	
2.	Prafulla V Shirgaokar	823929	0.73	00	823929	0.73	00	0.00	
3.	Shishir S Shirgaokar	352255	0.31	00	382255	0.34	00	0.03	
4.	Shilpa N Kumar	152600	0.14	00	152600	0.14	00	0	
5.	Savita S Shirgaokar	118972	0.11	00	108972	0.11	00	0	
6.	Niraj S Shirgaokar	219214	0.19	00	219214	0.19	00	0	
7.	Arjun Niraj Shirgaokar	172052	0.15	00	172052	0.15	00	0	
8.	Asawari Niraj Shirgaokar	473140	0.42	00	473140	0.42	00	0	
9.	Sindhu V Dalvi	103020	0.09	00	103020	0.09	00	0.00	
10.	Sachin R Shirgaokar	1481133	1.32	00	1480133	1.32	00	0.00	
11.	Laxmi S Shirgaokar	640365	0.57	00	395659	0.35	00	0.22	
12.	Radhika S Shirgaokar	2037978	1.81	00	2037978	1.81	00	0.00	
13.	Smita P Shirgaokar	270000	0.24	00	270000	0.24	00	0.00	
14.	Dinkar Madhusudan Shirgaokar	111827	0.10	00	111827	0.10	00	0.00	
15.	Shradha D Shirgaokar	159480	0.14	00	159480	0.14	00	0.00	
16.	Rishabh Sanat Shirgaokar	34203	0.03	00	25203	0.02	00	0.01	
17.	Kunda K Shirgaokar	616544	0.55	00	616544	0.55	00	0.00	
18.	Sanat Shirgaokar	73608	0.07	00	73608	0.07	00	0.00	
19.	Tarini S Shirgaokar	1807266	1.61	00	1556366	1.38	00	0.23	
20.	Puja H. Pusalkar	18000	0.02	00	8000	0.01	00	0.01	
21.	Jeevan V Shirgaokar	134311	0.12	00	84311	0.07	00	0.05	
22.	Anuja J Shirgaokar	68200	0.06	00	18200	0.02	00	0.04	
23.	Avinash V Shirgaokar	181840	0.16	00	131840	0.12	00	0.04	

24.	Aniket J Shirgaokar	15700	0.01	00	15700	0.01	00	0.00
25.	Chandan S Shirgaokar	495104	0.44	00	495104	0.44	00	0.00
26.	Sohan S Shirgaokar	209440	0.19	00	304032	0.27	00	0.08
27.	Rekha R Khedekar	17264	0.02	00	17264	0.02	00	0.00
28.	Babasaheb N Kalyani	1583880	1.41	00	1583880	1.41	00	0.00
29.	Mohan P Shirgaokar (Huf)	55913	0.05	00	55913	0.05	00	0.00
30.	Sunita B Kalyani	1500000	1.33	00	1500000	1.33	00	0.00
31.	Madhavi Dalvi	281000	0.25	00	281000	0.25	00	0.00
32.	Rajeev V Dalvi	433000	0.38	00	273000	0.24	00	0.14
33.	Sumit R Khedekar	12000	0.01	00	12000	0.01	00	0.00
34.	Harshada A Shirgaokar	500	0.00	00	500	0.00	00	0.00
35.	Sukhada A Shirgaokar	9449	0.01	00	9449	0.01	00	0.00
36.	Kumar Prabhakar Shirgaokar (Huf)	55913	0.05	00	55913	0.05	00	0.00
37.	Sandhya Ashok Kumar Gupta	132480	0.12	00	132480	0.12	00	0.00
38.	Tara Tiles Pvt Ltd	1011200	0.90	00	1011200	0.90	00	0
39.	Sangli Fabricators Pvt Ltd	12608	0.01	00	12608	0.01	00	0
40.	Vinayak Shirgaokar Inv Pvt Ltd	3192694	2.84	00	3192694	2.84	00	0.00
41.	Suresh Shirgaokar Inv Pvt Ltd	1466920	1.30	00	1466920	1.30	00	0.00
42.	D.M. Shirgaokar Inv Pvt Ltd	2165888	1.93	00	2165888	1.93	00	0.00
43.	Prafulla Shirgaokar Inv Pvt Ltd	1833836	1.63	00	1833836	1.63	00	0.00
44.	Shishir Shirgaokar Inv Pvt Ltd	2025662	1.80	00	2025662	1.80	00	0.00
45.	Sanjiv Shirgaokar Inv Pvt Ltd	1752950	1.56	00	1752950	1.56	00	0.00
46.	Prabhakar Shirgaokar Inv Pvt Ltd	3351121	2.98	00	3351121	2.98	00	0.00
47.	S. B. Reshellers Pvt Ltd	16585419	14.74	00	19491514	17.32	00	2.58
	TOTAL	48382760	43.02	00	50570841	44.95	00	1.93

(iii) Change in Promoters' Shareholding (please specify, if there is no change)

SI No.	Name		ding at the of the year	1	e Shareholding g the year	Increase /		ng at the end e year
		No. of Shares	% of total Shares of the company	No. of Shares	% of total Shares of the company	Decrease in Promoters Share holding during the year specifying the reasons for increase/decrease (e.g. allotment / transfer / bonus/ sweat equity etc):	No. of Shares	% of total Shares of the company
1	Rajendra V. Shirgaokar	132882	0.12	-6998	-0.006	Sale of Shares	125882	0.11
2	Shishir S Shirgaokar	352255	0.31	30000	0.03	Purchase of shares	382255	0.34
3	Laxmi S Shirgaokar	640365	0.57	-244706	-0.22	Sale of Shares	395659	0.35
4	Tarini S Shirgaokar	1807266	1.61	-250900	-0.22	Sale of Shares	1556366	1.38
5	Jeevan V Shirgaokar	134311	0.12	-50000	-0.04	Sale of Shares	84311	0.07
6	Anuja J Shirgaokar	68200	0.06	-50000	-0.04	Sale of Shares	18200	0.02
7	Avinash V Shirgaokar	181840	0.16	-50000	-0.04	Sale of Shares	131840	0.12
8	Sohan S Shirgaokar	209440	0.19	94592	0.08	Purchase of Shares	304032	0.27
9	S B Reshellers Pvt Ltd	16585419	14.74	2906095	2.58	Purchase of Shares	19491514	17.32

(iv) Shareholding Pattern of top ten Shareholders (other than Directors, Promoters and Holders of GDRs and ADRs):

No	Name	No. of Shares	Date	Increase/	Cumulative	Percentage
INO	Ivanie	at the beginning/	Date	Decrease in	Increase/	of total shares
		End of the year		share-holding	Decrease in	of the company
		, , , , , ,			share-holding	,
1	SHREE RENUKA SUGARS LIMITED					
	At the beginning of the year	5,001,000	31-Mar-16	0	5,001,000	4.45
			13-May-16	-233289	4,767,711	4.24
			10-Jun-16	-2416683	2,351,028	2.09
			17-Jun-16	-2351028	0	0
	At the end of the year	0	31-Mar-17	0	0	0
2	UNIVERSAL CINE TRADES PVT LTD					
	At the beginning of the year	2,083,000	31-Mar-16	0	2,083,000	1.85
	7 ti the beginning of the year	2,000,000	17-Jun-16	-50000	2,033,000	1.81
			29-Jul-16	-33000	2,000,000	1.78
			21-Oct-16	-18000	1,982,000	1.76
			28-Oct-16	-111000	1,871,000	1.66
			04-Nov-16	-175000	1,696,000	1.51
			11-Nov-16	-103000	1,593,000	1.42
			18-Nov-16	-10000	1,583,000	1.41
			25-Nov-16	-315000	1,268,000	1.13
			02-Dec-16	-75000	1,193,000	1.06
			09-Dec-16	-55500	1,137,500	1.01
			16-Dec-16	-58000	1,079,500	0.96
			23-Dec-16	-150000	929,500	0.83
			30-Dec-16	-25000	904,500	0.80
			06-Jan-17	-189500	715,000	0.64
			20-Jan-17	-53500	661,500	0.59
			27-Jan-17	-81000	580,500	0.52
			03-Feb-17	-297000	283,500	0.25
			10-Feb-17	-10000	273,500	0.24
			17-Feb-17	-40000	233,500	0.21
			03-Mar-17	-15000	218,500	0.19
			10-Mar-17	-15000	203,500	0.18
			31-Mar-17	-153500	50,000	0.04
	At the end of the year	50,000	31-Mar-17		31-Mar-17	0.04
3	SANJEEV VINODCHANDRA PAREKH					
	At the beginning of the year	636,751	31-Mar-16	0	636,751	0.57
			10-Jun-16	-536751	100,000	0.09
			17-Jun-16	-90000	10,000	0.01
			22-Jul-16	-10000	0	0
	At the end of the year	0	31-Mar-17	0	0	0
4	R V RAGHUNANDHAN					
	At the beginning of the year	00	31-Mar-16	00	00	00
			17-Jun-16	304291	304291	0.27

					_	
			24-Jun-16	74500	378,791	0.34
			30-Jun-16	-5794	372,997	0.33
			22-Jul-16	178700	551,697	0.49
			29-Jul-16	95450	647,147	0.58
			5-Aug-16	7195	654,342	0.58
			9-Dec-16	-20000	634,342	0.56
			16-Dec-16	-52100	582,242	0.52
			27-Jan-17	-6000	576,242	0.51
			10-Feb-17	-29900	546,342	0.49
			10-Mar-17	-31000	515,342	0.46
			24-Mar-17	-1000	514,342	0.46
	At the end of the year	514,342	31-Mar-17		514,342	0.46
5	FAMOUS DEVELOPERS PRIVATE LIMITED					
	At the beginning of the year	450,981	31-Mar-16	0	450,981	0.40
			15-Apr-16	-12000	438,981	0.39
			13-May-16	-137500	301,481	0.27
			27-May-16	-35000	266,481	0.24
			17-Jun-16	-266000	481	0
			30-Jun-16	-481	0	0
	At the end of the year	0	31-Mar-17		0	0
6	HITESH RAMJI JAVERI					
	At the beginning of the year	450,000	31-Mar-16	0	450,000	0.40
	At the end of the year	450,000	31-Mar-16	0	450,000	0.40
7	PINETREE PROPERTIES PVT LTD					
	At the beginning of the year	405,000	31-Mar-16	0	405,000	0.36
			22-Jul-16	-50500	354,500	0.32
			29-Jul-16	-39500	315,000	0.28
			5-Aug-16	-13000	302,000	0.27
			23-Sep-16	-225000	77,000	0.07
			07-Oct-16	-50000	27,000	0.02
			14-Oct-16	-10000	17,000	0.02
			09-Dec-16	-10000	7,000	0.01
			30-Dec-16	-2000	5,000	0.00
			06-Jan-17	-5000	0	0.00
	At the end of the year		31-Mar-17	0	0	0.00
8	RAJKUMAR KUDILAL SEKSARIA	310,500	31-Mar-16	0	310,500	0.28
			15-Jul-16	-85000	225,500	0.20
			22-Jul-16	-65000	160,500	0.14
			29-Jul-16	-100000	60,500	0.05
			07-Oct-16	-30000	30,500	0.03
			13-Jan-17	-20500	10,000	0.01
			17-Feb-17	-2000	8,000	0.01
			03-Mar-17	-8000	0	0.00
	At the end of the year		31-Mar-17	0	0	0.00
9	KUMARPAL MANSUKHLAL PAREKH					
	At the beginning of the year	262,919	31-Mar-16	0	262,919	0.23
		10-Jun-16	-152919	110,000	0.10	

The Ugar Sugar Works Limited

		17-Jun-16	-100000	10,000	0.01	
		22-Jul-16	-10000	0	0	
	At the end of the year		31-Mar-17	0	0	0
10	MADHURI RAJKUMAR SEKSARIA					
	At the beginning of the year	214,500	31-Mar-16	0	175,000	0.16
			3-Jun-16	-112008	62,992	0.06
			10-Jun-16	-62992	0	0.00
	At the end of the year		31-Mar-17	0	0	0.00
11	RAJESH KUMAR SOMANI					
	At the beginning of the year	175000	31-Mar-16	0	175,000	0.16
			03-Jun-16	-112008	62,992	0.06
			10-Jun-16	-62992	0	0.00
	At the end of the year		31-Mar-17	0	0	0.00
12	JAYESH U. KALA					
	At the beginning of the year	0	31-Mar-16		0	0
			05-Aug-16	135,000	135,000	0.12
	At the end of the year	135,000	31-Mar-17	0	135,000	0.12
13	MAHENDRA GIRDHARILAL					
	At the beginning of the year	119,832	31-Mar-16	0	119,832	0.11
	At the end of the year	119,832	31-Mar-17	0	119,832	0.11
14	KEJRIWAL SUGAR AGENCIES					
	PRIVATE LIMITED					
	At the beginning of the year	0	31-Mar-16	0	0	0
			15-Apr-16	40000	40,000	0.04
			27-May-16	20000	60,000	0.05
			10-Jun-16	5000	65,000	0.06
			8-Jul-16	23083	88,083	0.08
			15-Jul-16	1917	90,000	0.08
			12-Aug-16	5000	95,000	0.08
			26-Aug-16	5000	100,000	0.09
			7-Oct-16	10000	110,000	0.10
	At the end of the year	110,000	31-Mar-17	0	110,000	0.10
15	DWARAMPUDI PADMAVATHI					
	At the beginning of the year	0	31-Mar-16		0	0.00
			23-Sep-16	19905	19,905	0.02
			30-Sep-16	20095	40,000	0.04
			10-Feb-17	70000	110,000	0.10
	At the end of the year	110,000	31-Mar-17	0	110,000	0.10

(V) Shareholding of Directors and Key Managerial personnel:

SI No.	Name		ding at the of the year		Shareholding the year	Date wise Increase / Decrease in Promoters Share		ling at the the year
		No. of shares	% of total shares of the company	No. of shares	% of total shares of the company	holding during the year specifying the reasons for increase / decrease (e.g. allotment / transfer / bonus/ sweat equity etc):	No. of shares	% of total shares of the company
1.	Shishir Shirgaokar -	352255	0.31	30000	0.003		382255	0.31
2.	Sachin R Shirgaokar	1480133	1.32	1000	0.001	Purchase of Share	1481133	1.32
3.	Sohan Shirgaokar	209440	0.19	94592	0.080] [304032	0.27
4.	Mr. Rakesh V. Kapoor	5000	00	1000	0.001		6000	0.00
5.	Mr. D. B. Shah	35000	0.03	5000	0.004	Sale of Share	30000	0.03
6.	Hari Y Athawale **	58421	0.05	19181	0.017	Sale of Stiate	39240	0.03
7.	Mr. Niraj S. Shirgaokar	219214	0.19	00	0.000		219214	0.19
8.	Mr. Chandan S. shirgaokar	495104	0.44	00	0.000	1 1	495104	0.44
9.	Mrs. Shilpa Kumar	152600	0.14	00	0.000]	152600	0.14
10.	Prafulla V Shirgaokar	823929	0.73	00	0.000	No Change	823929	0.73
11.	Mr. V. Balasubramanian	11200	0.01	00	0.000	in Holdings	11200	0.01
12.	Mr. M. G. Joshi	21000	0.02	00	0.000]	21000	0.02
13.	Dr. M. R. Desai	69608	0.06	00	0.000]	69608	0.06
14.	Mr. Deepak Ghaisas	5000	00	00	0.000]	5000	0.00

VI. INDEBTEDNESS

Indebtedness of the Company including interest outstanding/accrued but not due for payment Rs. In Lakh

	Secured Loans excluding deposits	Unsecured Loans	Deposits *	Total Indebtedness Rs. in Lakh
Indebtedness at the beginning of the financial year				
i) Principal Amount	27,664.31	85.50	3.18	27,752.99
ii) Interest due but not paid	00	00	00	00
iii) Interest accrued but not due	173.64	0.84	-	174.48
Total (i+ii+iii)	27,837.95	86.34	3.18	27,927.47
Change in Indebtedness during the financial year				
Addition	308,163,10	101.00	-	308,264.10
Reduction	299,784.72	20.80	0.26	299,805.78
Net Change	8378.38	80.20	(0.26)	8458.32
Indebtedness at the end of the financial year				
i) Principal Amount	35,979.28	165.08	2.92	36,147.28
ii) Interest due but not paid				
iii) Interest accrued but not due	237.05	1.46		238.51
Total (i+ii+iii)	36,216.33	166.54	2.92	36,385.79

^{*} Amount of Unclaimed Deposit.

VII. REMUNERATION OF DIRECTORS AND KEY MANAGERIAL PERSONNEL

A. Remuneration to Managing Director, Whole-time Directors and/or Manager

Rs. In Lakh

SI. No.	Particulars of Remuneration	Name of MD/\	WTD/Manager	Total Amount
		Niraj S. Shirgaokar (MD)	Chandan S .Shirgaokar (MD)	
1.	Gross salary (a) Salary as per provisions contained in section 17(1) of the Income-tax Act, 1961	74.66	79.46	154.12
	(b) Value of perquisites u/s 17(2) Income-tax Act, 1961 © Profits in lieu of salary under section 17(3) Income-tax Act, 1961	00	00	00
2.	Stock Option	00	00	00
3.	Sweat Equity	00	00	00
4.	Commission - as % of profit - others, specify	48.54 00	48.54 00	97.08 00
5.	Others, please specify (Retirement Benefits)	19.98	8.55	28.53
	Total (A)	143.18	136.55	279.73
	Ceiling as per the Act			

B. Remuneration to other directors:

Rs. In Lakh

												1 1	5. III Lakii
SI No.	Particulars of Remuneration									Total Amount			
		V Bala subra manian	M G Joshi	M R Desai	D B Shah	Rakesh Kapoor	Deepak Ghaisas	Hari Y Atha wale	P V Shirgao kar		Sohan S Shirgao kar	Shilpa Kumar	
3.	3. Independent Directors												
	Fee for attending board / committee meetings	1.30	1.10	1.50	0.90	1.40	1.30	0.60	00	00	00	00	8.10
	Commission	2.15	2.15	2.15	2.15	2.15	2.15	2.15	00	00	00	00	15.05
	Others, please specify		00	00	00	00	00	00	00	00	00	00	00
	Total (1)	3.45	3.25	3.65	3.05	3.55	3.45	2.75	00	00	00	00	23.15
4	1 Other Non-Executive Director												
	Fee for attending board / committee meetings	00	00	00	00	00	00	00	0.60	1.50	1.60	0.20	3.9
	Commission	00	00	00	00	00	00	00	4.30	2.15	2.15	2.15	10.75
	Others, please specify	00	00	00	00	00	00	00	00	00	00	00	00
	Total (2)	00	00	00	00	00	00	00	4.90	3.65	3.75	2.35	14.65
Г	Total (B)=(1+2)	3.45	3.25	3.65	3.05	3.55.	3.45	2.75	4.90	3.65	3.75	2.35	37.80
	Total Managerial												
	Remuneration Overall Ceiling as per the Act		1% net of profit as a commission. Rs.100,000/- per Meeting (meeting of board or committee)										

C. Remuneration To Key Managerial Personnel Other Than MD/Manager/WTD

Rs. In Lakh

SI. No.	Particulars of Remuneration	Key Manage	Total	
INO.		Rajan Desurkar CFO	B G Kulkarni Company Secretary	
1.	Gross salary (a) Salary as per provisions contained in section 17(1) of the Income-tax Act, 1961 (b) Value of perquisites u/s 17(2) Income-tax Act, 1961 (c) Profits in lieu of salary under section 17(3) Income tax Act, 1961	33.00	29.07	62.07
2.	Stock Option	00	00	00
3.	Sweat Equity	00	00	00
4.	Commission - as % of profit - Others, specify	00	00	00
5.	Others, please specify	00	00	00
	Total	33.00	29.07	62.07

VII. PENALTIES / PUNISHMENT/ COMPOUNDING OF OFFENCES:

Туре	Section of The Companies Act	Brief Description	Details of Penalty / Punishment/ Compounding fees imposed	Authority [RD / NCLT/ COURT]	Appeal made, if any (give Details)				
Penalty	_	_	_	-	-				
Punishment	_	-	-	-	_				
C. OTHER OFFICERS IN DEFAULT									
Penalty	_	_	_	-	_				
Punishment	_	_	_	_	_				
Compounding	_	-	-	-	-				

Annexure VII

Details of Remuneration as required under section 197 (12) of the Companies Act, 2013 Read with Rule 5 (1) of the Companies (Appointment and Remuneration of Managerial Personal) Rules, 2014.

I. The percentage increase in remuneration of each Director, Chief Financial Officer and Company Secretary during the financial year 2016-17, ratio of the remuneration of each Director to the median remuneration of the employees of the Company for the financial year 2016-17 and the comparison of remuneration of each Key Managerial Personnel (KMP) against the performance of the Company are as under:

Sr. No.	Name of Director/KMP and Designation	Remuneration of Director/KMP for financial year 2016-17 (Rs. in Lakh)	% increase in Remuneration in the Financial Year 2016-17	Ratio of Remuneration of each Director /to median remuneration of employees	Comparison of the Remuneration of the KMP against the performance of the Company	
1)	Niraj Shirgaokar Managing Director	91.33	68.66	28.42		
2)	Chandan Shirgaokar Managing Director.	88.01	73.11	26.43	Increase in the profit of the	
3)	R V Desurkar GM Finance & Chief Financial Officer	33.01	17.64	NA	company from Rs. 1128 Lakh to Rs. 2343 Lakh.	
4)	B G Kulkarni GM Corporate Affairs & Company Secretary	29.07	22.76	NA		

- ii) The median remuneration of employees of the company during the financial year was Rs. 3.33 Lakh.
- iii) In the financial year, there was an increase of 3.26% in the median remuneration of employees;
- iv) There were 1197 permanent employees on the rolls of company as on March 31, 2017;
- v) Relationship between average increase in remuneration and company performance:- increase in the profit of the company from Rs. 1128.28 Lakh to Rs. 2342.68 Lakh.
 - The average increase in median remuneration was in line with the performance of the company.
- vii) Comparison of Remuneration of the Key Managerial Personnel against the performance of the company:

The total remuneration of Key Managerial Personnel increase by 9.24% form Rs. 223.11 Lakh in 2015-16 to Rs. 241.42 Lakh in 2016-17 whereas the profit increase from Rs. 1128.28 Lakh in 2015-16 to Rs. 2342.68 in 2016-17

- vii) a) Variations in the market capitalization of the company: The Market capitalization as on March 31, 2017 was Rs. 363.93 Crore (Rs. 181.91 Crore as on March 31, 2016)
 - b) Price Earnings ratio of the Company was 32.35 as at March 31, 2017 and was 16.17 as at March 31, 2016
 - c) Percent increase over/ decrease In the market quotations of the shares of the company as compared to the rate at which the company come out with the last public offer in the year-The Company had come out with initial public offer (IPO) in 1950. An amount of Rs. 1000 invested in the said IPO would be worth Rs. 77,640

77th Annual Report: 31-03-2017

as on March 31, 2017 indicating a Compounded Annual Growth Rate of 6.71% This is excluding the dividend accrued thereon and other benefits.

- viii) Average percentage increase made in the salaries of employees other than the managerial personnel in the last financial year i.e. 2016-17 was 3.26% whereas the increase in the managerial remuneration for the same financial year was 9.24%.
- ix) The key parameters for the variable component of remuneration availed by the directors are considered by the Board of Directors based on the recommendations of the Nomination and Remuneration Committee as per the Remuneration Policy for Directors, Key Managerial Personnel and other Employees.
- x) The ratio of the remuneration of the highest paid director to that of the employees who are not directors but receive remuneration in excess of the highest paid director during the year Not Applicable; and
- xi) It is hereby affirmed that the remuneration paid is as per the Remuneration Policy for Directors, Key Managerial Personnel and other Employee.
- xii) Details of top ten employees remuneration as required under provisions of Section 197 of the Companies Act, 2013 and Rule 5(2) and 5(3) of Rules are available at the Registered Office of the Company during working hours, 21 days before the Annual General Meeting and shall be made available to any shareholder on request. Such details are also available on our Company's website: www.ugarsugar.com.

MANAGEMENT DISCUSSION AND ANALYSIS

Industrial Structure and Development:

Currently the sugar industry in India is covered by public, co-operative and private sector companies. Co-operative Sector accounts for nearly 39% in terms of number of factories, installed capacity and production. India is the largest consumer and the second largest producer of sugar in the world. There are over 488 sugar factories of various capacities operated this year. The ownership of sugar industry is a combination of public, private and co-operative sectors. Sugar is produced in almost all the major Indian States. Maharashtra and U.P. contribute 70% of the country's total production. Tamilnadu, Karnataka, Andhra Pradesh, Bihar and Gujarat are the other major sugar producing States. The sugar prices are very sensitive from the common man's point of view.

The sugar production in the country during the year will be around 203 Lakh tonne compared to 251 Lakh tonne in the previous year. The sugar production is likely to improve during the year 2017-18 due to good monsoons and increase in plantation area.

Opportunities and Threats:

Opportunities:

The long term outlook for sugar looks to be promising on account of:

- Liberalisation and decontrol measures taken by the Government
- Environmental friendly power generation from co-generation units equipped with high pressure boiler and turbines is getting maximum energy output.
- Bio-composting processes and conversion of organic and in-organic matter into bio-manure to ensure zero discharge from distillery.

- The Government of India is promoting Ethanol blending up to 10% and the oil Companies have issued tenders for Ethanol supply and have also revised the ethanol prices.
- Increase in the Domestic Prices of Sugar.
- The interest rates have started coming down.

Threats:

The sugar industry presently is coming across the following threats:

- Shortage in availability of farm labour for harvesting and transportation, loading and unloading of sugarcane.
- Continuous increase in FRP for the last 3 to 4 years has resulted in increase in cane procurement price..
- Increase in number of sugar factories in surrounding area and also increase in their crushing capacity.

Segment wise Performance:

Sugar:

During the Current Year the Company has crushed 10.25 Lakh MT of sugar cane from both Ugar and Jewargi unit (as against 18.15 Lakh MT during previous year) and produced 10.52 lakh Qtls of sugar (as against 20.00 Qtls of sugar during previous year) at the recovery of 10.53% and 8.91% respectively for Ugar and Jewargi unit. The crushing has come down in view of non availability of sufficient and mature cane due to shortage of water and rainfall and draught conditions.

Industrial and Potable Alcohol:

The Company has produced 194.91 Lakh BLS of Industrial and Potable Alcohol during the year (against the last year production of 258.27 Lakh.) Over all production has come down due to water shortage.

Co-generation (Ugar & Jewargi):

We have generated 787.92 Lakh KW power during the year at Ugar and Jewargi Unit (against 1678.71 lakh during previous year) and have exported 393.44 Lakh KW of power during the year. (against 959.99 Lakh KW during previous year). The power generation and export of power has come down substantially due to shortage of cane resulting in lower crushing at both units. We have supplied power to the exchange through M/s Tata Power Trading Company Ltd.

Adequacy of Internal Control:

The Company has a proper and adequate system of internal control to ensure that all assets are safeguarded and protected. The Internal Auditor submits report covering almost all the areas of operations.

Human Resources Development:

The Company provides regular training and all round exposure to the employees and staff. The Company has a well equipped township with recreational facilities such as club house, playground, swimming pool, gymnasium etc. The Company also operates a Cooperative Society, Hospital, School and College for the benefit of the workers and general public.

The Company has a dedicated workforce of 1520 people (including Jewargi unit) comprising of 1156 permanent, 324 seasonal and Honorarium 40 employees.

REPORT ON CORPORATE GOVERNANCE

I. Company's Philosophy on Corporate Governance:

The Ugar Sugar Works Limited believes that good Corporate Governance is essential to achieve long-term corporate goals, enhance shareholders' value and attain highest level of transparency. The Company is committed to achieve the highest standard of Corporate Governance, accountability and equity in all facets of its operations and in all interaction with stakeholders. The Company believes that all its operations and actions must serve the underlined goal of enhancing customers' satisfaction and shareholders' value over a sustained period of time.

II. Board of Directors:

A. The Board of Directors comprises of Seven Promoter Directors (Non-Executive Chairman, two Managing Directors and four Non-executive Directors Including a Woman Director) and Seven Non-Executive Independent directors as on 31st March, 2017.

During the year, 6 (Six) Board Meetings were held on 19th April, 20th May, 02nd August, 22nd September, 14th November, 2016 and 03rd February, 2017

B. The Composition of the Board of Directors, their attendance at the board meetings during the year and at the last Annual General Meeting along with number of directorships in other companies, committee chairmanship / memberships is as follows:

Name of Directors	Category of Directorship	No. of Board Meetings Attended	Attendance at last AGM	No. of other Directorship	Other Commi Membership/	ttee Chairmanship
					Member	Chairman
1. Mr. P. V. Shirgaokar	Chairman	6	Yes	8	-	-
2. Mr. Shishir S. Shirgaokar	NED	6	Yes	14	1	1
3. Mr. Niraj S. Shirgaokar	MD	6	Yes	5	-	-
4. Mr. Chandan S. Shirgaokar	MD	6	Yes	7	-	-
5. Mr. Sachin R. Shirgaokar	NED	6	Yes	6	-	-
6. Mr. Sohan S. Shirgaokar	NED	6	Yes	4	-	-
7. Mrs. Shilpa Kumar	NWD	2	NO	3	1	-
8. Mr. V. Balasubramanian	NEID	6	Yes	6	-	-
9. Mr. M. G. Joshi	NEID	3	NO	1	-	-
10. Dr. M. R. Desai	NEID	5	Yes	3	-	-
11. Mr. D. B. Shah	NEID	6	Yes	-	-	-
12. Mr. Rakesh V. Kapoor	NEID	6	Yes	2	-	1
13. Mr. Deepak Ghaisas	NEID	6	Yes	12	-	-
14. Mr. Hari Y. Athawale	NEID	5	Yes	-	-	

[#] excluding Directorships held in Foreign Companies and Section 8 Companies.

^{\$} Committees considered are Audit Committee, Stakeholders' Relationship Committee & Nomination & Remuneration Committee.

NEC-Non- Executive Chairman, **MD** – Managing Director, **NED** - Non-Executive Director **NEID** - Non-Executive Independent Director, **NWD** - Non-Executive Woman Director.

Except sitting fees, commission, if applicable, and professional fees, no other remuneration is paid to Non-Executive Directors. Leave of absence is granted to the directors absent for meetings.

Inter se Relationship between Directors.

Mr. P. V. Shirgaokar (Chairman) is the father of Non-Executive Woman Director Mrs. Shilpa Kumar. Mr. Shishir S. Shirgaokar (NED) is father of Managing Director Mr. Niraj Shirgaokar. Mr. Sohan S. Shirgaokar (NED) is brother of Managing Director Mr. Chandan Shirgaokar.

C. Appointment of Directors:

The brief particulars of the Directors of the Company retiring by rotation and proposed to be re-appointed at the ensuing Annual General Meeting are as under:

• Shri. Sohan Sanjeev Shirgaokar, age 35 years, is on the Board from 2014. He is liable to retire at the ensuing Annual General meeting. Being eligible he offered himself for appointment as a Director. Shri. Sohan Shirgaokar is a Commerce graduate from the Chintamanrao Commerce College, Sangli (Shivaji University Kolhapur). He has completed his M.B.A in Finance & Marketing from the Institute of Management Development & Research Sangli, a unit of the Deccan Education Society, Pune. He holds 304032 shares of the Company as on 31.03.2017. His directorship & committee membership in other companies is given below.

Sr. No.	Directorship in other Companies	Audit Committee	Shareholder's / Investor Grievances Committee
1.	S.B. RESHELLERS PRIVATE LIMITED	_	_
2.	DMSHIRGAOKAR ENTERPRISES PRIVATE LIMITED	_	_
3.	SYNERGY GREEN INDUSTRIES PRIVATE LIMITED	_	_

• Mrs. Shilpa Naval Kumar age 50 years is a MBA from IIM Kolkata. She is on Board from 2015. She has a rich experience over 22 years in the Finance and Treasury Management. Presently she holds a post of MD and CEO of ICICI Securities Ltd. She was recognised as Asia's most influential woman in Finance and Treasury Bankers in the year 2014. She holds 1,52,600 equity shares in the Company as on 31.03.2017. Her directorship & committee membership in other companies is given below.

Sr. No.	Directorship in other Companies	Audit Committee	Shareholder's / Investor Grievances Committee
1	ICICI Securities Primar Dealership Limited		
2	ICICI Securities Ltd.		
3	National E-Governance Services Limited		

D. Code of Conduct:

The Company has laid down a code of conduct for all Board Members and Senior Management Personnel of the Company. The code of conduct is available on the website of the Company at www.ugarsugar.com. Further Company has devised the Code of Conduct for the Independent Directors as prescribed in the Companies Act, 2013.

III. Audit Committee:

• The Audit Committee comprises of Seven (7) Non-Executive Directors out of which Five (5) are Independent Directors. All the members of the Audit Committee possess financial management expertise and knowledge.

During the year, Four (4) Audit Committee Meetings were held on 20th May, 02nd August, 14th November, 2016 and 3rd February, 2017.

■ Composition and attendance record of Audit Committee members is given below:

Name of the Directors	Status	No. of Meetings		
Nume of the Birectors	- Ctatas	Held	Attended	
1. Mr. Rakesh Kapoor	Chairman	4	4	
2. Mr. V. Balasubramanian	Member	4	4	
3. Mr. M.G. Joshi	Member	4	2	
4. Dr. M. R. Desai	Member	4	3	
5. Mr. Deepak Ghaisas	Member	4	4	
6. Mr. Sachin R. Shirgaokar	Member	4	4	
7. Mr. Sohan S. Shirgaokar	Member	4	4	
8. Mr. B G Kulkarni	Company Secretary	4	4	

- This Committee comprises of majority of Independent Directors with its Chairman as an Independent Director.
- · The Role of the Audit Committee is as under:-

The role of the Audit Committee shall include the following:

- 1. Oversight of the company's financial reporting process and the disclosure of its financial information to ensure that the financial statement is correct, sufficient and credible;
- 2. Recommendation for appointment, remuneration and terms of appointment of auditors of the Company;
- 3. Approval of payment to statutory auditors for any other services rendered by them.
- 4. Reviewing, with the management, the annual financial statements and auditor's report thereon before submission to the Board for approval, with particular reference to:
 - a. Matters required to be included in the Director's Responsibility Statement of the Board's report in terms of sub-section 5 of section 134 of the Companies Act, 2013.
 - b. Changes, if any, in accounting policies and practices and reasons for the same.
 - c. Major accounting entries involving estimates based on the exercise of judgment by management.
 - d. Significant adjustments made in the financial statements arising out of audit findings.
 - e. Compliance with listing and other legal requirements relating to financial statements.
 - f. Disclosure of any related party transactions.
 - g. Qualifications in the draft audit report.

- 5. Reviewing, with the management, the quarterly financial statements before submission to the board for approval;
- 6. Reviewing, with the management, the statement of uses / application of funds raised through an issue (public issue, rights issue, preferential issue, etc.), the statement of funds utilized for purposes other than those stated in the offer document / prospectus / notice and the report submitted by the monitoring agency monitoring the utilisation of proceeds of a public or rights issue, and making appropriate recommendations to the Board to take up steps in this matter;
- 7. Review and monitor the auditor's independence and performance, and effectiveness of audit process;
- 8. Approval or any subsequent modification of transactions of the Company with related parties;
- 9. Scrutiny of inter-corporate loans and investments;
- 10. Valuation of undertakings or assets of the Company, wherever it is necessary;
- 11. Evaluation of internal financial controls and risk management systems;
- 12. Reviewing, with the management, performance of statutory and internal auditor's adequacy of the internal control systems;
- 13. Reviewing the adequacy of internal audit function, if any, including the structure of the internal audit department, staffing and seniority of the official heading the department, reporting structure coverage and frequency of internal audit;
- 14. Discussion with internal auditors of any significant findings and follow up there on;
- 15. Reviewing the findings of any internal investigations by the internal auditors into matters where there is suspected fraud or irregularity or a failure of internal control systems of a material nature and reporting the matter to the Board:
- 16. Discussion with statutory auditors before the audit commences, about the nature and scope of audit as well as post-audit discussion to ascertain any area of concern;
- 17. To look into the reasons for substantial defaults in the payment to the depositors, shareholders (in case of non-payment of declared dividends) and creditors;
- 18. To review the functioning of the Whistle Blower mechanism;
- 19. Approval of appointment of CFO (i.e., the whole-time Finance Director or any other person heading the finance function or discharging that function) after assessing the qualifications, experience and background, etc. of the candidate;
- 20. Carrying out any other function as is mentioned in the terms of reference of the Audit Committee.
- 21. Review of Information by Audit Committee

The Audit Committee shall mandatorily review the following information:

- a) Management discussion and analysis of financial condition and results of operations;
- b) Statement of significant related party transactions (as defined by the audit committee), submitted by management;

- c) Management letters / letters of internal control weaknesses issued by the statutory auditors;
- d) Internal audit reports relating to internal control weaknesses,

WHISTLE BLOWER POLICY / VIGIL MECHANISM:

Pursuant to the provisions of Section 177 of the Companies Act, 2013 read with Rule 7 of Companies (Meetings of Board and its Powers) Rules, 2014 and Clause 22 of the SEBI (LODR) Regulations 2015, the Company has adopted a Whistle Blower Policy / Vigil Mechanism that encourages and supports its Directors & employees to report instances of unethical behaviour, actual or suspected frauds or violation of Company's Code of Conduct. It also provides adequate safeguards against victimisation of persons who use this mechanism and direct access to the Chairman of Audit Committee in exceptional cases. The Whistle Blower Policy / Vigil Mechanism policy has been posted on web site of company on the link

http://web.ugarsugar.com/Investor_Relations/Corporate_Announcements.asp?child=3&parent=7

IV. Nomination and Remuneration Committee:

- The Nomination & Remuneration Committee comprises of Four (4) directors out of which Three (3) are independent.
- During the year, Two (2) meeting of Nomination & Remuneration Committee were held on 19th April, 2016, , 20th May, 2016
- Composition and attendance record of Nomination & Remuneration Committee is given below:

Name of the Directors	Status	No. of Meetings		
Traine or the Birectore	Held		Attended	
1. Mr. Deepak Ghaisas	Chairman	2	2	
2. Mr. Sohan Shirgaokar	Member	2	2	
3. Mr. M. G. Joshi, Member	Member	2	1	
4. Dr. M. R. Desai, Member	Member	2	2	

Terms of Reference:

- Succession planning of the Board of Directors and Senior Management Employees;
- Identifying and selection of candidates for appointment as Directors / Independent Directors based on certain laid down criteria;
- Identifying potential individuals for appointment as Key Managerial Personnel and to other Senior Management positions;
- Formulate and review from time to time the policy for selection and appointment of Directors, Key Managerial Personnel and Senior Management Employees and their remuneration;
- Review the performance of the Board of Directors and Senior Management Employees based on certain criteria as approved by the Board. In reviewing the overall remuneration of the Board of Directors and Senior Management Employees, the Committee ensures that the remuneration is reasonable and sufficient to attract, retain and motivate the best managerial talent, the relationship of remuneration to performance is clear and meets appropriate performance benchmarks and that the remuneration involves a balance between fixed and incentive pay reflecting short term and long term objectives of the Company.

Performance Evaluation:

Pursuant to the provisions of the Companies Act, 2013 and SEBI (Listing Obligation and Disclosure Requirements) Regulations, 2015, the Board has carried out the annual performance evaluation of its own performance, the Directors individually as well as the evaluation of the working of its Audit, Nomination and Remuneration Committees.

• Remuneration paid / payable to Managing Directors (MD's) for the year ended 31st March, 2017.

(Rs. In Lakh)

Particulars	Salary	Commission	Perquisites	Retirement Benefits	Total
Mr. Niraj S. Shirgaokar (MD)	68.90	48.54	15.18	10.56	143.18
Mr. Chandan S. Shirgaokar (MD)	73.70	48.54	3.75	10.56	136.55

V. Stakeholders' Relationship and Grievance Committee:

- The Stakeholders' Relationship and Grievance Committee comprises of two Independent Directors and two non-executive Directors, Mr. M. G. Joshi is Chairman of the Committee.
- During the year under review One (1) Meeting of Stakeholders' Relationship and Grievance Committee was held on 3rd February, 2017.
 - Composition: The composition and attendance record of Stakeholders' Relationship and Grievance Committee members is given below:

Name of the Directors	Status	No. of Meetings		
Nume of the Birectors	0.00.00	Held Atte		
1. Mr. M. G. Joshi	Chairman	1	1	
2. Mr. D. B. Shah	Member	1	1	
3. Mr. Sachin R. Shirgaokar	Member	1	1	
4. Mr. Sohan S. Shirgaokar	Member	1	1	

Terms of Reference:

- To look into the redressal of grievances of shareholders and other security holders.
- To look into all the complaints received from the shareholders regarding transfer and transmission of shares.
- To look into all the complaints received from the shareholders regarding non- receipt of Balance Sheet, dividend/ interest/ payments on redemption of preference shares, debentures, bonds or such other instruments which are redeemable.
- Mr. B G Kulkarni, GM Corporate Affairs and Company Secretary has been designated as the Compliance Officer.
- During the year 4 complaints were received from investors which were replied/ resolved to the satisfaction of the investors and as on 31st March, 2017, no complaints were pending.
- There are no share transfers pending for registration for more than 15 days as on the said date.

VI. Operations Committee:

- The Operations Committee comprises of Four (4) independent directors and two (2) Non Executive Directors.
- During the year, Three (3) meetings of the Operations Committee were held on 19th April, 8th December 2016 and 9th January, 2017.
- The Composition & attendance record of the Operation Committee is given below:

Name of the Directors	Status	No. of Meetings		
Name of the Birectore		Held	Attended	
1. Mr. M.G.Joshi	Chairman	3	3	
2. Mr. V. Balasubramanian	Member	3	2	
3. Dr. M.R. Desai	Member	3	3	
4. Mr. Rakesh Kapoor	Member	3	3	
5. Mr. Sachin R. Shirgaokar	Member	3	3	
6. Mr. Sohan S. Shirgaokar	Member	3	2	

Terms of Reference:

The Operations Committee is empowered to analyse and evaluate the overall performance of the Company. Problems and remedies with respect to the technical issues in the production area and to discuss and resolve the grievances of the employees of the Company.

VII. Corporate Social Responsibility (CSR) Committee:

- The CSR Committee comprises of Four (4) directors out of which two (2) are independent.
- During the year, One (1) meeting of the CSR Committee was held on 22nd September, 2016.
- The Composition & attendance record of the CSR Committee is given below:

Name of the Directors	Status	No. of Meetings		
rame of the Birectore	0.00.00	Held	Attended	
1. Dr. M.R. Desai	Chairman	1	1	
2. Mr. D. B. Shah	Member	1	1	
3. Mr. Sachin Shirgaokar	Member	1	1	
4. Mr. Sohan Shirgaokar	Member	1	1	

Terms of Reference:

The CSR Committee is empowered to formulate and recommend to the Board, the CSR Policy which shall indicate the activities to be undertaken by the Company, its implementation and monitoring of the CSR Policy and initiatives taken by the Company.

The CSR Policy will cover the following focus area which the Company will undertake through its various initiatives:

- 1. Health
- 2. Education

- 3. Community Development
- 4. Natural Calamities

The following parameters should be observed while considering the activities of the Company:

- 1. Social impact
- 2. Visibility to the Company
- 3. Employee Engagement
- 4. Duration of the project/activity

VIII. Separate Meeting of Independent Directors:

During the year under review, the Independent Directors met on 3rd February, 2017 inter alia, to discuss:

- Evaluation of the performance of Non Independent Directors & the Board of Directors as a whole.
- Evaluation of the performance of Chairman of the Company, taking into account the views of the Executive and Non Executive Directors.
- Evaluation of the quality content and timelines of flow of information between the Management and the Board that is necessary for the Board to effectively and reasonably perform its duties.

All the Independent Directors were present at the Meeting.

IX. General Body Meetings:

Location and time for the last three Annual General Meetings (AGM):

Financial Year	AGM	Location	Date	Time
2013-14	AGM	Rajmati Bhavan, Neminath Nagar, Sangli-416415	26-09-2014	11.00 a.m.
2014-15	AGM	Deccan Manufacturers Associations, Madhav Nagar Road, Sangli - 416 416.	25-09-2015	11.00 a.m
2015-16	AGM	Deccan Manufacturers Associations, Madhav Nagar Road, Sangli - 416 416.	23-09-2016	11.00 a.m

• Special Resolutions passed at the Annual / Extra Ordinary General Meetings in past 3 years:

There are no proposed resolutions to be passed through Postal ballot during this year.

76th Annual General Meeting:

All the special resolutions were passed through E-voting & Poll conducted at the 76th AGM. The combined results of E-voting and Poll are as under:

	Type of Resolution	Summary of Business transacted at a No of Shares & %ago in Favour		& %age	No of Shares & % age Against	
			No of shares	% age	No of shares	% age
1	Special	To revision in the remuneration payable to Mr. Niraj S. Shirgaokar, Managing Director.	1,92,72,797	99.99	200	0.00
2	Special	To revision in the remuneration payable to Mr Chandan S. Shirgaokar, Managing Director.	1,92,67,797	99.97	5200	0.03
3	Special	To consider giving donation in excess of limits as per the provisions of Companies Act 2013.	1,92,53,142	99.88	22155	0.12
4	Special	To consider inviting and accepting Unsecured deposits from Public including directors and members of the Company as per Companies Act 2013.	1,92,72,996	100	1	0.00

All the Resolutions stands passed under e-voting and poll with requisite majority.

75th Annual General Meeting:

No Special Resolution was passed at 75th Annual General Meeting.

Following resolutions were passed through Postal Ballot during the Year.

Mr. Abhay R. Gulavani, Practicing Company Secretary (CoP - 10741) from Sangli has been appointed as a Scrutinizer for conducting the Postal Ballot process in a fair and transparent manner. The results were declared on 22^{nd} August, 2015.

Sr. No	Type of Resolution	Summary of Business Transacted Through Postal Ballot	No of Shares & %age in Favour		No of Shares & % age Against	
			No of shares	% age	No of shares	% age
1	Special	Adoption of new set of Articles of Association of the Company	2,63,04,833	99.94	14,399	0.06
2	Special	Maintenance of the Register of Members and related books at a place other than the Registered Office of the Company	2,62,85,399	99.94	17,482	0.06
3	Special	Approval for giving Loans / Guarantees for providing securities	2,62,66,128	99.84	43,846	0.16
4	Special	Approval for continuation of service of Executive Vice Chairman Mr. Shishir S. Shirgaokar beyond 70 years	2,53,18,558	99.50	1,26,270	0.50
5	Special	Appointment & approval of remuneration of Mr. Shishir S. Shirgaokar as Executive Vice Chairman	2,53,73,417	99.74	67,071	0.26
6	Special	Appointment & approval of remuneration of Mr. Niraj Shishir Shirgaokar as Managing Director	2,53,79,438	99.76	61,233	0.24
7	Special	Appointment & approval of remuneration of Mr. Chandan Sanjeev Shirgaokar as Managing Director	2,62,80,046	99.83	43,661	0.17

74th Annual General Meeting:

All the special resolutions were passed through E-voting & Poll conducted at the 74th AGM. The combined results of E-voting and Poll are as under:

The Ugar Sugar Works Limited

	Type of Resolution	Summary of Business transacted at an Annual General Meeting	No of Shares & %age in Favour		No of Shares & % age Against		
			No of shares	% age	No of shares	% age	
1	Special	To approve the continuation of services of Mr. Prafulla Shirgaokar beyond the age of 70 years.	1,03,45,909	99.83	17,700	0.17	
2	Special	To approve the continuation of services of Mr. Shishir Shirgaokar beyond the age of 70 years.	1,25,07,709	99.85	18,700	0.15	
3	Special	To consider and approve acceptance of fixed deposits as per the provisions of Companies Act 2013	4,31,57,067	100	224	0.00	
4	Special	To approve borrowing including the amount already borrowed up to an amount Rs. 500 Crores (Rupees Five Hundred Crores) which is in excess of the aggregate of the paid up share capital and its free reserves and to create charge on the assets of the Company.	4,31,47,091	99.98	10,300	0.02	
5	Special	To approve creation of charge on the assets of the Company up to an amount Rs. 500 Crores (Rupees Five Hundred Crores) which is in excess of the aggregate of the paid up share capital and its free reserves of the Company.	4,31,47,091	99.98	10,300	0.02	

All the Resolutions stands passed under e-voting and poll with requisite majority.

X. Other Disclosures:

A. Transactions with Non-Executive Directors of Company during the year.

Name of the Directors	Commiss- ion Paid (Rs. in Lakh)	Sitting Fees Paid (Rs. in Lakh)	Consulta- tion Fees paid (Rs. in Lakh)	Payment against Cane Supplied (Rs. in Lakh)	Dividend Paid (Rs. in Lakh)	Interest Paid on Fixed Deposits (Rs. in Lakh)	No. of Shares held as on 31/03/2017
1. Mr. P V Shirgaokar	4.30	0.60		10.24	2.06	8.05	8,23,929
2. Mr. V. Balasubramanian	2.15	1.30	_	_	0.03	_	11,200
3. Mr. Shishir S Shirgaokar	2.15	0.60			0.96	2.88	3,82,255
4. Mr. M. G. Joshi	2.15	1.10	_	_	0.05	3.41	21,000
5. Dr. M. R. Desai	2.15	1.50	_	ı	0.17	_	69,608
6. Mr. D.B.Shah	2.15	0.90		0.86	0.08	_	30,000
7. Mr. Rakesh Kapoor	2.15	1.40		-	0.02	_	6,000
8. Mr. Sachin R. Shirgaokar	2.15	1.50	_	0.08	3.70	_	14,80,133
9. Mr. Sohan S. Shirgaokar	2.15	1.60	_	_	0.52	_	3,04,032
10. Mrs. Shilpa Kumar	2.15	0.20	_	_	0.38	_	1,52,600
11. Shri Deepak Ghaisas	2.15	1.30	_	_	0.01	_	5,000
12. Mr. Hari Y. Athawale	2.15	0.60	_	_	0.15	_	58,240

Disclosure of Related Party Transactions:

Note:- The transactions executed with the Non- executive Directors as well as the Related Parties referred above are not material transactions and do not conflict with the interest of the company.

A. Other Compliance.

- No penalty or strictures have been imposed on the Company by Stock Exchanges, SEBI or any Statutory Authority on any matter during last 3 years. However NSE had levied fine of Rs. 2000/-. towards late filing of Form –A under Clause 31 of the Listing Agreement during the year 2014-15.
- All the mandatory requirements of Chapter IV read with Schedule V of SEBI (Listing Obligations and Disclosure Requirements) Regulations, 2015 have been complied.
- The Compliance Reports of all laws applicable to the Company are periodically reviewed by the Board. Further all the quarterly / half yearly / yearly results, compliance reports and returns are filed with stock exchanges within the prescribed time.
- The Securities of companies are listed on BSE & NSE. Company confirms that it has paid the annual listing fees for the year 2016-17.

C. Disclosure of Related Party Transactions:

All related party transactions have been entered into in the ordinary course of business and were placed periodically before the Audit Committee and the Board. All transactions with the related parties are at an arm's length basis and in the ordinary course of business. All the transactions with the related parties are not material in nature. The policy on related party transactions is placed on the web site of the company which can be viewed through

http://web.ugarsugar.com/Investor Relations/Corporate Announcements.asp?child=3&parent=7

D. Disclosure of Accounting Treatment:

All Accounting Standards mandatorily required have been followed in preparation of financial statements and no deviation has been made in following the same.

E. Risk Management:

Business Risk Evaluation and Management is an ongoing process within the Organization. The Company has a risk management framework to identify, monitor and minimize risks as also identify business opportunities.

The Company has in place mechanism to inform the Board Members about the Risk Assessment and Minimization procedures and periodical reviews, to ensure that risk is controlled. Company has formed a committee named as "Risk Management Committee" and the Policy on Risk Management is placed on the web site of the Company.

The objectives and scope of the Risk Management Committee broadly comprises:

- Oversight of risk management performed by the executive management;
- Reviewing the Risk Management policy and framework in line with local legal requirements and SEBI guidelines;
- Reviewing risks and evaluate treatment including initiating mitigation actions and ownership as per a pre-defined cycle;
- Defining framework for identification, assessment, monitoring, mitigation and reporting of risks.

♦ Within its overall scope as aforesaid, the Committee shall review risks trends, exposure, and potential impact analysis and mitigation plan.

The composition of the committee is as under-

Niraj S. Shirgaokar - Member
Chandan S. Shirgaokar - Member
N. C. Maiti - Member
B. N. Akiwate - Member

B.G. Kulkarni - Co-ordinator.

F. Subsidiary Companies:

There are no subsidiary Companies as on 31st March, 2017.

XI. Means of Communication:

Company is publishing quarterly un-audited financial results notice and advertisements in the Economic Times, Indian Express and/or Business line in English, Maharashtra Times and/or Kesari in Marathi, regularly. Additionally the results and other important information are also periodically updated on the Company's Website, viz. www.ugarsugar.com

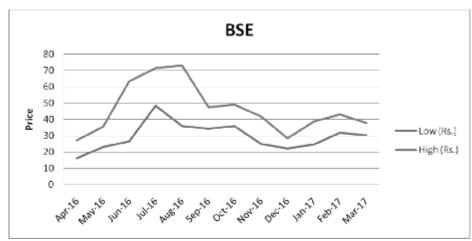
Company has not issued any news releases nor given any presentation to institutional investors or the analysts.

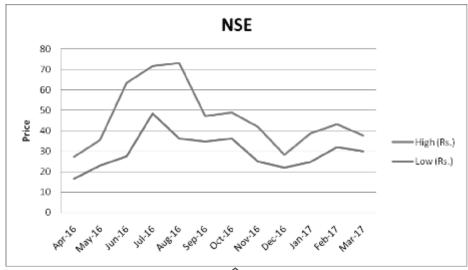
XII. General Shareholders Information:

i.	AGM Date, Time and Venue	25 th September, 2017 at 11:00 a.m. at Deccan Manufacturers Associations, Madhav Nagar Road, Sangli - 416 416
ii.	Financial Calendar 2017-18	Probable Dates:
	First quarterly un-audited results	Before 15 th of August, 2017
	Second quarterly un-audited results	Before 15 th of November, 2017
	Third quarterly un-audited results	Before 15 th February, 2018
	Fourth & Final quarterly audited results	Before end of May, 2018
iii.	Book Closure Date	18 th September, 2017 to 25 th September, 2017
iv.	Dividend payment date	On or after 30 th September, 2017
V.	Listing on Stock Exchange.	Bombay Stock Exchange Ltd.(BSE), National Stock Exchange of India Ltd. (NSE)
vi.	Stock Code:	530363, UGARSUGAR-EQ
	Dematerialization ISIN No.	INE-071E01023.
vii.	Payment of Listing Fees	Annual listing fee for the year 2016-17 has been paid by the Company to BSE and NSE.
viii.	Payment of Depository Fees	Annual Custody / Issuer fee for the year 2016-17 has been paid by the Company to NSDL and CDSL.

ix. Market Price Data High/ Low during each month of Financial Year 2016-17 at BSE & NSE

	NSE			BSE	_
Months	High (Rs.)	Low (Rs.)	Months	High (Rs.)	Low (Rs.)
April,2016	27.2	16.6	April,2016	27.2	16.3
May, 2016	35.45	23.05	May, 2016	35.5	23.2
June, 2016	63.4	27.5	June, 2016	63.5	26.65
July, 2016	71.65	48.35	July, 2016	71.65	48.45
August, 2016	73.2	36.1	August, 2016	73.1	36.1
September, 2016	47.3	34.6	September, 2016	47.35	34.5
October, 2016	48.85	36.10	October, 2016	48.95	36
November, 2016	41.95	25.15	November, 2016	41.9	25.15
December, 2016	28.2	22.0	December, 2016	28.35	22.15
January, 2017	38.65	24.8	January, 2017	38.75	24.8
February, 2017	43.10	31.95	February, 2017	43	32
March, 2017	37.6	30.05	March, 2017	37.7	30.2





Although the company is listed, our scrip is not included in the index hence there cannot be comparison of Performance on broad-based indices such as BSE Sensex, CRISIL index etc.

x. Share Transfer System:

Share Transfers are registered and returned within a period of 15 days from the date of receipt, if the documents are clear in all respect through Company's Registrar & Transfer Agent M/s. Bigshare Services Pvt. Ltd., Mumbai. Share transfers are approved by Share Transfer Committee consisting of Managing Director and Company Secretary, fortnightly based upon the number of transfer applications received from Registrar & Share Transfers Agents.

Xi. Distribution of Shareholding as on 31st March, 2017

No. of equity shares held	No. of Folios / Shareholders	No. of Shares held	% of Share holding
Upto 5,000	29763	2,83,65,127	25.21
5,001 to 10,000	1646	1,20,50,508	10.71
10,001 to 20,000	658	91,67,171	8.15
20,001 to 30,000	158	39,58,619	3.52
30,001 to 40,000	39	13,58,811	1.21
40,001 to 50,000	34	1528517	1.36
50,001 to 1,00,000	59	41,74,329	3.71
More than 1,00,000	54	5,18,96,918	46.13
Total	32,411	11,25,00,000	100

xii. Shareholding Pattern as on 31st March, 2017.

Category	No. of Share held	% of Total Share holding
Promoter Group	5,05,70,841	44.95
Banks, Financial Institutions, Insurance Companies,	4,580	0.00
Foreign Financial Institutions	0	0.00
Indian Public	5,77,54,481	51.34
Other (incl. N. R. I., Private Corporate Bodies and Trust, Clearing Member)	41,70,098	3.71
G. D. R. / A. D. R.	0	0.00
Total	11,25,00,000	100.00

xiii. Other Information:

<u>Dematerialization of shares</u>	Nearly 80.88% of total equity share capital (9,09,92,863 eq. shares) is held in dematerialized form with NSDL and CDSL as on 31st March, 2017.
Registrar and Share Transfer Agent:	Bigshare Services Pvt. Limited. 1st Floor, Bharat Tin Works Building, Opp. Vasant Oasis, Makwana Road, Marol, Andheri East, MUMBAI – 400 059. (MAH) Ph. No. 022-62638200, Fax No. 022-62638299
Plant Locations: Sugar, Distillery, Co-Generation & 100% EOU (Sugar Ship):	Ugar Khurd – 591 316. Tal. Athani Dist. Belgaum, Karnataka.
Jewargi Unit –Sugar & Co-generation:	Malli, Taluka – Jewargi, Dist- Gulbarga, Karnataka.
Address for correspondence Registered Office:	The Ugar Sugar Works Limited. Mahaveernagar (Wakharbhag), Sangli 416416, Maharashtra State. Ph. No. 0233-2623717 Fax: 2623617 Email: usw.sangli@ugarsugar.com
Factory (Administrative Office)	The Ugar Sugar Works Limited. Ugarkhurd – 591 316. Tal. Athani, Dist. Belgaum, Karnataka State. Ph. No. 08339-274000 Fax: 272232 Email: helpdesk@ugarsugar.com Company Website: www.ugarsugar.com

As per report attached For M/s. P. G. Bhagwat Chartered Accountants Firm Registration No.101118W

> Nikhil M. Shevade (Partner) Memb. No. 217379

Niraj S. Shirgaokar Managing Director (DIN: : 00254525)

B. G. Kulkarni GM Corp. Affairs & Company Secretary (FCS-2805) Chandan S. Shirgaokar Managing Director (DIN: 00208200)

> R. V. Desurkar GM- Finance (ACA-23771)

Place: Ugar Khurd Date: 29-05-2017

XII. CEO/CFO Certificate:

To the Board of Directors of The Ugar Sugar Works Ltd.,

We, Mr. Niraj S. Shirgaokar and Mr. Chandan S. Shirgaokar, Managing Directors and R. V. Desurkar, General Manager Finance (CFO) of The Ugar Sugar Works Ltd. (As required under Regulation 17(8) of SEBI (Listing Obligation and Disclosure Requirements) Regulations, 2015), to the best of our knowledge and belief, hereby certify that:

- (A) We have reviewed the Financial Statements and the Cash flow Statement for the year and that to the best of our knowledge and belief;
 - i) these statements do not contain any materially untrue statement or omit any material fact or contain any statement that may be misleading,
 - ii) These statements together present a true and fair view of the Company's affairs and are in compliance with existing accounting standards, applicable laws and regulations.
- (B) There are to the best of our knowledge and belief, no transactions entered into by the Company during the year which are fraudulent, illegal or in violation of the Company's code of conduct.
- (C) We accept responsibility for establishing and maintaining internal controls for financial reporting and that we have evaluated the effectiveness of the internal control systems of the Company pertaining to financial reporting and we have disclosed to the auditors and the audit committee, deficiencies in the design or operation of such internal controls, if any, of which we are aware and the steps we have taken or proposed to take to rectify these deficiencies.
- (D) We have indicated to the auditors and the Audit committee:
 - 1. Significant changes in internal control over financial reporting during the year;
 - 2. Significant changes in accounting policies during the year and that the same have been disclosed in the notes to the financial statements; and
 - 3. Instances of significant fraud of which we have become aware and the involvement therein, if any, of the management or an employee having a significant role in the Company's internal control system over financial reporting.

Niraj S. Shirgaokar Managing Director (DIN: 00254525) Chandan S. Shirgaokar Managing Director (DIN: 00208200) R. V. Desurkar General Manager Finance (ACA-23771)

Place: Ugar Khurd Date: 29-05-2017

DECLARATION ON COMPLIANCE OF THE COMPANY'S CODE OF CONDUCT

To.

The Ugar Sugar Works Limited,

The Company has framed a specific Code of Conduct for the members of the Board of Directors and the Senior Management Personnel of the Company pursuant in Regulation and 34(3) of Security Exchange Board Of India (Listing Obligations and Disclosure Requirements) Regulation, 2015 to further strengthen corporate governance practice in the Company.

All the members of the Board and Senior Management Personnel of the Company have affirmed due observance of the said Code of Conduct in so far as it is applicable to them and there is no non compliance thereof during the year ended 31st March, 2017.

Place: Ugar Khurd Date: 29-05-2017 Niraj S. Shirgaokar Managing Director (DIN: 00254525) Chandan S. Shirgaokar Managing Director (DIN: 00208200)

CERTIFICATE FROM AUDITORS REGARDING COMPLIANCE OF CONDITIONS OF CORPORATE GOVERNANCE

To The Shareholders of The Ugar Sugar Works Limited

We have examined the compliance of conditions of Corporate Governance by The Ugar Sugar Works Limited, for the year ended on 31st March, 2017, as stipulated in Regulation 17 to 27 and clause (b) to (i) of sub-regulation (2) of Regulation 46 of the Security Exchange Board Of India (Listing Obligations and Disclosure Requirements) Regulations, 2015 of the said Company with the recognised stock exchanges in India.

The compliance of conditions of Corporate Governance is the responsibility of Company's management. Our examination was limited to procedures and implementation thereof, adopted by the Company for ensuring the compliance of the conditions of Corporate Governance. It is neither an audit nor an opinion on the financial statements of the Company.

In our opinion and to the best of our information and according to the explanations given to us, we certify that the Company has complied with the conditions of Corporate Governance as stipulated in the above-mentioned Listing Agreement.

We state that such compliance is neither an assurance as to future viability of the Company nor the efficiency or effectiveness with which the management has conducted the affairs of the Company.

For M/s. P. G. Bhagwat Chartered Accountants Firm Registration No.101118W

Place: Ugar Khurd Date: 29-05-2017

Nikhil M. Shevade (Partner) Memb. No. 217379

Independent Auditors' Report

To the members of

The Ugar Sugar Works Limited

Report on the Financial Statements

We have audited the accompanying financial statements of The Ugar Sugar Works Limited ("the Company"), which comprise the Balance Sheet as at 31st March, 2017, the Statement of Profit and Loss, the Cash Flow Statement for the year then ended, and a summary of the significant accounting policies and other explanatory information.

Management's Responsibility for the Financial Statements

The Company's Board of Directors is responsible for the matters stated in Section 134(5) of the Companies Act, 2013 ("the Act") with respect to the preparation of these financial statements that give a true and fair view of the financial position, financial performance and cash flows of the Company in accordance with the accounting principles generally accepted in India, including the Accounting Standards specified under Section 133 of the Act, read with Rule 7 of the Companies (Accounts) Rules, 2014. This responsibility also includes maintenance of adequate accounting records in accordance with the provisions of the Act for safeguarding the assets of the Company and for preventing and detecting frauds and other irregularities; selection and application of appropriate accounting policies; making judgments and estimates that are reasonable and prudent; and design, implementation and maintenance of adequate internal financial controls, that were operating effectively for ensuring the accuracy and completeness of the accounting records, relevant to the preparation and presentation of the financial statements that give a true and fair view and are free from material misstatement, whether due to fraud or error.

Auditors' Responsibility

Our responsibility is to express an opinion on these financial statements based on our audit.

We have taken into account the provisions of the Act, the accounting and auditing standards and matters which are required to be included in the audit report under the provisions of the Act and the Rules made there under.

We conducted our audit in accordance with the Standards on Auditing specified under Section 143(10) of the Act. Those Standards require that we comply with ethical requirements and plan and perform the audit to obtain reasonable assurance about whether the financial statements are free from material misstatement.

An audit involves performing procedures to obtain audit evidence about the amounts and the disclosures in the financial statements. The procedures selected depend on the auditor's judgment, including the assessment of the risks of material misstatement of the financial statements, whether due to fraud or error. In making those risk assessments, the auditor considers internal financial control relevant to the Company's preparation of the financial statements that give a true and fair view in order to design audit procedures that are appropriate in the circumstances, but not for the purpose of expressing an opinion on whether the Company has in place an adequate internal financial controls system over financial reporting and the operating effectiveness of such controls. An audit also includes evaluating the appropriateness of the accounting policies used and the reasonableness of the accounting estimates made by the Company's Directors, as well as evaluating the overall presentation of the financial statements.

We believe that the audit evidence we have obtained is sufficient and appropriate to provide a basis for our audit opinion on the financial statements.

Opinion

In our opinion and to the best of our information and according to the explanations given to us, the aforesaid financial statements give the information required by the Act in the manner so required and give a true and fair view

in conformity with the accounting principles generally accepted in India, of the state of affairs of the Company as at March 31,2017, and its Profit and its Cash Flow for the year ended on that date.

Report on Other Legal and Regulatory Requirements

- 1. As required by the Companies (Auditor's Report) Order, 2016 ("the Order"), as amended, issued by the Central Government of India in terms of sub-section (11) of section 143 of the Act, we give in the "Annexure A" a statement on the matters specified in paragraphs 3 and 4 of the Order.
- 2. As required by Section 143(3) of the Act, we report that:
 - a) We have sought and obtained all the information and explanations which to the best of our knowledge and belief were necessary for the purposes of our audit.
 - b) In our opinion, proper books of account as required by law have been kept by the Company so far as it appears from our examination of those books.
 - c) The Balance Sheet, the Statement of Profit and Loss, and the Cash Flow Statement dealt with by this Report are in agreement with the books of account.
 - d) In our opinion, the aforesaid financial statements comply with the Accounting Standards specified under Section 133 of the Act, read with Rule 7 of the Companies (Accounts) Rules, 2014.
 - e) On the basis of the written representations received from the directors as on 31st March, 2017 taken on record by the Board of Directors, none of the directors is disqualified as on 31st March, 2017 from being appointed as a director in terms of Section 164 (2) of the Act.
 - f) With respect to the adequacy of the internal financial controls over financial reporting of the Company and the operating effectiveness of such controls, refer to our separate Report in "Annexure B".
 - g) With respect to the other matters to be included in the Auditor's Report in accordance with Rule 11 of the Companies (Audit and Auditors) Rules, 2014, in our opinion and to the best of our information and according to the explanations given to us:
 - i. The Company has disclosed the impact of pending litigations on its financial position in its financial statements Refer Note D-1 to the financial statements;
 - ii. The Company did not have any long-term contracts including derivative contracts for which there were any material foreseeable losses.
 - iii. There has been no delay in transferring amounts, required to be transferred, to the Investor Education and Protection Fund by the Company.
 - iv. The Company has provided requisite disclosures in its financial statements as to holdings as well as dealings in Specified Bank Notes during the period from 08-11-2016 to 30-12-2016 and these are in accordance with the books of accounts maintained by the Company.

For **M/s P. G. Bhagwat** Chartered Accountants, Firm Registration No. 101118W

Nikhil M. Shevade Partner Membership No. 217379

Place: Ugar Khurd Date: 29-05-2017

"Annexure A" to the Independent Auditors' Report

(Referred to in paragraph 1 of our 'Report on Other Legal & Regulatory Requirement' of even date)

- (I) (a) The Company has maintained proper records showing full particulars including quantitative details and situation of fixed assets.
 - (b) A major portion of the Fixed Assets have been physically verified by the management in a phased manner, designed to cover all the items over a period of three years, which in our opinion, is reasonable having regard to the size of the company and nature of its business. Pursuant to the program, a portion of the fixed asset has been physically verified by the management during the year and no material discrepancies between the book records and the physical fixed assets have been noticed.
 - (c) The title deeds of immovable properties are held in the name of the Company.
- (ii) (a) The management has conducted the physical verification of inventory at reasonable intervals.
 - (b) The discrepancies noticed on physical verification of the inventory as compared to books records which have been properly dealt with in the books of account were not material.
- (iii) The Company has not granted any loans, secured or unsecured to companies, firms, Limited Liability partnerships or other parties covered in the Register maintained under section 189 of the Act. Accordingly, the provisions of clause 3 (iii) (a) to (c) of the Order are not applicable to the Company and hence not commented upon.
- (iv) In our opinion and according to the information and explanations given to us, the Company has complied with the provisions of section 185 and I86 of the Companies Act, 2013, in respect of loans, investments, guarantees, and security.
- (v) According to information and explanation given to us, the Company has not accepted any deposits from public. Accordingly the reporting under Clause 3(v) of the Companies (Auditor's Report) Order, 2016, is not applicable. However, 2 (Two) public depositors have not claimed their deposits after maturity as on 31st March 2017 and the amount outstanding as on that date was Rs.2.92 Lakh. These amounts are lying with the company as there is litigation amongst the heirs about the true ownership of the deposits. As informed to us they will be paid as soon as the court order is received.
- (vi) We have broadly reviewed the books of accounts relating to materials, labour and other items of cost, maintained by the Company pursuant to the rules made by the Central Government for maintenance of cost records under section 148(1) of the Companies Act ,2013 and we are of the opinion that prima facie the prescribed accounts and records have been made and maintained. We have, however, not made a detailed examination of records with a view to determine whether they are accurate and complete.
- (vii) (a) The Company is generally regular in depositing with appropriate authorities undisputed statutory dues including Provident Fund, Investor Education and Protection Fund, Income Tax, Sales Tax, Cane Purchase Tax, Wealth Tax, Custom Duty, Service Tax, Excise Duty, Cess and other statutory dues applicable to it. There are no arrears of outstanding dues as on the last day of the financial year for a period of six months from the date they become payable.
- (vii) (b) According to the information and explanation given to us, there are no dues of Income tax, Sales tax, Service tax, Custom duty, Excise Duty and Cess, which have not been deposited on account of any dispute other than those mentioned below:

Nature of Dues	Name of Statute	Period to which the amount relates	Amount Rs. Lakh	Forum where dispute is pending
Central Excise	Central Excise Act	2006-07	14.61	CESTAT, Bangalore
Central Excise	Central Excise Act	2007-08	45.84	CESTAT, Bangalore
Central Excise	Central Excise Act	2008-09	15.36	CESTAT, Bangalore
Central Excise	Central Excise Act	2010-11	3.03	CESTAT, Bangalore
Central Excise	Central Excise Act	2008-2013	151.34	CESTAT, Bangalore
Central Excise	Central Excise Act	2012-13	26.65	Asst. Commissioner of Central Excise, Belgavi
Central Excise	Central Excise Act	2010-2012	4.92	Commissioner of Central Excise, (Appeals), Mysore
Central Excise	Central Excise Act	2014	16.38	Commissioner of Central Excise, (Appeals), Mysore
Central Excise	Central Excise Act	2014-2015	19.14	Commissioner of Central Excise, (Appeals), Mysore
Central Excise	Central Excise Act	2015	159.07	Commissioner of Central Excise, (Appeals), Mysore
Central Excise	Central Excise Act	2015	0.96	Commissioner of Central Excise, (Appeals), Mysore
Central Excise	Central Excise Act	2015	0.50	Commissioner of Central Excise, (Appeals), Mysore
Income Tax	Income Tax Act, 1961	AY 2011-12	15.74	Commissioner of Income Tax (Appeals), Kolhapur
Income Tax	Income Tax Act, 1961	AY 2012-13	17.45	Commissioner of Income Tax (Appeals), Kolhapur
Income Tax	Income Tax Act, 1961	AY 2012-13	189.53	Commissioner of Income Tax (Appeals), Kolhapur
Income Tax	Income Tax Act, 1961	AY 2013-14	16.93	Commissioner of Income Tax (Appeals), Kolhapur
Income Tax	Income Tax Act, 1961	AY 2014-15	14.42	Commissioner of Income Tax (Appeals), Kolhapur
Income Tax	Income Tax Act, 1961	AY 2014-15	9.27	Commissioner of Income Tax (Appeals), Kolhapur
Commercial Tax	Karnataka Tax on Entry of Goods Act, 1979	FY 2011-12	20.14	Commissioner of Commercial Taxes (Appeals), Belgaum

⁽viii) In our opinion and according to the information and explanations given to us, the Company has not defaulted in the repayment of dues to financial institutions or Government. The Company has not issued any debentures.

⁽ix) Based upon the audit procedures performed and the information and explanations given by the management, the Company has not raised moneys by way of initial public offer or further public offer including debt instruments and term Loans. Accordingly, the provisions of clause 3 (ix) of the Order are not applicable to the Company and hence not commented upon.

The Ugar Sugar Works Limited

77th Annual Report: 31-03-2017

(x) Based upon the audit procedures performed and the information and explanations given by the management, we report that no fraud by the Company or on the Company by its officers or employees has been noticed or reported during the year.

- (xi) Based upon the audit procedures performed and the information and explanations given by the management, the managerial remuneration has been paid or provided in accordance with the requisite approvals mandated by the provisions of section 197 read with Schedule V to the Companies Act;
- (xii) In our opinion, the Company is not a Nidhi Company. Therefore, the provisions of clause 4 (xii) of the Order are not applicable to the Company.
- (xiii) In our opinion, all transactions with the related parties are in compliance with section 177 and 188 of Companies Act, 2013 and the details have been disclosed in the Financial Statements as required by the applicable accounting standards. However, monitoring and supervisory controls over related party transactions and arm's length price thereof need to be further strengthened.
- (xiv) Based upon the audit procedures performed and the information and explanations given by the management, the company has not made any preferential allotment or private placement of shares or fully or partly convertible debentures during the year under review. Accordingly, the provisions of clause 3 (xiv) of the Order are not applicable to the Company and hence not commented upon.
- (xv) Based upon the audit procedures performed and the information and explanations given by the management, the company has not entered into any non-cash transactions with directors or persons connected with him. Accordingly, the provisions of clause 3 (xv) of the Order are not applicable to the Company and hence not commented upon.
- (xvi) In our opinion, the company is not required to be registered under section 45 IA of the Reserve Bank of India Act, 1934 and accordingly, the provisions of clause 3 (xvi) of the Order are not applicable to the Company and hence not commented upon.

For **M/s P. G. Bhagwat** Chartered Accountants, Firm Registration No. 101118W

Place: Ugar Khurd Date: 29-05-2017 Nikhil M. Shevade Partner Membership No. 217379

"Annexure - B" to the Independant Auditors' Report

(Referred to in paragraph 2(f) of our 'Report on Other Legal & Regulatory Requirement' of even date)

Report on the Internal Financial Controls under Clause (i) of Sub-section 3 of Section 143 of the Companies Act, 2013 ("the Act")

We have audited the internal financial controls over financial reporting of The Ugar Sugar Works Limited ("the Company") as of 31st March 2017 in conjunction with our audit of the standalone financial statements of the Company for the year ended on that date.

Management's Responsibility for Internal Financial Controls

The Company's management is responsible for establishing and maintaining internal financial controls based on the internal control over financial reporting criteria established by the Company considering the essential components of internal control stated in the Guidance Note on Audit of Internal Financial Controls over Financial Reporting issued by the Institute of Chartered Accountants of India ('ICAI'). These responsibilities include the design, implementation and maintenance of adequate internal financial controls that were operating effectively for ensuring the orderly and efficient conduct of its business, including adherence to company's policies, the safeguarding of its assets, the prevention and detection of frauds and errors, the accuracy and completeness of the accounting records, and the timely preparation of reliable financial information, as required under the Companies Act, 2013.

Auditors' Responsibility

Our responsibility is to express an opinion on the Company's internal financial controls over financial reporting based on our audit. We conducted our audit in accordance with the Guidance Note on Audit of Internal Financial Controls over Financial Reporting (the "Guidance Note") and the Standards on Auditing, issued by ICAI and deemed to be prescribed under section 143(10) of the Companies Act, 2013, to the extent applicable to an audit of internal financial controls, both applicable to an audit of Internal Financial Controls and, both issued by the Institute of Chartered Accountants of India. Those Standards and the Guidance Note require that we comply with ethical requirements and plan and perform the audit to obtain reasonable assurance about whether adequate internal financial controls over financial reporting was established and maintained and if such controls operated effectively in all material respects.

Our audit involves performing procedures to obtain audit evidence about the adequacy of the internal financial controls system over financial reporting and their operating effectiveness. Our audit of internal financial controls over financial reporting included obtaining an understanding of internal financial controls over financial reporting, assessing the risk that a material weakness exists, and testing and evaluating the design and operating effectiveness of internal control based on the assessed risk. The procedures selected depend on the auditor's judgment, including the assessment of the risks of material misstatement of the financial statements, whether due to fraud or error.

We believe that the audit evidence we have obtained is sufficient and appropriate to provide a basis for our audit opinion on the Company's internal financial controls system over financial reporting.

Meaning of Internal Financial Controls over Financial Reporting

A company's internal financial control over financial reporting is a process designed to provide reasonable assurance regarding the reliability of financial reporting and the preparation of financial statements for external purposes in accordance with generally accepted accounting principles. A company's internal financial control over financial reporting includes those policies and procedures that (1) pertain to the maintenance of records that, in reasonable detail, accurately and fairly reflect the transactions and dispositions of the assets of the company; (2) provide

reasonable assurance that transactions are recorded as necessary to permit preparation of financial statements in accordance with generally accepted accounting principles, and that receipts and expenditures of the company are being made only in accordance with authorizations of management and directors of the company; and (3) provide reasonable assurance regarding prevention or timely detection of unauthorized acquisition, use, or disposition of the company's assets that could have a material effect on the financial statements.

Inherent Limitations of Internal Financial Controls Over Financial Reporting

Because of the inherent limitations of internal financial controls over financial reporting, including the possibility of collusion or improper management override of controls, material misstatements due to error or fraud may occur and not be detected. Also, projections of any evaluation of the internal financial controls over financial reporting to future periods are subject to the risk that the internal financial control over financial reporting may become inadequate because of changes in conditions, or that the degree of compliance with the policies or procedures may deteriorate.

Opinion Paragraph

In our opinion, the Company has, in all material respects, an adequate internal financial control system over financial reporting and such internal financial controls over financial reporting were operating effectively as at 31-03-2017, based on the internal control over financial reporting criteria established by the Company considering the essential components of internal control stated in the Guidance Note on Audit of Internal Financial Controls over Financial Reporting issued by the Institute of Chartered Accountants of India.

For **M/s P. G. Bhagwat**Chartered Accountants,
Firm Registration No. 101118W

Place: Ugar Khurd Date: 29-05-2017 Nikhil M. Shevade Partner Membership No. 217379

Balance Sheet as at 31-03-2017

Pa	rticu	lars		Ref. to Notes	As at 31 st N Rs. Lakh	March 2017 Rs. Lakh	As at 31 st March 2016 Rs. Lakh
ī.	EQ	IA YTIU	ND LIABILITIES				
	1.	-	nolders' Funds				
			nare Capital	A-1	1,125.00		1,125.00
			eserves & Surplus	A-2	10,302.83		7,960.15
			, , , , , , , , , , , , , , , , , , ,			11,427.83	
	2.	Non-cu	urrent Liabilities				
		a. Lo	ong Term Borrowings	A-3	4,968.91		9,016.10
		b. De	eferred Tax Liabilities (Net)	A-4	644.88		1,082.82
		c. Lo	ong Term Provisions	A-5	1,668.25		1,338.51
						7,282.04	11,437.43
	3.	Curren	it Liabilities				
		a. Sł	nort Term Borrowings	A-6	27,460.12		15,622.09
		b. Tr	ade Payables	A-7	835.26		17,872.03
		c. Of	ther Current Liabilities	A-8	14,408.23		20,945.29
		d. Sł	nort Term Provisions	A-9	381.46		985.46
						43,085.07	55,424.87
			Total Equity & Liab	oilities		61,794.94	75,947.45
II.	AS	SETS					
	1.	Non-cu	urrent Assets				
		a. Fi	xed Assets				
		i.	Tangible Assets	A-10	16,379.02		15,758.47
		ii.	Intangible Assets	A-10	0.72		1.45
		iii.	Capital Work-in-progress		371.99		307.02
					16,751.73		16,066.94
		b. No	on-current Investments	A-11	649.43		647.21
		c. Lo	ong Term Loans & Advances	A-12	573.73		507.46
		d. Of	ther Non-current Assets	A-13	91.24		38.63
	0	0	1. A 1 .			18,066.13	17,260.24
	2.		t Assets	A 44	40.004.50		44.047.00
			ventories	A-14	40,204.56		41,947.88
			ade Receivables	A-15	1,065.29		14,251.81
			ash & Bank Balances	A-16	1,524.25		744.33
			nort Term Loans & Advances	A-17	789.70		1,395.93
		e. Of	ther Current Assets	A-18	145.01	40 700 04	347.26
			Ta4a! A 4-			43,728.81	58,687.21
			Total Assets			61,794.94	<u>75,947.45</u>

Signed pursuant to the provision of section 134 of the Companies Act, 2013, in authentication of this Balance Sheet and Notes referred to therein

As per our report of even date For M/s P. G. Bhagwat

Chartered Accountants Firm Regn. No. 101118W

Nikhil M. Shevade Partner Membership No. 217379 Niraj S. Shirgaokar MD (DIN-00254525)

> R. V. Desurkar **GM** Finance

Chandan S. Shirgaokar MD (DIN-00208200)

B. G. Kulkarni GM-Corp. Aff. & Co. Sec. (FCS-2805)

Place: Ugar Khurd Date: 29-05-2017 (ACA-23771)

Statement of Profit & Loss for the year ended 31-03-2017

Particulars		Ref. to Notes	Financial Y Rs. Lakh	ear 2016-17 Rs. Lakh	Financial Year 2015-16 Rs. Lakh
Ī.	Revenue from Operations				
	Sales	B-19	75,222.16		102,518.87
	Other Operating Income	B-19	99.40		1,343.21
			75,321.56		103,862.08
	Less: Excise Duty		16,785.05		20,131.86
	•			58,536.51	83,730.22
II.	Other Income	B-20		845.29	882.70
III.	Total Revenue (I+II)			59,381.80	84,612.92
IV.	Expenses				
	a. Cost of Material Consumed				
	i. Raw Material	B-21	34,044.16		59,103.20
	ii. Stores, Spares, Chemicals & Others		2,408.22		3,388.36
				36,452.38	62,491.56
	b. Other Manufacturing Expenses	B-22		2,503.18	2,389.70
	c. Purchase of Stock-in-Trade	B-23		2,714.29	2,599.30
	d. Changes in Inventories of Finished Goods				
	Work-in-progress and Stock-in-Trade	B-24		1,714.12	1,765.99
	e. Employee Benefit Expense	B-25		6,812.48	6,766.21
	f. Finance Costs	B-26		3,039.59	2,873.75
	g. Depreciation & Amortisation Expense	A-10	4 407 00		4.507.00
	i. Depreciation		1,467.66		1,567.26
	ii. Amortisation		0.73	4 400 00	0.72
	h Other Evnence	B-27		1,468.39 2,249.88	1,567.98 2,673.76
	h. Other Expenses Total Expenses (IV)	D-2 <i>1</i>		56,954.31	83,128.25
	. ,				
V.	Profit before exceptional Items and Tax (III - IV))		2,427.49	1,484.67
VI.	Exceptional Items				
VII.	Profit before Tax (V - VI)			2,427.49	1,484.67
VIII.	Tax Expense		070.00		220.00
	a. Current Tax		670.00		330.00
	b. MAT Credit Entitlement		(147.25)		24.20
	b. Deferred Tax	/o	(437.94)		
	c. Short/(Excess) Adjustments for earlier yea	1/5		84.81	<u>2.19</u> 356.39
IX.	Profit for the period after Tax (VII - VIII)			2,342.68	<u> </u>
X.	Basic & Diluted Earnings per Equity Share of R	0 1		2,342.00	1,120.20
Λ.	(Refer Note No. D-5)	. ∪ . I		2.08	1.00
	(ולפופו וזטנפ וזט. ב-ט)			2.00	1.00

Signed pursuant to the provisions of section 134 of the Companies Act, 2013, in authentication of this Statement of Profit & Loss and Notes referred to therein

As per our report of even date For M/s P. G. Bhagwat

Chartered Accountants Firm Regn. No. 101118W

Nikhil M. Shevade

Partner Membership No. 217379

Place: Ugar Khurd

Date: 29-05-2017

Niraj S. Shirgaokar MD (DIN-00254525)

> R. V. Desurkar **GM** Finance (ACA-23771)

Chandan S. Shirgaokar MD (DIN-00208200)

B. G. Kulkarni GM-Corp. Aff. & Co. Sec. (FCS-2805)

Cash Flow Statement for the year ended 31-03-2017

Particulars	Financial ye Rs. Lakh	ear 2016-17 Rs. Lakh	Financial year 2015-16 Rs. Lakh
Cash Flow from Operating Activities			
Net Profit before tax and extra-ordinary items		2,427.49	1,484.67
Adjustments for:			
Depreciation & Amortisation	1,468.39		1,567.98
Assets Written Off	28.81		0.19
Profit on sale of assets	(8.49)		(5.23)
Exces Provision for Impairment Loss	(99.03)		_
Loss on sale of investments	_		7.38
Finance Charges	3,039.59		2,873.75
Investment Income	(15.75)		(170.84)
		4,413.52	4,273.23
Operating Profit before working capital changes		6,841.01	5,757.90
Decrease / (Increase) in Trade & Other Receivables	14,533.44		(12,819.21)
Decrease / (Increase) in Inventories	1,743.32		260.89
Increase / (Decrease) in Trade & Others Payables	(22,955.00)		3,050.76
		(6,678.24)	(9,507.56)
Cash generated from operations		162.77	
Direct Taxes		(1,084.76)	(98.87)
Cash Flow before extra-ordinary items		(921.99)	(3,848.53)
Extra-ordinary items			<u> </u>
NET CASH FROM OPERATING ACTIVITIES		(921.99)	(3,848.53)
Cash Flow from Investing Activities			
Purchase of Fixed Assets		(2,074.84)	(522.52)
Proceeds from Sale of Fixed Assets		8.50	5.51
(Purchase) / Sale of Investments		(2.22)	3.48
Interest & Dividend Received		76.09	141.40
NET CASH FROM INVESTING ACTIVITIES		(1,992.47)	(372.13)
Cash Flow from Financing Activities			
Interest Paid		(3,097.36)	(2,828.26)
(Repayment of) / Proceeds from Borrowings		7,451.55	
Dividend paid		(338.51)	
NET CASH FROM FINANCING ACTIVITY		4,015.68	
Net Increase / (Decrease) in Cash & Cash Equivalents		1,101.22	(390.54)
Opening Cash & Cash Equivalents		355.29	
Closing Cash & Cash Equivalents		1,456.51	

As per our report of even date For **M/s P. G. Bhagwat** Chartered Accountants

Firm Regn. No. 101118W

Nikhil M. Shevade Partner Membership No. 217379 Niraj S. Shirgaokar MD (DIN-00254525)

> R. V. Desurkar GM Finance (ACA-23771)

Chandan S. Shirgaokar MD (DIN-00208200)

B. G. Kulkarni GM-Corp. Aff. & Co. Sec. (FCS-2805)

Place: Ugar Khurd Date: 29-05-2017

As at 31-0		3-2017	As at 31-03-2016	
Partici	Particulars Rs. Lakh		Rs. Lakh	Rs. Lakh
Note A - 1: SHARE CAPITAL				
1 Au	uthorised:			
	20,00,00,000 Equity Shares of Re. 1 each		2,000.00	2,000.00
2 ls	sued, Subscribed, Called up & Paid up			
	11,25,00,000 Equity Shares of Re. 1 each		1,125.00	1,125.00
3 R	econciliation of No. of Shares			
i.	No. of Shares at the beginning of the Accounting Year	r	112,500,000	112,500,000
ii.	Add: Increase in No. of Shares due to Rights issue		_	_
iii.	Add: Increase in No. of Shares due to Bonus issue		<u></u>	<u> </u>
			112,500,000	112,500,000
iv.	Less: Decrease in No. of shares		_	_
V.	No. of Shares at the end of the Accounting Year		112,500,000	112,500,000

- The Company has only one class of equity shares of face value of Re. 1. Each holder of equity share is entitled to one vote per share. Dividend recommended by the Board is subject to approval of the shareholders in the ensuing Annual General Meeting.
- In the event of liquidation of the Company, the holders of equity shares will be entitled to receive remaining assets of the Company, after distribution of all preferential amounts. The distribution will be in the proportion of number of equity shares held by the shareholders.
- The Directors have recommended dividend of Re. 0.20 per share of Re. 1 (20%) for FY 2016-17. [Previous Year - Re. 0.25 per share of Re. 1 (25%). The dividend recommended by the Directors is subject to approval at the ensuing Annual General Meeting of the Company and hence it is not recognised as a liability.
- Particulars of Shareholders having shareholding of 5% or more 5

As per last Balance Sheet

Name		No. of Shares	No. of Shares
1 S.B. Reshellers Pvt. Ltd.		19,491,514	16,585,419
Note A - 2: RESERVES & SURPLUS			
1 General Reserve			
As per last Balance Sheet	8,351.32		8,632.57
Less: Provision for proposed dividend			(281.25)
		8,351.32	8,351.32
2 Securities Premium			

1,575.00

1,575.00

Particu	lars	As at 31-03-2017 Rs. Lakh Rs. Lakh		As at 31-03-2016 Rs. Lakh
Note A	· 2: RESERVES & SURPLUS			
3 Pro	ofit & Loss Account			
a.	As per last Balance Sheet	(1,966.17)		(3,037.19)
b.	Profit / (Loss) carried from Profit & Loss Account	2,342.68		1,128.28
C.	Less: Appropriations			
	Corporate Dividend Tax			57.26
				<u>57.26</u>
d.	Balance of Profit after appropriation [b - c]	2,342.68		1,071.02
e.	Balance of Profit / (Loss) carried forward [a + d]		376.51	(1,966.17)_
			10,302.83	7,960.15
	3: LONG TERM BORROWINGS			
	m Loans from Banks			
	cured	4 470 00		0.000.00
i.	Central Bank of India - Expansion	1,470.00		2,000.00
	Obtained for expansion of crushing capacity of sugar			
	plant at Ugar. The rate of interest is presently 1 year			
	MCLR + 2.95%. The loan is secured by hypothecation			
	of the said Machinery. The loan is repayable in			
	quarterly instalments of Rs. 120.54 lakh. The last			
	instalment is due in June 2020.			
ii.	Central Bank of India - Under SEFASU 2014	2,132.00		3,200.00
	Obtained under "Scheme for Extending Financial			3,200.00
	Assistance to Sugar Undertakings - 2014" [SEFASU-			
	2014] for payment of cane dues relating to FRP fixed			
	by the Central Government. The loan is secured by 1st			
	pari passu charge on all assets at Ugar and at Jewargi.			
	The rate of interest is 1 year MCLR + 3.5% p.a. Interest			
	on loan subvented upto 12% p.a. by the Government			
	to the Bank. The loan is repayable in 36 monthly			
	instalments of Rs. 88.89 lakh each. The last instalment			
	is due in March 2019.			
iii.	Bank of Baroda - Under SEFASU 2014	922.00		1,383.00
	Obtained under "Scheme for Extending Financial			
	Assistance to Sugar Undertakings - 2014" [SEFASU-			
	2014] for payment of cane dues relating to FRP fixed			
	by the Central Government. The loan is secured by 1st			
	pari passu charge on all assets at Ugar and at Jewargi.			
	The rate of interest is 12% p.a. (fixed). Interest on loan			
	subvented upto 12% p.a. by the Government to the			
	Bank.The loan is repayable in 12 quarterly			
	instalments of Rs. 115.25 lakh each. The last			
	instalment is due in March 2019.			

Particulars		ars	As at 31- Rs. Lakh	03-2017 Rs. Lakh	As at 31-03-2016 Rs. Lakh
Not	-Δ-1	3: LONG TERM BORROWINGS			
1	Terr	m Loans from Banks cured			
	iv.	Union Bank of India - Under SEFASU 2014 Obtained under "Scheme for Extending Financial Assistance to Sugar Undertakings - 2014" [SEFASU-2014] for payment of cane dues relating to FRP fixed by the Central Government. The loan is secured by 1st pari passu charge on all assets at Ugar and at Jewargi. The rate of interest is BR + 1.75% p.a. Interest on loan subvented upto 12% p.a. by the Government to the Bank. The loan is repayable in 36 monthly instalments of Rs. 23.78 lakh each. The last instalment is due in March 2019.			856.00
	V.	Central Bank of India - Soft Loan for Payment of FRP Obtained for payment of cane price arrears for the season 2014-15 relating to the Fair & Remunerative Price (FRP). The loan is secured by Extension of 1st pari passu charge on all assets at Ugar and at Jewargi. The rate of Interest is 1 year MCLR + 2.5% (Minimum 11%) per annum. Interest on loan is subvented by the Government at 10% to the Bank for a period of one year upto September 2016. The loan is repayable in 36 monthly instalments of Rs. 68.39 lakh each. The last instalment is due in September 2019.		}	2,462.00
	vi.	Bank of Baroda - Soft Loan for Payment of FRP Obtained for payment of cane price arrears for the season 2014-15 relating to the Fair & Remunerative Price (FRP). The loan is secured by 1st pari passu charge on the immovable properties by way of mortgage and fixed assets at Ugar and at Jewargi, by way of hypothecation. The rate of Interest is BR+1.10% (Minimum 11%) per annum. Interest on loan is subvented by the Government at 10% to the Bank for a period of one year upto September 2016. The loan is repayable in 36 monthly instalments of Rs. 30.06 lakh each. The last instalment is due in August 2019.			1,082.00

Pa	rticulars	As at 31-03 Rs. Lakh	As at 31-03-2016 Rs. Lakh	
No	te A - 3: LONG TERM BORROWINGS			
1	Term Loans from Banks			
	Secured	504.40		000.00
	vii. Union Bank of India - Soft Loan for Payment of FRP Obtained for payment of cane price arrears for the	524.16		629.00
	season 2014-15 relating to the Fair & Remunerative			
	Price (FRP). The loan is secured by Extension of 1st			
	pari passu charge on all assets at Ugar and at Jewargi.			
	The rate of Interest is BR+1% (Minimum 11%) per			
	annum. Interest on loan is subvented by the			
	Government to the Bank at 10% for a period of one year upto September 2016. The loan is repayable in			
	36 monthly instalments of Rs. 17.47 lakh each. The			
	last instalment is due in September 2019.			
		8,533.48		11,612.00
	Less: Current Maturities in respect of above loans	0.000.40		0.000.00
	disclosed separately under Current Liabilities	3,686.16	4,847.32	2,960.66 8,651.34
2	Term Loans from Others (Secured)		4,047.32	0,037.34
_	viii. Sugar Development Fund	364.76		607.93
	Obtained for Jewargi unit for setting up power project.			
	The rate of interest is 4% p. a. The loan is secured by			
	exclusive second charge on all movable and			
	immovable assets of the Company. The Loan is repayable in ten six monthly instalments of Rs. 121.59			
	lakh. The last instalment is due in June 2018.			
	Less: Current Maturities in respect of above loan			
	disclosed separately under Current Liabilities	243.17	121 50	243.17
	Long Term Borrowings		<u>121.59</u> 4,968.91	<u>364.76</u> 9,016.10
	Long Term Borrowings		4,000.01	3,070.70
3	There has been no continuing default as on the balance			
	sheet date in repayment of any of the above borrowings and			
	interest thereon.			
No	te A - 4: DEFERRED TAX LIABILITIES (NET)			
1	Deferred Tax Liabilities			
	On account of timing differences in -			
2	a. Depreciation Less: Deferred Tax Assets		1,991.27	1,786.80
2	On account of timing differences in -			
	a. Provision for doubtful debts & advances	114.41		98.58
	b. Disallowances under Income Tax Act	1,231.98		605.40
			1,346.39	703.98
	Total		644.88	1,082.82
	67>			
	-01			

Particulars	As at 31- Rs. Lakh	03-2017 Rs. Lakh	As at 31-03-2016 Rs. Lakh	
N. (A. 5 LONG TERM PROVIDING	NS. Lakii	NS. Lakii	No. Lakii	
Note A - 5: LONG TERM PROVISIONS 1 Provisions for Employee Benefits				
a. Provision for Gratuity		1,193.72	934.51	
b. Provision for Leave Salary		474.53	404.00	
5. Provision for Educe Salary		1,668.25	1,338.51	
Note A - 6: SHORT TERM BORROWINGS				
1 Secured				
a. Working Capital Loans - from Banks				
i. Cash Credit Hypothecation	3,367.39		659.54	
Cash credit hypothecation is secured by				
hypothecation of stock of stores & spares, sto	ck of			
molasses, stock in trade and book debts. The	cash			
credit is repayable on demand and carries rate	e of			
interest at 1 year MCLR + 1%.				
ii. Cash Credit Pledge	23,927.65		14,877.05	
Cash credit pledge is secured by pledge of sto				
of sugar. The cash credit is repayable on dem				
and carries rate of interest at 1 year MCLR + (to 1.15% / BR + 1.05%.).70	. 27.205.04	15 526 50	
10 1.15% / BR + 1.05%. 2 Unsecured		27,295.04	15,536.59	
Fixed Deposits (Other than Unclaimed)		165.08	85.50	
Fixed Deposits (Other trial official field) Fixed Deposits are unsecured and are accepted.	ed from	103.00	00.00	
shareholders and public for a period of one ye				
rate of interest for fixed deposits is 9.5% p.a. fo				
citizens and 9% p.a. for others. Fixed Deposit				
31-03-2017 represent deposits from Directors.				
		27,460.12	15,622.09	
3 There has been no continuing default as on the bal	ance			
sheet date in repayment of any of the above borrov	vings			
and interest thereon.				
Note A - 7: TRADE PAYABLES				
1 Creditors for Supplies		549.88	17,640.86	
2 Others		285.38	231.17	
		835.26	17,872.03	
Note A - 8: OTHER CURRENT LIABILITIES				
1 Current Maturities of Long Term Debts				
Secured				
a. From Banks	3,686.16		2,960.66	
b. Others	243.17	-	243.17	
		3,929.33	3,203.83	
2 Interest Accrued but not due on Borrowings		5.08	6.99	

Particulars		As at 31-0	3-2017	As at 31-03-2016	
Pai	rticui	iars	Rs. Lakh	Rs. Lakh	Rs. Lakt
Not	e A -	8: OTHER CURRENT LIABILITIES			
3	Inte	erest Accrued and due on Borrowings		19.43	75.29
4	Inve	estor Education & Protection Fund (Amounts to be credited to the said Fund, when due) Unpaid Dividend Unpaid Matured Deposits & Interest Accrued	25.39 2.92		<i>18.38</i> 3.18
		Olipaia Mataroa Doposito a Intercet / tooraca		28.31	21.56
5	Tra	de Deposits and Advances		54.95	75.60
6		editors for Machinery Supplies		89.52	17.89
7		yable to Banks for loans granted to Cane Growers			
		d H&T Contractors		5,288.74	12,338.32
8	Pro	ovision for Excise Duty on Finished Goods		2,755.43	3,125.61
9		tstanding Expenses		1,074.78	950.89
10	Sal	aries, Wages, Bonus & Commission payable		641.59	645.32
11	Αdν	vances from Customers		338.48	184.60
12	Am	ounts refundable to Cultivators & Contractors		19.64	21.03
13	Lar	nd Rent, Contractors' Retention, etc.		35.72	34.60
14	Cor	ntribution to employees' funds		66.00	70.58
15	Fre	eight		_	6.48
16	Pro	fession tax, etc. deducted from salary		18.72	18.04
17	Exc	cise, Service Tax, Sales Tax, etc.		28.69	52.80
18	Tax	deducted at source		13.68	20.41
19	Am	ounts payable to banks & other institutions		0.14	75.45
				14,408.23	20,945.29
Not	e A -	9: SHORT TERM PROVISIONS			
1	Pro	ovisions for Employee Benefits Provision for Gratuity	245.04		260.84
		Provision for Leave Salary	136.42		149.96
	0.11			381.46	410.80
2	Oth a.	ners Provision for Taxation Less: Deducted from Advance Payment of	2,364.00		1,694.00
		Taxes, as per contra	(2,364.00)		(1,457.85)
	h	Dravision for Drangood Dividend		-	236.15
	b. c.	Provision for Proposed Dividend Provision for Corporate Dividend Tax		-	281.25 57.26
				381.46	985.46

Note A - 10: Fixed Assets, Depreciation, Impairment & Amortisation

PARTICULARS	TANGIBLE ASSETS					INTANGIBLE ASSETS		
	Land	Buildings	Plant & Machinery	Furniture & Fixtures	Office Equipments	Vehicles	Total	Computer Software
	Rs. Lakh	Rs. Lakh	Rs. Lakh	Rs. Lakh	Rs. Lakh	Rs. Lakh	Rs. Lakh	Rs. Lakh
GROSS BLOCK								
Balance as on 01-04-2015	280.37	3,285.65	43,035.76	179.99	216.06	665.70	47,663.53	178.47
Additions during year 2015-16	153.13	6.25	176.14	4.99	7.85	0.00	348.36	2.17
Deletions during year 2015-16	_	(2.81)	_	_	-	(19.26)	(22.07)	_
Balance as on 31-03-2016	433.50	3,289.09	43,211.90	184.98	223.91	646.44	47,989.82	180.64
Additions during year 2016-17	_	224.94	1,759.62	8.29	7.60	17.55	2,018.00	_
Deletions during year 2016-17	_	_	(509.11)	_	_	(1.20)	(510.31)	_
Balance as on 31-03-2017	433.50	3,514.03	44,462.41	193.27	231.51	662.79	49,497.51	180.64
ACCUMULATED DEPRECIATION / AM	 ORTISATIOI	V						
Balance as on 01-04-2015	_	1,698.35	27,554.63	138.17	196.47	502.18	30,089.80	178.47
Adjustment on Deletion - 2015-16	_	(2.62)	_	_	_	(18.98)	(21.60)	_
For the year 2015-16	_	146.33	1,339.81	13.67	16.60	50.85	1,567.26	0.72
Balance as on 31-03-2016		1,842.06	28,894.44	151.84	213.07	534.05	31,635.46	179.19
Adjustment on Deletion - 2016-17	_	_	(480.29)	_	_	(1.20)	(481.49)	_
For the year 2016-17	_	115.37	1,296.41	9.40	10.60	35.88	1,467.66	0.73
Balance as on 31-03-2017	_	1,957.43	29,710.56	161.24	223.67	568.73	32,621.63	179.92
IMPAIRMENT LOSS								
Balance as on 01-04-2015	_	_	595.89	_	_	_	595.89	_
Change for the year 2015-16	_	_	_	_	_	_	_	_
Balance as on 31-03-2016			595.89			_	595.89	_
Change for the year 2016-17	_	_	(99.03)	_	_	_	(99.03)	_
Balance as on 31-03-2017	_		496.86			_	496.86	_
NET BLOCK								
As on 31-03-2016	433.50	1,447.03	13,721.57	33.14	10.84	112.39	15,758.47	1.45
As on 31-03-2017	433.50	1,556.60	14,254.99	32.03	7.84	94.06	16,379.02	0.72

Particulars			As at 31-0 Rs. Lakh	3-2017 Rs. Lakh	As at 31-03-2016 Rs. Lakh	
Not	[At	- 11: NON-CURRENT INVESTMENTS Cost, Fully Paid, Long Term] ade Investments				
	(Un a.	Investment in Equity Shares i. 0 (24,300) Equity Shares of Rs. 10 each of Ugar Consultancy Ltd. [Liquidated] ii. 1,096 (426) Equity Shares of Rs. 100 each of Ugar Theatres Pvt. Ltd. iii. 2,27,500 (2,27,500) Equity Shares of Rs. 10 each of Ugar Quality Packaging Pvt. Ltd.	3.91 22.75 26.66		2.43 1.28 22.75 26.46	
	b.	Investment in Preference Shares i. 10,00,000 (10,00,000) 8% Redeemable Cumulative Preference Shares of Rs. 10 each of Ugar Quality Packaging Pvt. Ltd. Non-Trade	100.00	126.66		
2	Oth a.	ners Investment in Mutual Funds i. 31,291 (24,117) Units of Rs. 10 each of UTI Balanced Fund	5.15		3.13	
	b.	Other than Mutual Funds i. Investment in Equity Shares 1. 36,659 (36,659) Equity Shares of Rs.10 each, of Shakti Alloy Steels Ltd. 2. 3,750 (3,750) Shares of Rs. 10 each of Sangli Urban Co-operative Bank Ltd. ii. Investment in Preference Shares 1. 6,40,000 (6,40,000) 10% Non- cumulativ Redeemable Preference Shares of Rs. 1 each of Synergy Green Industries Pvt. Lt	00		3.67 0.38	
		cach of Gynergy Green madatiles i vi. Et	640.00	649.20 775.86	640.00 647.18 773.64	
3	Pro	ovision for diminution in value of investments Total		(126.43) 649.43	(126.43) 647.21	
4	a. b. c.	Aggregate amount of quoted investments Market Value thereof Aggregate amount of Unquoted Investments Aggregate Provision for diminution in value of investments	stments	Not Applicable 775.86 126.43	Not Applicable 773.64 126.43	

Particulars		As at 31-0	As at 31-03-2017		
Partic	culars	Rs. Lakh	Rs. Lakh	Rs. Lakh	
	A - 12: LONG TERM LOANS & ADVANCES				
1 L	Jnsecured, Considered Good				
а	 Capital Advances paid to related parties i. Capital advances paid to private limited companies in which directors of the Company are directors / members 	_		_	
	ii. Others		_		
b	c. Capital Advances Paid to others		413.50	350.01	
C	e. Security Deposits		160.23	157.45	
	Total		573.73	507.46	
	A - 13: OTHER NON-CURRENT ASSETS ong Term Receivables (Upaggured, Capaidared Coad)				
	(Unsecured, Considered Good) Interest Accrued on NSCs & Bank Deposits	2.55		0.05	
	VAT / Cane Purchase Tax, etc. receivable	52.05	54.60	38.35 38.40	
2 N	Non-Current Trade Receivables (Unsecured, Considered Doubtful)	24.15		33.70	
	Less: Provision for Doubtful Trade Receivables	(24.15)	_	(33.70)	
3 N	Non-Current Loans & Advances (Unsecured, Considered Doubtful)				
	Advances to Cultivators, Contractors & Suppliers	297.82		251.15	
	Less: Provision for Doubtful Advances	(297.82)	_	(251.15)	
4	land assume the authors in Tanas Bosses 9 - 90 Bosses				
4 N	Non-current portion in Term Deposit with Banks with original maturity for more than 12 months		36.64	0.23	
	Total		91.24	38.63	

Par	ticulars	As at 31-		As at 31-03-2016	
		Rs. Lakh	Rs. Lakh	Rs. Lakh	
Not	e A - 14: INVENTORIES				
1	Stock of Raw Material				
	a. Crops in Progress b. Other Raw Material	48.86 134.77		7.32 103.61	
	D. Other Raw Material	134.77	183.63	110.93	
2	Work in Progress				
	a. Sugar in Process	_		_	
	b. Molasses in process		_		
3	Finished Goods	20 270 52		20 500 60	
	a. Sugar, Molasses, Spirit, etc.b. Bagasse - Own	38,379.53 399.94		39,599.69 1,021.75	
	J. Bagacco Own		38,779.47	40,621.44	
4	Stock in Trade (Petroleum Products)		39.26	32.47	
5	Stores, Spares, Fuel, etc.				
	a. Stores, Spare Parts and Others	1,196.89		1,183.04	
	b. Bagasse (Purchased), Firewood & Coal	5.31	4 000 00		
			1,202.20	1,183.04	
	Total		40,204.56	41,947.88	
Not	e A - 15: TRADE RECEIVABLES [Unsecured, Considered Good]				
1	Outstanding for a period exceeding six months				
•	from the date they are due for payment		89.47	132.73	
2	Others		975.82	14,119.08	
	Total		1,065.29	14,251.81	

Particulars	As at 31-0 Rs. Lakh	As at 31-03-2017 Rs. Lakh Rs. Lakh	
Note A - 16: CASH & BANK BALANCES			
Cash and Cash Equivalents a. Balances with Banks in Current Accounts		1,440.24	344.04
b. Cash on Hand		16.27 1,456.51	<u>11.25</u> 355.29
2 Balances with Banks, in Current Accounts, Earmarked for Unpaid Dividends		25.39	18.38
In Term Deposit Accounts (With original maturity for more than 12 months)			
i. For issue of bank guaranteesii. As liquid asset for fixed deposits	78.99 —		137.13 233.76
iii. Others			370.89
Less: Non-current portion in above, disclosed under Non-current Assets	(36.64)	40.05	(0.23)
Total		42.35 1,524.25	370.66 744.33
Note A - 17: SHORT TERM LOANS & ADVANCES			
Unsecured, Considered Good a. Advances to Related Parties i. Advances to private limited companies in which directors of the Company are directors / members			5.79
ii. Others	<u>2.52</u> 2.52		5.79
b. Advances to Cultivators and Contractorsc. Advances to Suppliers of Machinery Spares, etc.	84.07 108.22	194.81	136.37 606.11 748.27
2 Advance Payment of Taxes		194.01	
Advance Payment of Taxes MAT Credit Receivable	2,282.61 407.25 2,689.86		1,197.85 260.00 1,457.85
Less: Tax Provision, deducted as per contra	(2,364.00)	325.86	(1,457.85)
3 Cenvat Credits, Service Tax Receivable, etc.		269.03 789.70	647.66 1,395.93
Note A - 18: OTHER CURRENT ASSETS			
Prepaid Expenses Excess Interest Recovered by banks - Receivable Accrued Interest On Bank Deposits Incentive / Subsidy Receivable from Government		75.78 68.54 0.69 	65.71 180.30 63.54 37.71 347.26
•			

2	Particu	lars	Financial Year Rs. Lakh F	2016-17 Finai Rs. Lakh	ncial Year 2015-16 Rs. Lakh
a. Finished Goods Sugar Rectified Spirit Portable Alcohol Electricity Potable Alcohol Electricity Petroleum Products Sugar (A.77.606,73					
Sugar Rectified Spirit 976.48 2,253.33 1,748.10 1,668.95 Potable Alcohol 17,606.73 21,917.61 Electricity 927.61 69,820.80 97,349.01 B. Traded Goods 69,820.80 97,349.01 B. Traded Goods 69,820.80 97,349.01 Sugar / Sugar Sachets 531.07 65,83 Petroleum Products 2,351.53 2,825.60 2,694.99 c By-products & Others 2,518.76 2,474.87 2 Other Operating Income Export Incentive on Raw Sugar 75,322.16 103,862.08 Note B - 20: OTHER INCOME 103,862.08 1 Dividend on Non Trade Investments 8,07 0,25 2 Interest on Loans, Bank Deposits and Others 37,69 193.91 3 Sale of Socrap 274.41 364.40 Non-operating Revenues 3,03 1,17 b. Bad Debts / Advances written off, Recovered 1,34 2,211 d. Profit on sale of fixed assets 8,49 5,23 e. Excess Provisions & Unclaimed Credit 8alances Written back 4,211 d. Protition sale of fixed assets 8,49 5,23 e. Excess Provisions & Unclaimed Credit 8alances Written back 4,211 d. Provision for loss on Investments written back 99,03 1,21 f. Provision for Inspairment written back 99,03 1,22 h. Miscellaneous Received 4,24,24 1,24 2,25 2,24 2,24 2,25 2,24 2,24 2,25 2,24 2,24 2,25					
Rectified Spirit	a.		48 561 88		67 037 93
Denatured Spirit		-			
Potable Alcohol 17,606.73 21,917.61 4,471.19 B. Traded Goods					
Electricity					
b. Traded Goods					
b. Traded Goods		Electricity	927.01	60 820 80	
Sugar / Sugar Sachets Petroleum Products 2,351.53 2,629.16 2,694.99	b.	Traded Goods		03,020.00	91,049.01
Petroleum Products 2,351.53 2,629.16 2,694.99			531 07		65 83
C By-products & Others 2,518.76 2,474.87					
c By-products & Others 2,474.87 75,222.16 102,518.87 2 Other Operating Income Export Incentive on Raw Sugar Total 99.40 1,343.21 Total 99.40 1,343.21 Total 99.40 1,343.21 Total 75,321.56 103,862.08 Note B - 20: OTHER INCOME 1 Dividend on Non Trade Investments 8,07 0.25 2 Interest on Loans, Bank Deposits and Others 37.69 193.91 3 Sale of Scrap 274.41 364.40 4 Non-operating Revenues a. Sale of Services Machinery / Bullock Cart Hire Charges 3.03 1.17 b. Bad Debts / Advances written off, Recovered - 1.20 c. Insurance Claims Received 1.34 2.11 d. Profit on sale of fixed assets 8.49 5.23 e. Excess Provisions & Unclaimed Credit Balances Written back 346.01 34.48 f. Provision for loss on Investments written back - 8.50 Less: Loss on Sale of Investments - (7.38) h. Miscellaneous Receipts 67.22 278.83 Provision for Impairment written back 99.03 h. Miscellaneous Receipts 67.22 324.14 Total 845.29 882.70 Note B - 21: RAW MATERIAL CONSUMED 1 Sugarcane Purchased 28,090.46 47,993.40 Harvesting and Transport 5,452.02 10,457.09 Cane Purchase and Development 86.99 127.41 Research and Development 232.87 249.62		1 etroleum 1 roducts	2,331.33	2,882.60	
2 Other Operating Income				,	,
Other Operating Income	С	By-products & Others			2,474.87
Export Incentive on Raw Sugar Total 99.40 75,321.56 103,862.08				75,222.16	102,518.87
Note B - 20: OTHER INCOME 1 Dividend on Non Trade Investments 8.07 0.25 Interest on Loans, Bank Deposits and Others 37.69 193.91 3 Sale of Scrap 274.41 364.40 4 Non-operating Revenues 3.03 1.17 b. Bad Debts / Advances written off, Recovered - 1.20 c. Insurance Claims Received 1.34 2.11 d. Profit on sale of fixed assets 8.49 5.23 e. Excess Provisions & Unclaimed Credit Balances Written back 346.01 34.48 f. Provision for loss on Investments written back 4.50 1.12 g. Provision for Impairment written back 99.03 - h. Miscellaneous Receipts 67.22 278.83 Total 525.12 324.14 Total 5452.02 10,457.09 Cane Purchased 28,090.46 47,993.40 Harvesting and Transport 5,452.02 10,457.09 Cane Purchase and Development 86.99 127.44 Research and Development 232.87 249.62	2 Ot			00.40	4 242 24
Note B - 20: OTHER INCOME 1 Dividend on Non Trade Investments 8.07 0.25 2 Interest on Loans, Bank Deposits and Others 37.69 193.91 3 Sale of Scrap 274.41 364.40 4 Non-operating Revenues 274.41 364.40 5 Non-operating Revenues 274.41 364.40 8 Non-operating Revenues 274.41 364.40 9 Non-operating Revenues 3.03 1.17 1 Dividend on Non Trade Investments 3.03 274.41 364.40 1 Non-operating Revenues 3.03 1.17 1 Dividend on Sale of Scruces 3.03 1.17 2 Dividend on Sale of Investment 3.44 2.11 3 Dividend on Non Trade Investments 3.03 3.03 1.17 4 Dividend on Sale of Investment 3.44 2.11 5 Dividend on Non Trade Investments 3.03 3.03 3.03 6 Dividend on Sale of Investment 3.44 2.11 6 Dividend on Non Trade Investments 3.03 3.03 3.03 6 Dividend on Sale of Investments 3.03 3.03 3.03 7 Dividend on Sale of Investments 3.44 3.04 3.04 7 Dividend on Sale of Investments 3.44 3.04 3.04 8 Dividend on Sale of Investments 3.46 3.01 8 Dividend on Sale of Investments 3.03 3.03 3.03 9 Dividend on Sale of Investments 3.03 3.03 3.03 1.17 3.48 3.03 3.03 3.03 1.17 3.49 3.49 3.40 9 Dividend on Sale of Investments 3.46 3.00 9 Dividend on Sale of Investments 3.03 3.03 3.03 1.17 Dividend on Sale of Investments 3.03 3.03 1.17 Dividend on Sale of Investments 3.03 3.03 1.17 Dividend on Sale of Investments 3.03 3.03 1 Dividend on Sale of Investments 3.00 9 D					
Dividend on Non Trade Investments 8.07 0.25		Iolai		75,321.56	103,862.08
2	Note B	- 20: OTHER INCOME			
2	1 Div	vidend on Non Trade Investments		8.07	0.25
Sale of Scrap 274.41 364.40					
Non-operating Revenues A		·			
a. Sale of Services		·			001.70
Machinery / Bullock Cart Hire Charges 3.03 1.17		. •			
b. Bad Debts / Advances written off, Recovered c. Insurance Claims Received d. Profit on sale of fixed assets e. Excess Provisions & Unclaimed Credit Balances Written back f. Provision for loss on Investments written back Less: Loss on Sale of Investments G. Provision for Impairment written back h. Miscellaneous Receipts Total Note B - 21: RAW MATERIAL CONSUMED Sugarcane Purchased Harvesting and Transport Cane Purchase and Development Research and Development Research and Development Research and Development Research and Development 1.20 1.34 2.11 2.11 3.46 3.46 3.46.01 3.4.48 3.46.01 3.4.60 3.46.01 3.4.60 3.46.01 3.4.60 4.7.38) 3.4.60 3.46.01 3.4.60 3.4.60 4.7.38) 3.4.60 3.4	u.		3 03		1 17
c. Insurance Claims Received 1.34 2.11 d. Profit on sale of fixed assets 8.49 5.23 e. Excess Provisions & Unclaimed Credit 346.01 34.48 Balances Written back 346.01 34.48 f. Provision for loss on Investments written back - (7.38) Less: Loss on Sale of Investments - (7.38) g. Provision for Impairment written back 99.03 - h. Miscellaneous Receipts 67.22 278.83 Miscellaneous Receipts 67.22 278.83 Sugarcane 525.12 324.14 Note B - 21: RAW MATERIAL CONSUMED 47,993.40 1 Sugarcane 28,090.46 47,993.40 Harvesting and Transport 5,452.02 10,457.09 Cane Purchase and Development 86.99 127.41 Research and Development 232.87 249.62	h		0.00		
d. Profit on sale of fixed assets 8.49 5.23 e. Excess Provisions & Unclaimed Credit 346.01 34.48 f. Provision for loss on Investments written back - 8.50 Less: Loss on Sale of Investments - (7.38) g. Provision for Impairment written back 99.03 - h. Miscellaneous Receipts 67.22 278.83 Total 525.12 324.14 Note B - 21: RAW MATERIAL CONSUMED 845.29 882.70 1 Sugarcane Purchased 28,090.46 47,993.40 Harvesting and Transport 5,452.02 10,457.09 Cane Purchase and Development 86.99 127.41 Research and Development 232.87 249.62			1 2/		
e. Excess Provisions & Unclaimed Credit Balances Written back f. Provision for loss on Investments written back Less: Loss on Sale of Investments — (7.38) — (1.12) g. Provision for Impairment written back h. Miscellaneous Receipts — (8.50) — (1.12) — (1.					
Balances Written back 346.01 34.48 f. Provision for loss on Investments written back - (7.38) Less: Loss on Sale of Investments - (7.38) g. Provision for Impairment written back 99.03 - h. Miscellaneous Receipts 67.22 278.83 Total 525.12 324.14 Rote B - 21: RAW MATERIAL CONSUMED Sugarcane Purchased 28,090.46 47,993.40 Harvesting and Transport 5,452.02 10,457.09 Cane Purchase and Development 86.99 127.41 Research and Development 232.87 249.62			0.49		5.25
f. Provision for loss on Investments written back - 8.50 Less: Loss on Sale of Investments - (7.38) g. Provision for Impairment written back 99.03 - h. Miscellaneous Receipts 67.22 278.83 Total 525.12 324.14 Note B - 21: RAW MATERIAL CONSUMED 845.29 882.70 1 Sugarcane 28,090.46 47,993.40 Harvesting and Transport 5,452.02 10,457.09 Cane Purchase and Development 86.99 127.41 Research and Development 232.87 249.62	С.		246.01		24.49
Less: Loss on Sale of Investments	£		340.01		
g. Provision for Impairment written back 99.03 h. Miscellaneous Receipts 67.22 278.83 Total 525.12 324.14 **Total** **Note B - 21: RAW MATERIAL CONSUMED** 1 Sugarcane Purchased 28,090.46 47,993.40 Harvesting and Transport 5,452.02 10,457.09 Cane Purchase and Development 86.99 127.41 Research and Development 232.87 249.62	1.		-		
g. Provision for Impairment written back 99.03 - h. Miscellaneous Receipts 67.22 278.83 Total 525.12 324.14 Note B - 21: RAW MATERIAL CONSUMED 1 Sugarcane Purchased 28,090.46 47,993.40 Harvesting and Transport 5,452.02 10,457.09 Cane Purchase and Development 86.99 127.41 Research and Development 232.87 249.62		Less. Loss on Sale of Investments	<u>-</u>		
h. Miscellaneous Receipts 67.22 278.83 Total 525.12 324.14 845.29 882.70 Note B - 21: RAW MATERIAL CONSUMED 1 Sugarcane Purchased Purchased Harvesting and Transport Cane Purchase and Development Research and Development 232.87 249.62	а	Provision for Impairment written back	00 U3		1.12
Total 525.12 324.14 845.29 882.70 Note B - 21: RAW MATERIAL CONSUMED 1 Sugarcane Purchased 28,090.46 47,993.40 Harvesting and Transport 5,452.02 10,457.09 Cane Purchase and Development 86.99 127.41 Research and Development 232.87 249.62		·			270.02
Note B - 21: RAW MATERIAL CONSUMED 845.29 882.70 1 Sugarcane Purchased 28,090.46 47,993.40 Harvesting and Transport 5,452.02 10,457.09 Cane Purchase and Development 86.99 127.41 Research and Development 232.87 249.62	11.	Miscellaneous Necelpts	07.22	505 10	
Note B - 21: RAW MATERIAL CONSUMED 1 Sugarcane Purchased 28,090.46 47,993.40 Harvesting and Transport 5,452.02 10,457.09 Cane Purchase and Development 86.99 127.41 Research and Development 232.87 249.62		Total			
1 Sugarcane Purchased 28,090.46 47,993.40 Harvesting and Transport 5,452.02 10,457.09 Cane Purchase and Development 86.99 127.41 Research and Development 232.87 249.62		Total		045.29	002.70
Purchased 28,090.46 47,993.40 Harvesting and Transport 5,452.02 10,457.09 Cane Purchase and Development 86.99 127.41 Research and Development 232.87 249.62	Note B	- 21: RAW MATERIAL CONSUMED			
Harvesting and Transport 5,452.02 10,457.09 Cane Purchase and Development 86.99 127.41 Research and Development 232.87 249.62	1 Su	-			
Cane Purchase and Development86.99127.41Research and Development232.87249.62			,		47,993.40
Research and Development 232.87 249.62		Harvesting and Transport	5,452.02		10,457.09
•		Cane Purchase and Development	86.99		127.41
•		·	232.87		249.62
75		·		33,862.34	58,827.52
10/		75>			

Pa	rticulars	Financial Year Rs. Lakh F	2016-17 Finar Rs. Lakh	ncial Year 2015-16 Rs. Lakh
No	te B - 21: RAW MATERIAL CONSUMED (Contd)			
2	Other Raw Material			
	Molasses	2,385.47		2,752.46
	Malt	28.15		42.36
	Rectified Spirit	1,311.95		1,353.00
	Others	46.79		15.69
	1 Into an a man and to a fam.	3,772.36		4,163.51
	Less: Intersegment transfers	(3,590.54)	181.82	<u>(3,887.83)</u> 275.68
			34,044.16	59,103.20
				39,103.20
No	te B - 22: OTHER MANUFACTURING EXPENSES			
1	Power, Fuel and Water		545.36	750.81
2	Repairs and Maintenance of Plant & Machinery		1,957.82	1,638.89
			2,503.18	2,389.70
NO	TE B - 23: PURCHASE OF STOCK IN TRADE			
1	Sugar / Sugar Sachets		442.67	28.14
2	Petroleum Products		2,271.62	2,571.16
			2,714.29	2,599.30
No	te B - 24: CHANGES IN INVENTORIES OF FINISHED			
NO	GOODS, WORK-IN-PROGRESS AND STOCK-IN-TR	ADE		
1	Opening Stock			
•	a. Finished Goods			
	i. Sugar, Molasses, Spirit, etc.			
	Sugar	35,047.34		36,644.83
	Rectified Spirit	409.71		516.67
	Potable Alcohol	1,186.74		914.50
	Molasses	2,640.93		1,847.71
	Others	314.97		64.55
		39,599.69		39,988.26
	ii. Bagasse - Own	1,021.75		489.71
			40,621.44	40,477.97

Particu	lars	Financial Year		cial Year 2015-16
		Rs. Lakh F	Rs. Lakh	Rs. Laki
	- 24: CHANGES IN INVENTORIES OF FINISHED OODS, WORK-IN-PROGRESS AND STOCK-IN-TRAD	E (Contd)		
	, work in the skeep and stook in that	/L (00/11d)		
1 Op b.	ening Stock Work-in-progress			
D.	i. Sugar in Process	_		483.11
	ii. Molasses in Process	_		65.85
			_	548.96
C.	Stock in Trade - Petroleum Products		32.47	30.40
			40,653.91	41,057.33
	Less: Excise Duty on Opening Stock			
	Value of Opening Stock net of Excise Duty		3,764.01	2,401.44
0 01	of the Ohead		36,889.90	38,655.89
	osing Stock Finished Goods			
a.	i. Sugar, Molasses, Spirit, etc.			
	Sugar	34,236.09		35,047.34
	Rectified Spirit	409.88		409.71
	Potable Alcohol	1,964.28		1,186.74
	Molasses	1,695.52		2,640.93
	Others	73.76		314.97
		38,379.53		39,599.69
	ii. Bagasse - Own	399.94		1,021.75
			38,779.47	40,621.44
b.	Work-in-progress			
	i. Sugar in Process	_		_
	ii. Molasses in Process		_	
_	Ota ali in Tranda - Datuala ura Dandunta		20.00	20.47
C.	Stock in Trade - Petroleum Products		<u>39.26</u> 38,818.73	<u>32.47</u> 40,653.91
	Less: Excise Duty on Closing Stock		30,010.73	40,033.91
	Value of Closing Stock net of Excise Duty		3,642.95	3,764.01
	value of electing clock flot of Exclos Buty		35,175.78	36,889.90
	Net (Increase) / Decrease in Stocks		1,714.12	1,765.99
Note B	- 25: EMPLOYEE BENEFIT EXPENSE			
1	Salaries, Bonus and Commission		4,758.05	5,123.25
2	Remuneration to employees employed by contracto	rs	917.30	979.99
3	Contribution to Provident, Gratuity and other funds		1,103.08	643.92
4	Workmen and Staff Welfare		34.05	19.05
	Total		6,812.48	6,766.21
				

Particulars		ars		Financial Yea Rs. Lakh	r 2016-17 Finan Rs. Lakh	ncial Year 2015-16 Rs. Lakh
Note I	B -	26: FIN	ANCE COSTS			
1 Ir	nte	rest			2,901.56	2,778.74
2 F	Fina	ince Cha	arges		<u>138.03</u> 3,039.59	<u>95.01</u> 2,873.75
					3,039.39	2,013.13
Note I	В-	27: OTF	HER EXPENSES			
1 A	٩dm	ninistrativ	ve Expenses			
а	а.	Repairs	s to & Maintenance of Buildings		141.96	141.85
b).	Genera	al Repairs & Maintenance		375.65	575.16
С) .	Insurar	nce		58.67	51.28
d	d.	Rent			42.56	42.58
е	€.	Rates a	and Taxes		231.28	225.13
f.		Bank C	harges		2.48	6.74
g	g.	Printing	g and Stationery		21.14	24.82
h	١.	Travelli	ng		102.51	91.62
i.		Motor 0	Car / Other Vehicle Expenses		81.26	97.19
j.		Donatio	ons		19.90	_
k	ζ.	Bad De	ebts & Sundry Advance Written Off	11.36		43.51
		Le	ess: Provision	(9.54)		(32.05)
					1.82	11.46
I.		Assets	Written Off		28.81	0.19
n	n.	Provision	on for Doubtful Debts and Advances		46.68	90.93
n	١.	Directo	rs' Fees		12.60	11.80
0).	Commi	ssion to Non-Executive Directors		27.97	-
		(R	Refer Note No. D-18)			
р	Ο.	Payme	nt to Auditors			
		a. St	atutory Auditors			
		i.	As Auditors	8.57		6.12
		ii.	For Taxation Matters	0.25		0.25
		iii.	For Company Law Matters	0.05		0.05
		iv.	Certification & Other Services	3.32		3.16
		V.	For Reimbursement of Expenses	0.69		0.71
				12.88		10.29

Particulars			Financial Year 2016-17		Financial Year 2015-16			
Pai	rticui	iars			Rs. Lakh	Rs. Lakh		Rs. Lakh
Not	te B -	27:	OTHE	ER EXPENSES (Contd)				
1	Adr	minis	trative	e Expenses				
	p.	Pay b.		t to Auditors st Auditors				
		ο.	i.	As Auditors	2.00			1.70
			ii.	Certification & Other Services	_			0.10
			iii.	For Reimbursement of Expenses	0.03		_	
					2.03			1.80
		C.		cretarial Auditors	4.50			4.50
			i.	As Auditors	1.50			1.50
			ii.	Certification & Other Services	0.32 1.82		-	0.83 2.33
					1.02	16	6.73	14.42
	q.	Mic	ردالم:	neous		276	6.21	243.39
	ч.	IVIIC	Celiai	neous		1,488		1,628.56
2	Sel	ling 8	k Dist	ribution Expenses				
	a.	Fre	ight,	Insurance, etc. on outward consignments		437	7.15	683.06
	b.	Co	mmis	sion to selling agents & representatives		272	2.33	180.51
	C.	Adv	vertise	ements			2.17	181.63
				Total		2,249	1.65 9.88	1,045.20 2,673.76

NOTE C: CORPORATE INFORMATION, BASIS OF PREPARATION AND SIGNIFICANT ACCOUNTING POLICIES

1 Corporate Information

Incorporated on 11-09-1939, The Ugar Sugar Works Ltd. (CIN-L15421PN1939PLC006738) is one of the leading sugar factories in Karnataka. Its shares are listed on BSE and NSE. The Company is engaged in manufacture and sale of sugar, industrial and potable alcohol, and generation and distribution of electricity. The Company's plants are located at Ugarkhurd in Belgavi District and at Malli-Nagarhalli Village in Gulbarga District in the state of Karnataka.

2 Basis of Preparation

- a. The financial statements of the Company have been prepared in accordance with generally accepted accounting principles in India (Indian GAAP). The financial statements have been prepared to comply in all material respects with The Companies (Accounting Standards) Rules, 2006 and the relevant provisions of the Companies Act, 2013.
- b. The financial statements have been prepared under historical cost convention on an accrual basis.
- c. The accounting policies applied with the Company are consistent with those used in the previous year.
- d. The financial statements have been prepared on a going concern basis.

3 Significant Accounting Policies

i. Fixed Assets

- a. Tangible Assets are carried at cost of acquisition or construction (inclusive of freight, duties, taxes and expenses related to acquisition and installation and commissioning) less accumulated depreciation.
- b. Intangible Assets (Computer Software) are recorded at the consideration paid for acquisition.

ii. Depreciation & Amortisation

- a. Depreciation on Tangible Assets is provided on "Written Down Value" Method as per the provisions of Schedule II to the Companies Act, 2013.
- b. Intangible Assets are amortised over a period of three years.

iii. Impairment of Assets

The Company assesses at each reporting date whether there is an indication that an asset may be impaired. If an indication exists, the Company estimates the asset's recoverable amount. The recoverable amount is determined for an individual asset, unless the asset does not generate cash inflows that are largely independent of those from other assets or group of assets. Where the carrying amount of an asset exceeds its recoverable amount, the asset is considered impaired and is written down to its recoverable amount. After impairment, depreciation is provided on the revised carrying amount of the asset over its remaining useful life.

An assessment is made at each reporting date as to whether there is any indication that previously recognised impairment losses may no longer exist or may have decreased. If such indication exists, the company estimates the asset's recoverable amount. A previously recognised impairment loss is changed only if there has been a change in the assumptions used to determine the asset's recoverable amount since the last impairment loss was recognised.

NOTE C: CORPORATE INFORMATION, BASIS OF PREPARATION AND SIGNIFICANT ACCOUNTING POLICIES

3 Significant Accounting Policies (contd)

iv. Investments

Non-current Investments are carried at cost of acquisition. A provision for diminution is made to recognise decline other than temporary, in the value of investments.

v. Valuation of Inventories

a. Stores and Spares, Raw Material, Purchased Bagasse, Sugar in Process, Crops in progress, Petroleum Products and Finished Goods are valued at cost or net realisable value, whichever is less. Cost is arrived at on Weighted Average Method.

Cost comprises costs of purchase, cost of conversion and other costs incurred in bringing the inventories to their present location and condition.

b. Molasses, Molasses in process, Own Bagasse and Scrap are valued at net realisable value.

vi. Research and Development

Revenue Expenditure on Research and Development is charged off as an expense in the year in which incurred and the Capital Expenditure is grouped with fixed assets under appropriate heads and depreciation is provided at the applicable rates.

vii. Employee Benefits

Short term compensated absence benefits (both vesting and non-vesting) are accounted for on the basis of the actual valuation of the leave entitlement as on the balance sheet date.

The actuarial valuations in respect of post-employment defined plans and long term employee benefit as at the balance sheet date are measured using Projected Unit Credit Method.

a. Short term Employee Benefits

All employee benefits payable wholly within twelve months of rendering the services are classified as short term employee benefits. Benefits such as salaries, wages, bonus and short term compensated absences, leave travel allowance, etc. are recognised in the period in which the employee renders the related service.

b. Post Employment Benefits:

i. Defined Contribution Plans

The Company's superannuation scheme and pension scheme are defined contribution plans. The contribution paid / payable under the scheme is recognised during the period in which the employee renders related service.

ii. Defined Benefit Plans

The employees' gratuity fund scheme and provident fund scheme managed by a Trust are the Company's defined benefit plans. The present value of the obligation under such defined benefit plans is determined based on actuarial valuation using the Projected Unit Credit Method, which recognises

NOTE C: CORPORATE INFORMATION, BASIS OF PREPARATION AND SIGNIFICANT ACCOUNTING POLICIES

3 Significant Accounting Policies (contd)

vii. Employee Benefits (contd)

b. Post Employment Benefits (contd):

ii. Defined Benefit Plans (contd)

each period of service as giving rise to additional unit of employee benefit entitlement and measures each unit separately to build up the final obligation.

The obligation is measured at the present value of the estimated future cash flows. The discount rates used for determining the present value of the obligation under defined plans, is based on the market yields on Government Securities as at the balance sheet date, having maturity periods approximating to the terms of related obligations.

Actuarial gains and losses are recognised immediately in the Statement of Profit & Loss.

In case of funded plans, the fair value of the plan's assets is reduced from the gross obligation under the defined benefit plans, to recognise the obligation on the net basis.

Gains or losses on curtailment or settlement of any defined benefit plan are recognised when the curtailment or settlement occurs. Past service cost is recognised as expenses on a straight line basis over the average period until the benefits become vested.

The Company pays contribution to a recognised provident fund trust in respect of all locations. The guidance note on implementing AS-15, Employees Benefits (Revised 2006) as issued by the Institute of Chartered Accountants of India (ICAI) states that provident funds set up by employer, which requires interest shortfall to be met by the employer, needs to be treated as a defined benefit plan. Accordingly, the present value of the obligation is determined based on actuarial valuation using the Projected Unit Credit Method.

c. Long Term Employee Benefit

The obligation for long term employee benefits such as long term compensated absences is recognised in the same manner as in the case of defined benefit plans as mentioned in note (b)(ii) above.

Accumulated leaves that are expected to be utilised within the next twelve months are treated as short term employee benefits.

viii. Revenue Recognition

- a. Revenue in respect of insurance / other claims, interest, subsidy, Incentive, etc. is recognised only when it is reasonably certain that the ultimate collection will be made.
- b. Sales Value is inclusive of Excise Duty and net of sales tax, where applicable.

ix. Foreign Currency Transactions

a. All foreign currency transactions are accounted for at the rates prevailing on the date of the transaction. The exchange differences on settlement / conversion are adjusted to Profit & Loss Account.

NOTE C: CORPORATE INFORMATION, BASIS OF PREPARATION AND SIGNIFICANT ACCOUNTING POLICIES

3 Significant Accounting Policies (contd)

b. In respect of amount payable in foreign currency covered by forward contracts, the premium is recognised over the period of contract.

x. Subsidies Received

- Subsidies received towards specific fixed assets are reduced from gross book value of the concerned fixed assets.
- b. Subsidies received relating to revenue expenditure are deducted from related expense.

xi. Borrowing Costs

- a. Borrowing costs that are attributable to acquisition, construction or erection of qualifying assets incurred during the period of acquisition or construction, are capitalised as part of the cost of the asset.
- b. Other borrowing costs are recognised as expenditure in the period in which they are incurred.

xii. Taxation

Tax on income for the current period is made in accordance with the provisions of the Income Tax Act, 1961. Deferred Tax is recognised on timing differences between the accounting income and the taxable income for the period. The tax effect is calculated on the accumulated timing differences at the end of the accounting period based on the prevailing enacted regulations or those that may be substantively enacted by the Balance Sheet date.

xiii. Earnings per share

a. Basic Earnings per share

For the purpose of calculating basic earnings per share, the net profit or loss for the period attributable to equity shareholders after deducting any attributable tax thereto for the period is divided by weighted number of equity shares outstanding during the period.

b. Diluted Earnings per share

For the purpose of calculating diluted earnings per share, the net profit or loss for the period attributable to equity shareholders and the weighted average number of shares outstanding during the period are adjusted for the effects of all dilutive potential equity shares.

xiv. Consolidation of Accounts

The Company is holding 48.20% of shares in Ugar Theatres Pvt. Ltd. However, the amounts being immaterial, consolidation of accounts as per the provisions of "AS-23 - Accounting for Investments in Associates in Consolidated Financial Statements" and other relevant provisions of the Companies Act, is not considered necessary.

Particu	ılars	Financial Year 2016-17 Fi Rs. Lakh Rs. Lakh	nancial Year 2015-16 Rs. Lakh
Note D:	Other Information		
1 Cc	ontingent Liabilities not provided for		
a.	Claims against the Company not acknowledged as o	debts -	_
b.	Excise Duty / Service Tax, Liability Disputed	457.81	271.98
C.	Income Tax, Liability Disputed	263.34	239.65
d.	Sales Tax, Liability Disputed	20.14	20.14
d.	Corporate Guarantees given to the Bankers		
	For loans given to the Harvesting & Transport 0	Contractors 5,000.00	11,700.00
2 Cc	ommitments		
a.	Estimated amounts of contracts remaining to be exe	cuted on	
	capital account	397.24	117.20
b.	Custom Duty Liability in respect of 100% EOU for no	on-fulfilment	
	of export obligation	_	12.74
3 Va	lue of imports calculated on CIF basis		
	Machinery Spares	_	7.80
4 Ex	penditure in foreign currency		
a.	Travelling	5.93	6.90
b.	Subscription	_	0.74
5 Ea	rning per share		
a.	Profit after tax as per the Profit & Loss Account	2,342.68	
b.	Weighted average of No. of Shares	11,25,00,000	
C.	Earnings per share of Re.1/-	2.08	1.00
	ture Minimum Lease Rentals in respect of Buildings		
a.	Given on operating lease	40.00	F 7F
	i. Receivable within one year	10.80	
	ii. Receivable between one year and five years	29.02	
	iii. Receivable after five years	3.66	6.59
b.	Taken on operating lease		
	 Payable within one year 	37.13	13.38
	Payable between one year and five years	33.04	_
	iii. Payable after five years	_	_
	lue of Imported and Indigenous Raw Material		
Co	onsumed and percentage thereof to total consumption		
a.	Value		
	Imported		_
	Indigenous	34,044.16	59,103.20
b.	Percentage		A ***
	Imported	Nil 100%	Nil
	Indigenous	100%	100%

9 Segment Reporting 1. Primary Segment Information (Business Segments) Revenue External Sales Sugar Electricity 932.98 4.471.15 Industrial Alcohol 2,880.45 3,782.44 Potable Alcohol 3,373.45 7,782.44 Total 58,437.11 82,387.01 Other Operating Income Sugar 99.40 1,343.21 Sugar 99.40 1,343.21 Inter-segment Sales Sugar 8,831.88 12,345.75 Electricity 7,183.12 9,475.45 Industrial Alcohol 1,1645.32 2,214.45 Industrial Alcohol 1,1645.32 2,214.45 Industrial Alcohol 1,1645.32 2,214.45 Industrial Alcohol 1,1645.32 1,7660.32 Electricity 8,116.10 13,946.65 Industrial Alcohol 3,734.57 5,996.93 Potable Alcohol 3,734.57 5,996.93 Potable Alcohol 3,734.57 5,996.93 Potable Alcohol 3,734.57 5,996.93 Segment Results (Gross) Sugar 9,504.02 3,725.71 Electricity (8,856.74) 1,767.95 Industrial Alcohol (0,04) 704.74 Potable Alcohol 156.03 4,000.75 Total Revenue 8,500.02 8,500.02 8,500.02 8,707.76 Segment Results (Gross) Sugar 9,504.02 3,725.71 Electricity (8,856.74) 1,957.44 Industrial Alcohol (0,04) 704.74 Potable Alcohol 156.03 4,000.03 Total 8,800.37 6,878.00 Unallocated Corporate Expenses 4,181.48 3,402.30 Operating Profit 4,621.79 3,475.72 Finance Charges 3,303.95 6,878.00 Unallocated Corporate Expenses 4,181.48 3,402.30 Operating Profit 4,621.79 3,475.72 Finance Charges 3,303.95 6,878.00 Unallocated Corporate Expenses 4,181.48 3,402.30 Operating Profit 4,621.79 3,475.72 Finance Charges 3,303.95 6,878.00 Unallocated Corporate Expenses 4,181.48 3,402.30 Operating Profit 4,621.79 3,475.72 Finance Charges 3,303.95 6,878.00 Unallocated Corporate Expenses 4,181.48 3,402.30 Operating Profit 4,621.79 3,475.72 Finance Charges 3,303.95 6,878.00 Segment Assets 8.2427.49 1,484.61 Segment Assets 8.2427.49 1,484.61 Segment Assets 8.2427.49 1,484.61 Finance Charges 3,303.90 3,300.77 Finance Charges 3,	Pa	rticulars	Financial Yea	ar 2016-17 Rs. Lakh	Financia	al Year 2015-16 Rs. Lakh
Value of Raw Material Consumed in Note B-21 includes additional cane price relating to earlier season/s 1,580.32 616.72	Not	te D: Other Information (Contd)				
9 Segment Reporting I. Primary Segment Information (Business Segments) Revenue External Sales Sugar		, ,	dditional			
Primary Segment Information (Business Segments) Revenue		cane price relating to earlier season/s		1,580.	32	616.72
Electricity	9	I. Primary Segment Information (Business Segments) Revenue External Sales		54.000		00.440.74
Industrial Alcohol 2,680.45 3,782.44 Potable Alcohol 3,734.57 4,719.67 Total 58,437.11 82,387.01 S4,437.11 82,387.01 S4,437.11 S2,387.01 S4,437.11 S2,387.01 S4,437.11 S2,387.01 S4,437.11 S2,387.01 S4,437.11 S2,387.01 S4,437.11 S4,437.01 S4,536.51 S4,536.51 S4,536.51 S4,530.22 S4,536.51 S4,530.22 S4,536.51 S4,530.22 S4,537.02						
Potable Alcohol 3,734.57 4,719.67 Total 58,437.11 82,387.01 Cher Operating Income Sugar 99.40 1,343.21 58,536.51 83,730.22 S8,536.51 83,730.22 S8,536.51 83,730.22 S8,536.51 S8,730.22 S8,536.51 S8,736.22 S8,536.51 S8,736.22 S8,536.24 S						
Total Se,437.11 82,387.01 Other Operating Income Sugar 99.40 1,343.21 58,536.51 83,730.22 Inter-segment Sales Sugar 8,831.88 12,345.75 Electricity 7,183.12 9,475.45 Industrial Alcohol 1,645.32 2,214.45 Industrial Alcohol 16,65.32 2,214.45 Industrial Alcohol 1,660.32 24,035.76 Total Revenue Sugar 60,020.39 83,102.71 Electricity 8,116.10 13,946.67 Industrial Alcohol 4,325.77 5,996.39 Potable Alcohol 3,734.57 4,7719.67 Total 76,196.83 107,765.98 Segment Results (Gross) Sugar 9,504.02 3,725.71 Electricity (856.74) 1,957.46 Industrial Alcohol (0.04) 704.74 Potable Alcohol 156.03 490.05 Total 8,803.27 6,878.02 Industrial Alcohol 156.03 490.05 Total 8,803.27 6,878.02 Industrial Alcohol 1,000						
Other Operating Income Sugar 99.40 (58.536.51) 1,343.21 (83.730.22) Inter-segment Sales Sugar Sugar Electricity 7,183.12 (9,475.46) 8,831.88 (12.345.75) 12.345.75 (18.52) Electricity Total Industrial Alcohol Total Total 1,645.32 (2.214.46) 22.40.35.76 Total Revenue Sugar 60,020.39 83,102.71 Electricity 8,116.10 13.946.61 Industrial Alcohol 4,325.77 5,996.39 8,116.10 13.946.61 (19.62) 1.325.77 5,996.39 Potable Alcohol 3,734.57 4,719.67 Total Total Total Total Results (Gross) Sugar 9,504.02 3,725.71 (19.686) 9,504.02 3,725.71 (19.686) 3,725.71 (19.686) Segment Results (Gross) Sugar 9,504.02 3,725.71 (19.60) (19.04) 704.74 (19.60) (19.04) 704.74 (19.60) (19.04) 704.75 (19.60) (19.04) 704.75 (19.60) (19.04) 704.75 (19.60) (19.04) 704.75 (19.60) (19.04) 704.75 (19.60) (19.04) 70.75 (19.04) 70.75 (19.04) 70.75 (19.04) 70.75 (19.04) 70.75 (19.04) 70.75 (
Sugar Suga				30,437	. 1 1	02,307.07
Inter-segment Sales Sugar 8,831.88 12,345.75 Electricity 7,183.12 9,475.45 Industrial Alcohol 1,645.32 2,214.45 Industrial Alcohol 17,660.32 24,035.76 Total Revenue Sugar 60,020.39 83,102.77 Electricity 8,116.10 13,946.67 Industrial Alcohol 4,325.77 5,996.93 Potable Alcohol 76,196.83 107,765.96 Segment Results (Gross) Sugar 9,504.02 3,725.77 Electricity (856.74) 1,957.45 Industrial Alcohol 156.03 490.05 Total Revenue Sugar 9,504.02 3,725.77 Electricity (856.74) 1,957.45 Industrial Alcohol 156.03 490.05 Total Revenue 1,957.45 Industrial Alcohol 1,957.45 Operating Profit 4,621.79 3,475.72 Finance Charges 4,181.48 3,402.37 Other Income 845.29 882.77 Profit from Ordinary Activities 2,427.49 1,484.67 Exceptional Items				99	40	1 343 21
Inter-segment Sales Sugar 8,831.88 12,345.75 Electricity 7,183.12 9,475.45 Industrial Alcohol 1,645.32 2,214.45 Total 17,660.32 24,035.76 Total Revenue Sugar 60,020.39 83,102.77 Electricity 8,116.10 13,946.67 Industrial Alcohol 4,325.77 5,996.93 Total 76,196.83 107,765.96 Total 76,196.83 Total 76,196.83 Total 76,196.83 Total 7		odgai				
Sugar 8,831,88 12,345,75 1,645,32 2,475,46 1,645,32 2,214,45 1,645,32 2,214,45 1,645,32 2,214,45 1,645,32 2,214,45 1,660,32 2,214,45 1,660,32 2,214,45 1,660,32 2,214,45 1,660,32 2,214,45 1,660,32 2,214,45 1,660,32 2,214,45 1,660,32 2,214,45 1,660,32 2,214,45 1,660,32 2,214,45 1,660,32 2,214,45 1,660,32		Inter-segment Sales		,		,
Industrial Alcohol				8,831.	88	12,345.79
Total Revenue Sugar Suga		•				9,475.48
Total Revenue Sugar 60,020.39 83,102.71 Electricity 8,116.10 13,946.67 Industrial Alcohol 4,325.77 5,996.93 Potable Alcohol 76,196.83 107,765.96 Total 76,196.83 107,765.96 Segment Results (Gross) Sugar 9,504.02 3,725.71 Electricity (856.74) 1,957.44 Industrial Alcohol (0.04) 704.74 Potable Alcohol 156.03 490.05 Total 8,803.27 6,878.02 Unallocated Corporate Expenses 4,181.48 3,402.34 Operating Profit 4,621.79 3,475.77 Finance Charges 3,039.59 2,873.76 Other Income 845.29 882.76 Profit from Ordinary Activities 2,427.49 1,484.67 Exceptional Items						2,214.49
Sugar 60,020.39 83,102.71 Electricity 8,116.10 13,946.67 Industrial Alcohol 4,325.77 5,996.93 Potable Alcohol 3,734.57 4,719.60 Total 76,196.83 107,765.98 Segment Results (Gross) Sugar 9,504.02 3,725.74 Electricity (856.74) 1,957.46 Industrial Alcohol (0.04) 704.74 Potable Alcohol 156.03 490.03 Total 8,803.27 6,878.02 Unallocated Corporate Expenses 4,181.48 3,402.30 Operating Profit 4,621.79 3,475.72 Finance Charges 3,039.59 2,873.75 Other Income 845.29 882.70 Profit from Ordinary Activities 2,427.49 1,484.67 Segment Assets Sugar 47,813.42 59,558.06 Sugar 47,813.42 59,558.06 Electricity 5,404.79 7,161.55 Industrial Alcohol 1,728.68 2,201.42 Potable Al		Total		17,660.	32	24,035.76
Electricity		Total Revenue				
Industrial Alcohol		Sugar		60,020.	39	83,102.71
Potable Alcohol Total 3,734.57 (76,196.83) 4,719.67 (765.96) Segment Results (Gross) \$107,765.96 Sugar 9,504.02 3,725.71 (856.74) Electricity (856.74) 1,957.46 (195.74) Industrial Alcohol (0.04) 704.74 (195.74) Potable Alcohol 156.03 490.09 (195.00) Total 8,803.27 6,878.02 (195.00) Unallocated Corporate Expenses 4,181.48 3,402.30 (195.00) Operating Profit 4,621.79 3,475.72 (195.00) Finance Charges 3,039.59 2,873.75 (195.00) Other Income 845.29 882.70 (195.00) Profit from Ordinary Activities 2,427.49 1,484.67 (195.00) Exceptional Items - - Profit before tax 2,427.49 1,484.67 (195.00) Segment Assets Sugar 47,813.42 59,558.06 (195.00) Industrial Alcohol 1,728.68 2,201.45 (195.00) Potable Alcohol 3,343.30 3,901.75 (195.00) Industrial Alcohol 58,290.19 72,822.75 (195.00) <tr< td=""><td></td><td></td><td></td><td></td><td></td><td>13,946.67</td></tr<>						13,946.67
Total 76,196.83 107,765.98 Segment Results (Gross) Sugar 9,504.02 3,725.71 Electricity (856.74) 1,957.44 Industrial Alcohol (0.04) 704.74 Potable Alcohol 156.03 490.03 Total 8,803.27 6,878.02 Unallocated Corporate Expenses 4,181.48 3,402.30 Operating Profit 4,621.79 3,475.72 Finance Charges 3,039.59 2,873.75 Other Income 845.29 882.70 Profit from Ordinary Activities 2,427.49 1,484.67 Exceptional Items — — Profit before tax 2,427.49 1,484.67 Segment Assets Sugar 47,813.42 59,558.06 Electricity 5,404.79 7,161.55 Industrial Alcohol 1,728.68 2,201.43 Potable Alcohol 3,343.30 3,901.71 Total 58,290.19 72,822.75 Add: Unallocated Corporate Assets 5,510.64 5,087.81						5,996.93
Segment Results (Gross) 9,504.02 3,725.71 Electricity (856.74) 1,957.48 Industrial Alcohol (0.04) 704.74 Potable Alcohol 156.03 490.09 Total 8,803.27 6,878.02 Unallocated Corporate Expenses 4,181.48 3,402.30 Operating Profit 4,621.79 3,475.72 Finance Charges 3,039.59 2,873.75 Other Income 845.29 882.70 Profit from Ordinary Activities 2,427.49 1,484.67 Exceptional Items - - - Profit before tax 2,427.49 1,484.67 Segment Assets Sugar 47,813.42 59,558.06 Electricity 5,404.79 7,161.55 Industrial Alcohol 1,728.68 2,201.43 Potable Alcohol 3,343.30 3,901.77 Total 58,290.19 72,822.75 Add: Unallocated Corporate Assets 5,510.64 5,087.81						
Sugar 9,504.02 3,725.71 Electricity (856.74) 1,957.46 Industrial Alcohol (0.04) 704.74 Potable Alcohol 156.03 490.03 Total 8,803.27 6,878.02 Unallocated Corporate Expenses 4,181.48 3,402.30 Operating Profit 4,621.79 3,475.72 Finance Charges 3,039.59 2,873.75 Other Income 845.29 882.70 Profit from Ordinary Activities 2,427.49 1,484.67 Exceptional Items — — Profit before tax 2,427.49 1,484.67 Segment Assets Sugar 47,813.42 59,558.06 Electricity 5,404.79 7,161.55 Industrial Alcohol 1,728.68 2,201.43 Potable Alcohol 3,343.30 3,901.71 Total 58,290.19 72,822.75 Add: Unallocated Corporate Assets 5,510.64 5,087.81		lotai		76,196.	83	107,765.98
Electricity						
Industrial Alcohol						
Potable Alcohol 156.03 490.03 Total 8,803.27 6,878.02 Unallocated Corporate Expenses 4,181.48 3,402.30 Operating Profit 4,621.79 3,475.72 Finance Charges 3,039.59 2,873.75 Other Income 845.29 882.70 Profit from Ordinary Activities 2,427.49 1,484.67 Exceptional Items — — Profit before tax 2,427.49 1,484.67 Segment Assets Sugar 47,813.42 59,558.06 Electricity 5,404.79 7,161.55 Industrial Alcohol 1,728.68 2,201.43 Potable Alcohol 3,343.30 3,901.71 Total 58,290.19 72,822.75 Add: Unallocated Corporate Assets 5,510.64 5,087.81				,	,	
Total 8,803.27 6,878.02 Unallocated Corporate Expenses 4,181.48 3,402.30 Operating Profit 4,621.79 3,475.72 Finance Charges 3,039.59 2,873.75 Other Income 845.29 882.70 Profit from Ordinary Activities 2,427.49 1,484.67 Exceptional Items — — Profit before tax 2,427.49 1,484.67 Segment Assets Sugar 47,813.42 59,558.06 Electricity 5,404.79 7,161.58 Industrial Alcohol 1,728.68 2,201.43 Potable Alcohol 3,343.30 3,901.77 Total 58,290.19 72,822.78 Add: Unallocated Corporate Assets 5,510.64 5,087.81						
Unallocated Corporate Expenses 4,181.48 3,402.30 Operating Profit 4,621.79 3,475.72 Finance Charges 3,039.59 2,873.75 Other Income 845.29 882.70 Profit from Ordinary Activities 2,427.49 1,484.67 Exceptional Items — — Profit before tax 2,427.49 1,484.67 Segment Assets Sugar 47,813.42 59,558.06 Electricity 5,404.79 7,161.58 Industrial Alcohol 1,728.68 2,201.43 Potable Alcohol 3,343.30 3,901.77 Total 58,290.19 72,822.78 Add: Unallocated Corporate Assets 5,510.64 5,087.87						
Operating Profit 4,621.79 3,475.72 Finance Charges 3,039.59 2,873.75 Other Income 845.29 882.70 Profit from Ordinary Activities 2,427.49 1,484.67 Exceptional Items – – Profit before tax 2,427.49 1,484.67 Segment Assets Sugar 47,813.42 59,558.06 Electricity 5,404.79 7,161.55 Industrial Alcohol 1,728.68 2,201.43 Potable Alcohol 3,343.30 3,901.71 Total 58,290.19 72,822.75 Add: Unallocated Corporate Assets 5,510.64 5,087.81		Total		0,003.	Z 1	0,070.02
Operating Profit 4,621.79 3,475.72 Finance Charges 3,039.59 2,873.75 Other Income 845.29 882.70 Profit from Ordinary Activities 2,427.49 1,484.67 Exceptional Items – – Profit before tax 2,427.49 1,484.67 Segment Assets 3 3,427.49 1,484.67 Segment Assets 5 47,813.42 59,558.06 Electricity 5,404.79 7,161.55 1,7161.55 Industrial Alcohol 1,728.68 2,201.43 2,201.43 Potable Alcohol 3,343.30 3,901.71 72,822.75 Add: Unallocated Corporate Assets 5,510.64 5,087.81		Unallocated Corporate Expenses		4,181.	48	3,402.30
Other Income 845.29 882.70 Profit from Ordinary Activities 2,427.49 1,484.67 Exceptional Items – – Profit before tax 2,427.49 1,484.67 Segment Assets Sugar 47,813.42 59,558.06 Electricity 5,404.79 7,161.55 Industrial Alcohol 1,728.68 2,201.43 Potable Alcohol 3,343.30 3,901.71 Total 58,290.19 72,822.75 Add: Unallocated Corporate Assets 5,510.64 5,087.81						3,475.72
Profit from Ordinary Activities 2,427.49 1,484.67 Exceptional Items - - Profit before tax 2,427.49 1,484.67 Segment Assets - - Sugar 47,813.42 59,558.06 Electricity 5,404.79 7,161.55 Industrial Alcohol 1,728.68 2,201.43 Potable Alcohol 3,343.30 3,901.71 Total 58,290.19 72,822.75 Add: Unallocated Corporate Assets 5,510.64 5,087.81						2,873.75
Exceptional Items —						
Profit before tax 2,427.49 1,484.67 Segment Assets 59,558.06 Sugar 47,813.42 59,558.06 Electricity 5,404.79 7,161.58 Industrial Alcohol 1,728.68 2,201.43 Potable Alcohol 3,343.30 3,901.71 Total 58,290.19 72,822.75 Add: Unallocated Corporate Assets 5,510.64 5,087.81				2,427.	49	1,484.67
Segment Assets 47,813.42 59,558.06 Sugar 47,813.42 59,558.06 Electricity 5,404.79 7,161.58 Industrial Alcohol 1,728.68 2,201.43 Potable Alcohol 3,343.30 3,901.71 Total 58,290.19 72,822.75 Add: Unallocated Corporate Assets 5,510.64 5,087.81				2 427	_ 49	1 484 67
Sugar 47,813.42 59,558.06 Electricity 5,404.79 7,161.55 Industrial Alcohol 1,728.68 2,201.43 Potable Alcohol 3,343.30 3,901.71 Total 58,290.19 72,822.75 Add: Unallocated Corporate Assets 5,510.64 5,087.81				2, 121.	. •	.,
Electricity 5,404.79 7,161.55 Industrial Alcohol 1,728.68 2,201.43 Potable Alcohol 3,343.30 3,901.71 Total 58,290.19 72,822.75 Add: Unallocated Corporate Assets 5,510.64 5,087.81		•			4.0	50 550 05
Industrial Alcohol 1,728.68 2,201.43 Potable Alcohol 3,343.30 3,901.71 Total 58,290.19 72,822.75 Add: Unallocated Corporate Assets 5,510.64 5,087.81						
Potable Alcohol 3,343.30 3,901.71 Total 58,290.19 72,822.75 Add: Unallocated Corporate Assets 5,510.64 5,087.81						
Total 58,290.19 72,822.75 Add: Unallocated Corporate Assets 5,510.64 5,087.81						
Add: Unallocated Corporate Assets 5,510.64 5,087.81						
85 63,800.83 77,910.56				63,800.		77,910.56

Particulars			ear 2016-17	Finan	cial Year 2015-16	
	rticu	iais	Rs. Lakh	Rs. Lakh		Rs. Lakh
No	te D:	Other Information (contd)				
9	Se	gment Reporting				
	l.	Primary Segment Information (Business Segments) Segment Liabilities				
		Sugar		3,792	.96	21,381.96
		Electricity		174	.93	353.81
		Industrial Alcohol		33	.04	99.43
		Potable Alcohol		915	.99	635.95
		Total		4,916	.92	22,471.15
		Add: Unallocated Corporate Liabilities		47,456	.08	46,354.26
				52,373	.00	68,825.41
		Capital Expenditure				
		Sugar		1,763	.82	122.60
		Electricity		166	.83	103.88
		Industrial Alcohol		57	.18	11.72
		Potable Alcohol		0	.91	1.58
		Total		1,988	.74	239.78
		Depreciation and Amortisation				
		Sugar		905	.25	960.82
		Electricity		317	.13	326.16
		Industrial Alcohol		110	.51	120.26
		Potable Alcohol		12	.79	16.30
		Total		1,345	.68	1,423.54
		Non-cash expenses other than depreciation				
		Sugar		24	.50	6.82
		Electricity		11	.80	4.23
		Industrial Alcohol			_	_
		Potable Alcohol		3	.54	<u> </u>
		Total		39	.84	11.05

- II. The Company does not have any Secondary Reportable Segments.
- III. Significant Accounting Policies relating to Segment Reporting
 - Business Segments are determined on the basis of the goods manufactured and in accordance with Accounting Standard 17.
 - b. Inter-segment transfers are recorded at cost except for own generated Bagasse and Molasses, cost of which is unascertainable and which are recorded at Net Realisable Value.
 - c. Segment report is prepared in conformity with accounting policies adopted for preparing and presenting financial statements.

Particulars	Financial Year 2016-17	Financial Year 2015-16	
	Rs. Lakh Rs. Lakh	Rs. Lakh	

Note D: Other Information (contd...)

Disclosure with respect to AS-15

The Company has implemented Revised Accounting Standard - 15 on Employee Benefits and made the provisions accordingly. The disclosure as per revised AS-15 are produced below:

Gratuity

In accordance with the applicable laws, the Company provides for gratuity, a defined retirement plan (Gratuity Plan) covering all staff, workers and officers. The Gratuity Plan provides for, at retirement or termination of employment, an amount based on the respective employee's last drawn salary and the years of employment with the Company. The Company provides the gratuity benefit through annual contributions to a Gratuity Trust which in turn mainly contributes to Life Insurance Corporation of India (LIC) for this purpose. Under this plan, the settlement obligation remains with the Gratuity Trust. LIC administers the plan and determines the contribution premium required to be paid by the Trust. The Company has also obtained an independent actuarial valuation of the Trust's Assets and Liabilities, and accordingly, the difference has been provided by the Company. The gratuity liability has been paid by the Company in case of employees, who left during the current period.

Defined Contribution Plan:

Contribution to Defined Contribution Plan, recognised and charged off for the year are as under:

Employer's contribution to Superannuation Fund	36.54	29.19
Employer's contribution to Pension Scheme	192.84	201.62

Defined Benefit Plan:

The Employees' Gratuity Fund Scheme managed by Life Insurance Corporation of India is a defined benefit

PVO at the end of the period

Assumptions as at:

Mortality		
Interest / Discount Rate	6.69%	7.46%
Rate of increase in compensation	6.00%	6.00%
Rate of return (expected) on plan assets	8.25%	8.35%
Expected average remaining service	12.39	12.15
anges in present value of obligations (PVO):		
PVO at the beginning of the period	2,639.96	2,572.67

. Changes in pre	sent value of obligations (PVO):		
PVO at the	e beginning of the period	2,639.96	2,572.67
Interest C	ost	184.15	194.77
Current Se	ervice Cost	129.76	140.91
Past Serv	ce Cost (non vested cost)	_	_
Past Serv	ce Cost (vested cost)	_	_
Benefits P	aid	(20.00)	(131.91)
	rectly Paid By Company	(323.00)	(95.00)
Actuarial (gain) / loss on obligation	379.48	(41.48)

2,990.35

2,639.96

Pa	rticul	lars		nancial Ye s. Lakh	ear 2016-17 Finar Rs. Lakh	ncial Year 2015-16 Rs. Lakh
Not	e D:	Othe	r Information (Contd)			
13	Dis	closui	re with respect to AS-15			
	a.	Gra	tuity			
			Change in fair value of plan assets			
			Fair Value of Plan Assets at the beginning of the	ne period	1,444.59	1,460.40
			Adjustment to Opening Balance		_	_
			Expected Return on Plan Assets		118.70	116.51
			Contributions		8.48	1.83
			Benefit Paid		(20.00)	(131.91)
			Actuarial gain / (loss) on plan assets		(0.20)	(2.24)
			Fair Value of Plan Assets at the end of the per	iod	1,551.57	1,444.59
		IV.	Fair Value of Plan Assets			
			Fair Value of Plan Assets at the beginning of the	ne period	1,444.59	1,460.40
			Adjustment to Opening Balance		-	_
			Actual Return on Plan Assets		118.50	114.27
			Contributions		8.48	1.83
			Benefit Paid	: a al	(20.00)	(131.91)
			Fair Value of Plan Assets at the end of the per	ioa	1,551.57	1,444.59
			Funded Status Excess of actual over estimated return on Plar	Λοοοtο	(1,438.77)	(2.24)
			Excess of actual over estimated return on Plan	ASSEIS	(0.20)	(2.24)
		V.	Experience History.		405.47	50.74
			(Gain)/Loss on obligation due to change in As	sumption	185.17	59.71
			Experience (Gain) / Loss on obligation		194.31	(101.19)
			Actuarial Gain (Loss) on plan of assets		(0.20)	(2.24)
		VI.	Actuarial Gain / (Loss) Recognized			
			Actuarial Gain / (Loss) for the period (Obligation		(379.48)	41.48
			Actuarial Gain / (Loss) for the period (Plan Ass	ets)	(0.20)	(2.24)
			Total Gain / (Loss) recognized for the period		(379.68)	39.24
			Actuarial Gain / (Loss) recognized for the period		(379.68)	39.24
			Unrecognized Gain / (Loss) at the end of the p	period	_	_
		VII.	Past Service Cost Recognised			
			Past Service Cost (vested benefits)		_	_
			Past Service Cost (non vested benefits)		_	_
			Average remaining future service till vesting th		_	_
			Recognized Past Service Cost (non vested b		_	_
			Recognized Past Service Cost (vested bene	,	_	_
			Unrecognized Past Service Cost (non vested	penetits)	_	_

Pai	rticulars		inancial Ye Rs. Lakh	ar 2016-17 <i>F</i> Rs. Lakh	Financial Year 2015-16 Rs. Lakh
Not	e D: Oth	er Information (Contd)			
13	Disclosu	re with respect to AS-15			
	VII	I. Amounts to be recognized in the balance sheet ar	nd statemen	t of profit & loss	
		PVO at the end of the period		2,990.3	
		Fair Value of Plan Assets at the end of the pe	eriod	1,551.57	
		Funded Status		(1,438.77) (1,195.36)
		Unrecognized Actuarial Gain / (Loss)		-	
		Unrecognized Past Service Cost (non veste	,	-	
		Net Asset / (Liability) recognized in the balan	ce sheet	(1,438.77) (1,195.36)
	IX.	Expense recognized in the statement of profit & lo	SS		
		Current Service Cost		129.76	3 140.91
		Interest Cost		184.1	5 194.77
		Past Service Cost (non vested benefits)		-	
		Past Service Cost (vested benefits)		-	
		Unrecognized Past Service Cost (non veste	d benefits)		_
		Expected Return on Plan Assets		(118.70	
		Net Actuarial (Gain) / Loss recognized for the		379.68	'
		Expense recognized in the statement of profi	t and loss	574.89	9 179.92
	X.	Movements in the Liability recognized in Balance	Sheet		
		Opening Net Liability		1,195.3	5 1,112.25
		Adjustment to Opening Balance		-	
		Expenses as above		574.89	
		Benefit Directly Paid By Company		(323.00	, , ,
		Contribution Paid		(8.48	
		Closing Net Liability		1,438.76	5 1,195.35
		e estimates of future salary increases, considered uation, take account of inflation, seniority, promotior			
		evant factors, such as supply and demand in the e			
		rket. The above information is certified by the actuary.			
	b. Pr	ovident Fund			
	b. Fi	The decrement adjusted remaining term of the obl	inations or		
	u.	such shorter period as the Actuary may consider to	-	riate	
		[referred to as "appropriate term" hereafter]	o bo approp	18.03	3
	b.	The current Government of India (Gol) Bond Yield	for the	. 3.0	-
		appropriate term (a)		7.38%	, 0
	C.	The average historic yield on the investment portfo	olio backing		
		PF obligations		9.08%	0
	d.	The current Gol Bond Yield for a term equal to the	remaining t		
		to maturity of the above investment portfolio		6.68%	0

Pai	ticulars		nancial Yea s. Lakh	ar 2016-17 Rs. Lakh	Financial Year 2015-16 Rs. Lakh
Not	e D: Othe	r Information (Contd)			
13	Disclosur	re with respect to AS-15			
	e.	The difference between the average historic yield a Bond Yield. This difference represents the yield sprinvestment portfolio		2.4	-0%
	f.	Add the yield spread to the Gol Bond Yield determit to determine the expected investment return	ned in (b)	9.7	78%
	g.	Interest rate guarantee as per Base Case Scenario value of interest rate guarantee as per Base Case			78%
	h.	Interest rate guarantee as per Rising Interest Rate Present value of the interest rate guarantee as per Interest Rate Scenario		10.7	78%
	i.	Interest rate guarantee as per Falling Interest Rate Present value of the interest rate guarantee as per Interest Scenario		8.7	'8%
	j.	The discount rate used for the determining the pressteps (g), (h) and (i)	sent value ir		9%
	k.	The PVO of the interest rate guarantee will be equal average of the present values determined in (g), (he provided the PF trust retains the surplus interest earling future interest) and (i)		_
	l.	The PVO of the interest rate guarantee will be equal average of the present values determined in (g) and the PF trust does not retain the surplus interest ear funding future	d (i) provide	ed	_
	m.	If the PF Trust retains the amount earned in exce guaranteed rate in a separate account (which may "Surplus Account") to finance the future shortfalls additional liability would be the PVO as determined less the fair value of the Surplus Account. In case the of the Surplus Account is higher than the PVO calc above, the additional liability may taken as Nil	be called t, then the in step (k) e fair value		
	n.	The company maintains a Surplus account and bal same as on the date of valuation	ance in	(68. 68	83)
		 i. Changes in present value of obligations PVO at beginning of period Interest cost 			_ _
		Current Service Cost Actuarial (Gain)/Loss on obligation PVO at end of period			- - -

Notes to Financial Statements for the year ended 31-03-2017

Part	icul	O.K.C.	Financial Ye Rs. Lakh	ear 2016-17 Rs. Lakh	Financial Year 2015-16 Rs. Lakh
Note	D:	Other Information (Contd)			
13	Disc	closure with respect to AS-15			
	ii.	Fair Value of Plan Assets: Defined Contribution PF Sch Fair Value of Plan Assets at beginning of period Actual Return on Plan Assets Contributions Benefit Paid Fair Value of Plan Assets at end of period	heme		9.11 7.75 09)
	iii.	Experience History (Gain)/Loss on obligation due to change in Assumption Experience (Gain)/ Loss on obligation	1		_ _
	iv.	Amounts to be recognized in the balance sheet and stood profit & loss account PVO at end of period Fair Value of Plan Assets at end of period Funded Status Net Asset/(Liability) recognized in the balance sheet	atement	6,275	_ 5.32 _ _
	V.	Expense recognized in the statement of P & L A/C Current Service Cost Interest cost Net Actuarial (Gain)/Loss recognized for the period Expense recognized in the statement of P & L A/C			- - - -
	vi.	Movements in the Liability recognized in Balance Shee Opening Net Liability Expenses as above Contribution paid Closing Net Liability	et		- - - -
	vii.	Schedule III of The Companies Act 2013 Current Liability Non-Current Liability			_ _

Note:

1

In the absence of clear guidelines on the issue of actuarial valuation related to interest shortfall to be made good by the employer, the Company's actuary had expressed their inability for the FY 2015-16, to reliably measure the liability towards shortfall of interest on Company's recognised Provident Fund. As such, the Company is unable to exhibit the related disclosures for the previous year.

Note D: Other Information (Contd...)

14 Disclosure of Related Parties and Related Party Transactions

I. Name of the Related Party over which significant influence exists

Nature of Relationship

i. Ugar Theatres Pvt. Ltd.

Associate Company

II. Names of the Related Parties with whom transactions were carried out during the year and description of relationship

1. Key Management Personnel (KMP)

Designation

i. Shri Niraj Shishir Shirgaokar

Managing Director (MD)

ii. Shri Chandan Sanjeev Shirgaokar

Managing Director (MD)

Nature of Relationship

2. Relatives of Key Management Personnel

Names of the transacting parties

140	arios or the transacting parties	Tratare of Tratationarily
i.	Shri. Shishir Suresh Shirgaokar	Father of MD- Shri Niraj Shirgaokar
ii.	Sou. Savita Shishir Shirgaokar	Mother of MD- Shri Niraj Shirgaokar
iii.	Sou. Asawari Niraj Shirgaokar	Wife of MD -Shri Niraj Shirgaokar
iv.	Shri. Arjun Niraj Shirgaokar	Son of MD -Shri Niraj Shirgaokar
V.	Kum. Anjini Niraj Shirgaokar	Daughter of MD -Shri Niraj Shirgaokar
vi.	Sou. Puja Hrishikesh Pusalkar	Sister of MD -Shri Niraj Shirgaokar
vii	. Smt. Radhika Sanjeev Shirgaokar	Mother of MD-Shri Chandan Shirgaokar
vii	i. Sou. Geetali Chandan Shirgaokar	Wife of MD-Shri Chandan Shirgaokar
ix.	Shri. Sohan Sanjeev Shirgaokar	Director and Brother of MD- Shri. Chandan Shirgaokar

Note D: Other Information (Contd...)

3. Enterprises over which KMP or Relatives of KMP are able to exercise significant influence

Naı	me of the transacting related party	Nature of Relationship
i.	S. B. Reshellers Pvt. Ltd.	MDs, Director Shri. Shishir Shirgaokar, Shri Sachin Shirgaokar & Shri Sohan Shirgaokar are KMPs.
ii.	Sangli Fabricators Pvt. Ltd	MD- Shri Chandan Shirgaokar, Directors Shri.Shishir Shirgaokar & Shri Sachin Shirgaokar are Directors
iii.	Tara Tiles Pvt. Ltd.	Directors Shri Shishir Shirgaokar and Shri Sachin Shirgaokar are Directors.
iv.	Ugar Pipe Industries Pvt. Ltd.	MD- Shri Chandan Shirgaokar and Director Shri Shishir Shirgaokar are Directors.
V.	D.M. Shirgaokar Enterprises Pvt. Ltd.	Directors Shri Shishir Shirgaokar, Shri Sachin Shirgaokar and Shri Sohan Shirgaokar are Directors
vi.	Shishir Shirgaokar Enterprises Pvt. Ltd.	Director Shri Shishir Shirgaokar, Mother and Wife of MD- Shri Niraj Shirgaokar, are directors
vii.	Suresh Shirgaokar Enterprises Pvt. Ltd.	MD- Shri Chandan Shirgaokar and Director Shri Shishir Shirgaokar are Directors.
viii.	Synergy Green Industries Pvt. Ltd.	MDs and Directors Shri Shishir Shirgaokar, Shri Sachin Shirgaokar and Shri Sohan Shirgaokar are Directors
ix.	Sanjeev Shirgaokar Enterprises LLP	MD Shri Chandan Shirgaokar, his Mother Smt. Radhika Shirgaokar and Directors Shri Sachin Shirgaokar and Shri Sohan Shirgaokar are Partners

NOTE D: Other Information (contd...)

14. Disclosure of Related Parties and Related Party Transactions

Sr. No.	Nature of Transaction		Associate Key Management Companies Personnel		Relatives of KMP		Related parties referred to in 3 above		Total		
		2016-17 Rs. Lakh	2015-16 Rs. Lakh	2016-17 Rs. Lakh	2015-16 Rs. Lakh	2016-17 Rs. Lakh	2015-16 Rs. Lakh	2016-17 Rs. Lakh	2015-16 Rs. Lakh	2016-17 Rs. Lakh	2015-16 Rs. Lakh
1	Remuneration Paid / Commission	_		279.72	171.37	4.30	-		_	284.02	171.37
2	Sitting Fees			_	_	2.20	1.60			2.20	1.60
3	Purchase of Sugarcane	_	_	_	_	0.42	14.18	_	_	0.42	14.18
4	Purchase of Plant and Machinery	_	_	_	_	_	_	480.18	73.25	480.18	73.25
5	Purchase of Other Items	_	_	_	_	_	_	_	106.43	_	106.43
6	Sales - Others / Consultancy	_	_	_	_	_	_	16.77	39.74	16.77	39.74
7	Exempt Deposits from Directors	_		_	28.02	28.02	57.48	_	_	28.02	85.50
8	Deposits Refunded			_	28.02	28.02	18.77	_	_	28.02	46.79
9	Interest Paid		_	_	2.95	2.88	3.87	_	_	2.88	6.82
10	Dividend Received	0.22	_	_	_		_	_	_	0.22	_
11	Dividend Paid		_	1.79	_	8.50	_	90.76		101.05	
12	Consultancy / Repairs / Others	_	_	_	_	_	_	173.43	_	173.43	_
13	Warehousing Charges/ Rent Paid	3.73	_	_	_	44.16	44.16	_	_	47.89	44.16
14	Advance Given		_	14.35	_	4.30	_	_	_	18.65	_
15	Advance Returned/ Repaid	_	_	13.55	_	4.30	_	_	_	17.85	_
16	Outstanding Balances as on 31-03-2017										
	Payables	2.93	_	108.73	64.12	32.32	_	7.82	_	151.80	64.12
	Receivables	_	_	2.52	_	_	_	_	5.79	2.52	5.79

NOTE D: Other Information (contd...)

The amount due to Micro and Small Enterprises as defined in "The Micro, Small and Medium Enterprises Development Act, 2006" has been determined to the extent such parties have been identified on the basis of information available with the Company. The disclosures relating to Micro and Small enterprises as at 31-03-2017:

		Description	on		31/03/2017 Rs. Lakh	31/03/2016 Rs. Lakh
	i.	Principal amount remaining unpaid	to such suppliers as	at the year end	12.17	10.81
	ii.	Interest due thereon remaining unp	paid to the suppliers a	as at the year end	0.17	_
	iii. Amount of interest due and payable for the period of delay in making payment (which have been paid, but beyond the appointed day, during the year), but without adding the interest specified under the Act				_	-
	iv.	Amount of interest accrued during	the year and remaini	ng unpaid at the ye	ear end –	_
16	Dis	closure required as per clause 32 of	the Listing Agreemer	t:		
	Nar	me of the Company	Loans	& Advances	Inv	estments
			Amount	Maximum	(in Equity	(in Preference
			Outstanding	Balance	Shares)	Shares)
			as at	Outstanding	Amoun	t Outstanding
			31/03/2017	during the year		31/03/2017
			Rs. Lakh	Rs. Lakh	Rs. Lakh	Rs. Lakh
	Ass	ociates				
	i.	Ugar Theatres Pvt. Ltd.	2.93	4.00	3.91	_

Note: There are no loans and advances in the nature of loans to firms / companies in which Directors of the Company are interested.

Note D: Other Information (Contd...)

17 Details of Specified Bank Notes (SBNs) held and transacted during the period from 08-11-2016 to 30-12-2016 are as furnished in the table below:

Particulars	SBNs	Other Denomination Notes	Total
	Rs. Lakh	Rs. Lakh	Rs. Lakh
. Closing Cash in hand as on 08-11-2016	5.38	17.91	23.29
o. Transactions from 09-11-2016 to 30-12-2016	_	_	_
Receipts			
Receipts from permitted transactions	83.79	42.88	126.67
Receipts from non-permitted transacti	ons 0.57	<u>-</u> _	0.57
	84.36	42.88	127.24
c. Payments			
Payments for permitted transactions	_	30.17	30.17
Payments for non-permitted transaction	ons 2.00	5.48	7.48
Deposited in Bank Accounts	87.74	6.63	94.37
	89.74	42.28	132.02
I. Closing Balance as on 30-12-2016 (a + b - c)		18.51	18.51

- 18 Commission to Non-Executive Directors under Note No. B-27(1)(o) is subject to approval of at the General Meeting.
- 19 Figures of the previous year have been regrouped / rearranged / recast where necessary.
- 20 Figures in the brackets pertain to previous year.

Signatures to Notes A to D

As per our report of even date For M/s P. G. Bhagwat Chartered Accountants Firm Regn. No. 101118W

Nikhil M. Shevade

Place: Ugar Khurd Membership No. 217379

Date: 29-05-2017

Niraj S. Shirgaokar MD (DIN-00254525)

> R. V. Desurkar GM Finance (ACA-23771)

Chandan S. Shirgaokar MD (DIN-00208200)

> B. G. Kulkarni GM-Corp. Aff. & Co. Sec. (FCS-2805)

CIN: L15421PN1939PLC006738

Name of the company: The Ugar Sugar Works Limited Registered office: Mahaveer Nagar (Wakhar Bhag), Sangli – 416 416.

ATTENDANCE SLIP FOR 77th ANNUAL GENERAL MEETING

To be Held on Monday, the 25th September, 2017 at 11.00 a.m. at Deccan Manufacturers Association, Madhav Nagar Road, Sangli 416 416.

Ledger Folio No: Full Name of the Shareholder/Proxy:____ (in block letters) I, certify that, I am a registered Shareholder/ Proxy for the registered Shareholder of the Company. I, hereby record my presence at the 77th Annual General Meeting of the Company to be held on Monday, the 25th September, 2017 at 11.00 a.m. at Deccan Manufactures Association, Madhav Nagar Road, Sangli 416 416 and at any adjournment thereof. Shareholder/ Proxy's Signature:_____ ------ **3** Cut here Form No. MGT-11 Proxy form [Pursuant to section 105(6) of the Companies Act, 2013 and rule 19(3) of the Companies (Management and Administration) Rules, 2014] CIN: L15421PN1939PLC006738 Name of the company: The Ugar Sugar Works Limited Registered office: Mahaveer Nagar (Wakhar Bhag), Sangli – 416 416. Name of the member (s): Registered address: E-mail Id: Folio No/ Client Id: DP ID: I/We, being the member (s) of shares of the above named company, hereby appoint 1. Name :..... Address: E.mail ID:Signature:or failing him 2. Name :..... Address: E.mail ID: Signature: or failing him

	e:		
E.ma as m of the Asso	ress:	al general me can Manufact	eting urers
Item No. of Notice	Summary of Business to be transacted at an Annual General Me	eting	
	Ordinary Business		
1.	To receive, consider and adopt Financial Statements of the Company for the year en 2017, and the reports of the Board of Directors and Auditors thereon	ided 31 st Marc	ch,
2.	To declare Dividend.		
3.	To appoint a Director in place of Mr. Sohan. S. Shirgaokar (DIN NO- 00217631) who reand being eligible, offers himself for re-appointment.	etires by rotati	on
4.	To appoint a Director in place of Mrs. Shilpa. N. Kumar (DIN NO- 02404667) who re and being eligible, offers herself for re-appointment	etires by rotati	on
5.	To appoint Auditors M/s. Kirtane & Pandit, Chartered Accountants in the place of retir P.G. Bhagwat, Chartered Accountants.	ing Auditors M	l/s.
	Special Business		
6.	To consider and ratify the remuneration payable to Cost Auditor		
7.	To consider 1% Commission payable to non-Executive Directors.		
8.	To consider accepting Fixed Deposit from Members & Public pursuant to sect Companies Act, 2013	ion 73 & 76	of
Ü	his20		
	re of shareholder re of Proxy holder(s)	Affix Revenue Stamp	

Note: This form of proxy in order to be effective should be duly completed and deposited at the Registered Office of the Company, not less than 48 hours before the commencement of the Meeting.

The Progress of Your Company for last 25 Years

	Year Ending	Total Income	Reserves and Surplus	Fixed Assets	Rate of Dividend	Cane Crushed	Sugar Produced
		Rs. Lakh	Rs. Lakh	Rs. Lakh	%	MT	Qtls
	31st March						
1	1993	10,232.46	402.13	835.98	20%	876,537	1,087,222
2	1994	11,978.27	427.93	797.40	20%	761,186	956,730
	30th September						
3	1995	19,870.41	631.03	1,578.93	30%	1,178,846	1,446,350
4	1996	18,768.07	1,079.24	1,579.08	22.5%	1,393,790	1,537,975
5	1997	16,651.47	1,308.91	2,477.41	22.5%	947,340	1,105,039
6	1998	20,254.77	1,476.68	5,351.66	22.5%	1,130,355	1,310,645
7	1999	22,895.62	1,931.81	6,064.17	25%	1,399,603	1,551,260
8	2000	26,681.52	2,714.81	6,519.12	30%	1,425,023	1,716,100
9	2001	25,464.73	4,113.77	5,818.56	35%	1,189,443	1,482,057
10	2002	23,511.06	3,609.39	8,666.63	10%	1,222,416	1,432,455
11	2003	24,575.99	3,489.30	7,968.82	Nil	1,467,798	1,724,490
12	2004	20,287.75	4,201.60	8,043.91	30%	837,383	876,430
13	2005	29,822.75	4,815.51	7,402.30	20%	1,046,480	1,163,180
14	2006	48,197.14	5,402.95	10,664.00	20%	1,876,166	2,187,595
	31st March						
15	2007	30,569.86	5,579.49	16,762.13	Nil	1,668,394	1,940,351
16	2008	38,257.74	6,513.81	21,241.75	20%	1,949,390	2,211,445
17	2009	41,556.72	9,246.67	21,581.40	25%	1,319,427	1,468,445
18	2010	56,651.44	7,243.02	19,615.01	Nil	1,575,618	1,786,430
19	2011	63,331.97	7,644.60	17,524.51	Nil	1,716,325	1,940,680
20	2012	66,306.29	9,026.96	15,721.77	25%	1,943,592	2,251,160
21	2013	72,331.18	10,508.73	17,603.82	20%	1,503,593	1,583,700
22	2014	65,221.14	7,532.86	15,990.48	Nil	1,724,930	1,956,070
23	2015	65,553.46	7,170.38	17,146.16	Nil	2,007,570	2,309,560
24	2016	84,612.92	7,960.15	16,066.94	25%	20,66,671	23,23,030
25	2017	59,381.80	10,302.83	16,751.73	20%	992,467	1,051,815

Notes:

- 1. Bonus shares of the value of Rs. 7.47 lakh, Rs. 10.65 lakh, Rs. 16.82 lakh, Rs. 50.00 lakh, Rs. 75.00 lakh and Rs. 337.50 lakh were issued as fully paid bonus shares, respectively in the years 1950-51, 1966-67, 1973-74, 1994-95, 1997-98 and 2004-05, by capitalization of reserves.
- 2. The Accounting year those ended on 30-09-1995 comprised of 18 months and those ended on 31-03-2007 comprised of 6 months only.
- 3. Dividend for the year ended 30-09-1995 includes interim dividend.
- 4. Total Income includes value of sales, income from bye-products and other income, and adjustments in the value of opening and closing stocks of finished goods.
- 5. Figures relating to FY ended 2005-06, 2006-07 includes figures of Tasgaon and Phaltan and 2008-09, 2009-10, 2010-11, 2011-12, 2012-13, 2013-14, 2014-15, 2015-16 and 2016-17 includes figures of Jewargi unit.